2020 Campus Climate Survey Report

Academic and Student Affairs Office of Institutional Effectiveness 303 University Drive UOG Station, Mangilao, GU 96923 671-735-2585 www.uog.edu/oie



TABLE OF CONTENTS

- I. Overview
 - a. Purpose
 - b. Methodology
 - c. Findings
- II. Results
 - a. Demographics
 - b. Sexual Harassment
 - c. Stalking
 - d. Perception of UOG Campus Climate
 - e. Bystander Behavior
- III. Appendices
 - a. Questionnaire
 - b. Full Report of Results (Student Responses)
 - c. Full Report of Results (Employee Responses)

2020 CAMPUS CLIMATE SURVEY

PURPOSE

In fulfilling our mission, each student and each employee must feel safe and secure in the conduct of their studies and the fulfillment of their duties. The University is committed to providing a supportive, secure, and safe learning environment and employee workplace. To achieve this commitment, UOG has administered a comprehensive climate survey on sexual harassment and gender-based violence for students, staff, faculty, and administrators.

SURVEY METHODOLOGY

In the past, UOG has conducted several Campus Climate surveys which focused particularly on perceptions of campus life and safety including the University's commitment to combating sexual misconduct. For 2020, UOG has decided to focus solely on sexual harassment and gender-based violence.

The Association of American Universities 2015 Campus Climate on Sexual Assault and Sexual Misconduct served as the basis for the development of the UOG 2020 Campus Climate Survey. With the help of the UOG Human Resources Office, UOG Enrollment Management & Student Success Office, UOG Integrated Marketing & Communications Office, and the UOG Title IX Office, the AAU instrument was modified to fit the needs of UOG.

The UOG Campus Climate Survey was designed using QuestionPro survey software. The survey was sent directly to active students with the help of the UOG Admissions & Records Office. To reach faculty, administrators, and the remainder of the UOG population, UOG's Integrated Marketing & Communications Office sent emails and posted links on the UOG website as well as on UOG social media platforms.

The survey opened on December 2, 2020 and remained open until January 2, 2021.

The survey had an average completion time of 16 minutes. A total of 628 individuals started the survey with 460 completing the survey. The response rate of the survey was 11% (completed surveys only).

FINDINGS

SEXUAL HARASSMENT

Overall, **56%** of respondents felt that sexual harassment/assault is problematic at UOG. **12%** indicated that a member of the UOG community made sexual remarks or told jokes or stories that were insulting or offensive. **16%** indicated that a member of the UOG community has made inappropriate or offensive comments about their or someone else's body, appearance, or sexual activities. **8%** indicated that a member of the UOG community has said crude or gross sexual things to them or tried to get them to talk about sexual matters when they didn't want to. **37%** of those that experienced incidents indicated that the event(s) affected their work or school experience. **87%** did not contact UOG regarding their experience(s).

STALKING

6% of respondents have had someone repeatedly (more than once) made unwanted phone calls, spread rumors about them, or sent emails, voice, text, or instant messages. **4%** of respondents have had someone repeatedly (more than once) showed up somewhere or waited for them when they did not want that person to be there in a way that made them afraid for their personal safety or caused them emotional distress. **4%** of respondents have had someone repeatedly (more than once) spy on, watch, or follow them, either in person or using devices or software in a way that made them afraid for their personal safety or caused them emotional distress. **84%** did not contact UOG regarding their experience(s).

PERCEPTION OF UOG CAMPUS CLIMATE

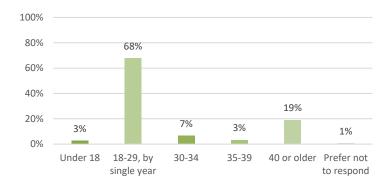
21% of respondents felt extremely knowledgeable about sexual harassment. **49%** have received training or attended an information session about sexual assault or sexual harassment. **49%** found the training very or extremely helpful. **46%** felt that if reported, it would be very or extremely likely that UOG would conduct a fair investigation.

BYSTANDER BEHAVIOR

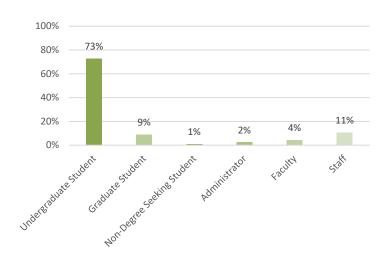
9% of respondents suspected that a friend had been sexually assaulted. **31%** did nothing following the situation(s). **9%** of respondents have seen or heard someone acting in a sexually violent or harassing way towards someone else. **51%** did nothing following the situation(s).

DEMOGRAPHICS

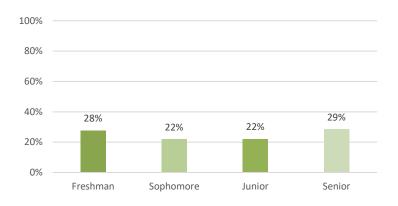
AGE



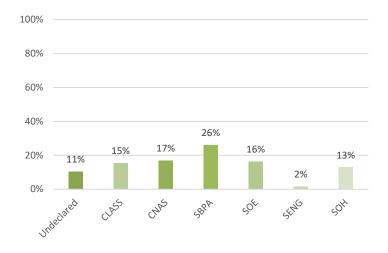
UOG AFFILIATION



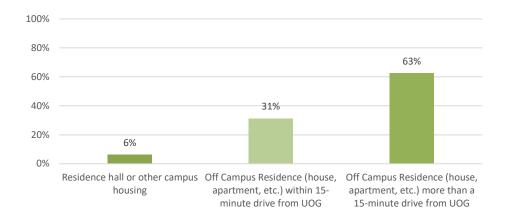
STUDENT ACADEMIC LEVEL (Student Responses Only)



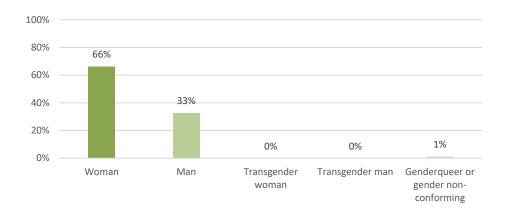
STUDENT COLLEGE (Student Responses Only)



STUDENT LIVING SITUATION (Student Responses Only)

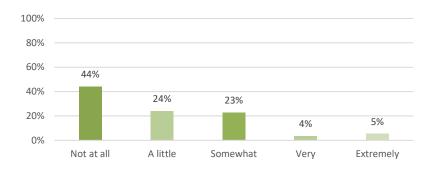


GENDER IDENTITY



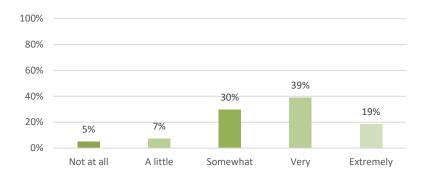
SEXUAL HARASSMENT

IN YOUR OPINION HOW PROBLEMATIC IS SEXUAL ASSAULT OR SEXUAL HARASSMENT AT UOG?



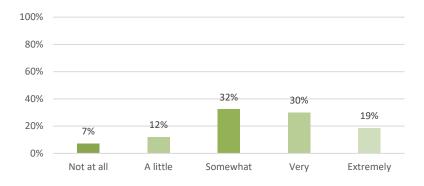
| Mean | 2.02 |
|---------------------------|-----------------|
| Confidence Interval @ 95% | [1.914 - 2.126] |
| Standard Deviation | 1.140 |
| Standard Error | 0.054 |

HOW KNOWLEDGEABLE ARE YOU ABOUT HOW SEXUAL ASSAULT AND SEXUAL HARASSMENT ARE DEFINED AT UOG?



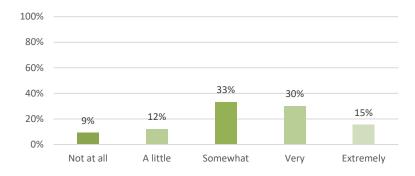
| Mean | 3.58 |
|---------------------------|-----------------|
| Confidence Interval @ 95% | [3.489 - 3.681] |
| Standard Deviation | 1.035 |
| Standard Error | 0.049 |

HOW KNOWLEDGEABLE ARE YOU ABOUT WHERE TO GET HELP AT UOG IF YOU OR SOMEONE ELSE EXPERIENCED SEXUAL ASSAULT OR SEXUAL HARASSMENT?



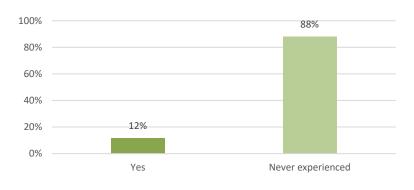
| Mean | 3.41 |
|---------------------------|-----------------|
| Confidence Interval @ 95% | [3.301 - 3.511] |
| Standard Deviation | 1.133 |
| Standard Error | 0.054 |

HOW KNOWLEDGEABLE ARE YOU ABOUT WHERE TO MAKE A REPORT OF SEXUAL ASSAULT OR SEXUAL HARASSMENT AT UOG?



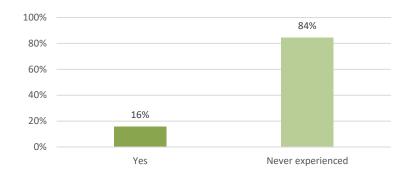
| Mean | 3.31 |
|---------------------------|-----------------|
| Confidence Interval @ 95% | [3.200 - 3.412] |
| Standard Deviation | 1.146 |
| Standard Error | 0.054 |

AT ANY TIME WHILE ENROLLED/WORKING AT UOG, HAS A STUDENT, OR SOMEONE EMPLOYED BY OR OTHERWISE ASSOCIATED WITH UOG MADE SEXUAL REMARKS OR TOLD JOKES OR STORIES TO YOU THAT WERE INSULTING OR OFFENSIVE?



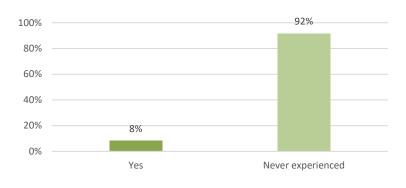
| Mean | 1.88 |
|---------------------------|-----------------|
| Confidence Interval @ 95% | [1.851 - 1.911] |
| Standard Deviation | 0.324 |
| Standard Error | 0.015 |

AT ANY TIME WHILE ENROLLED/WORKING AT UOG, HAS A STUDENT, OR SOMEONE EMPLOYED BY OR OTHERWISE ASSOCIATED WITH UOG MADE INAPPROPRIATE OR OFFENSIVE COMMENTS ABOUT YOUR OR SOMEONE ELSE'S BODY, APPEARANCE OR SEXUAL ACTIVITIES?



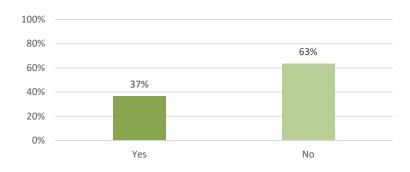
| Mean | 1.84 |
|---------------------------|-----------------|
| Confidence Interval @ 95% | [1.809 - 1.877] |
| Standard Deviation | 0.364 |
| Standard Error | 0.017 |

AT ANY TIME WHILE ENROLLED/WORKING AT UOG, HAS A STUDENT, OR SOMEONE EMPLOYED BY OR OTHERWISE ASSOCIATED WITH UOG SAID CRUDE OR GROSS SEXUAL THINGS TO YOU OR TRIED TO GET YOU TO TALK ABOUT SEXUAL MATTERS WHEN YOU DIDN'T WANT TO?



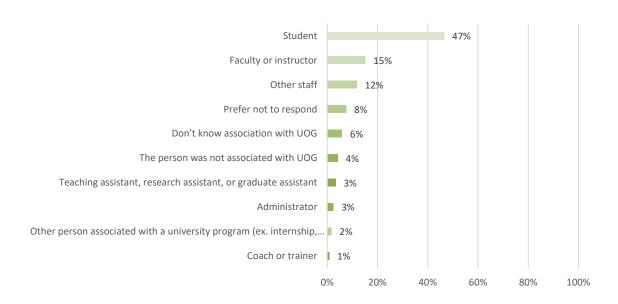
| Mean | 1.92 |
|---------------------------|-----------------|
| Confidence Interval @ 95% | [1.892 - 1.943] |
| Standard Deviation | 0.276 |
| Standard Error | 0.013 |

DID ANY OF THE INCIDENTS AFFECT YOU IN ANY OF THE FOLLOWING WAYS: INTERFERED WITH YOUR ACADEMIC OR PROFESSIONAL PERFORMANCE, INTERFERED WITH YOUR PARTICIPATION IN AN ACADEMIC PROGRAM, INTERFERED WITH YOUR INTERACTION WITH PROFESSORS, OTHER STUDENTS OR OTHERS FOR ACADEMIC PURPOSES, INTERFERED WITH YOUR ATTENDANCE ON CAMPUS, OR CREATED AN INTIMIDATING, HOSTILE OR OFFENSIVE SOCIAL, ACADEMIC OR WORK ENVIRONMENT?



| Mean | 1.63 |
|---------------------------|-----------------|
| Confidence Interval @ 95% | [1.536 - 1.733] |
| Standard Deviation | 0.484 |
| Standard Error | 0.050 |

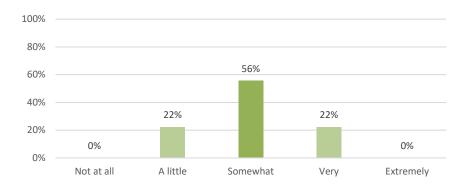
HOW (WAS THE PERSON/WERE THE PERSONS) WHO BEHAVED (THIS WAY/THESE WAYS) ASSOCIATED WITH UOG? (MARK ALL THAT APPLY)



AT ANY TIME WHILE ENROLLED/WORKING AT UOG, HAVE YOU CONTACTED ANY OF THE FOLLOWING ABOUT ANY OF THE EXPERIENCES? (MARK ALL THAT APPLY)

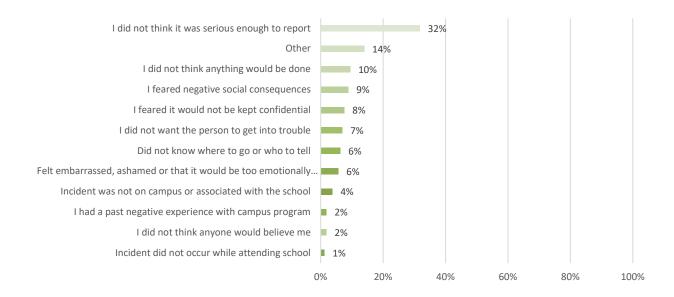


THINKING ABOUT THE MOST RECENT TIME YOU CONTACTED THEM, HOW USEFUL WAS THE RESOURCE YOU CONTACTED IN HELPING YOU DEAL WITH (THIS EXPERIENCE/THESE EXPERIENCES)?

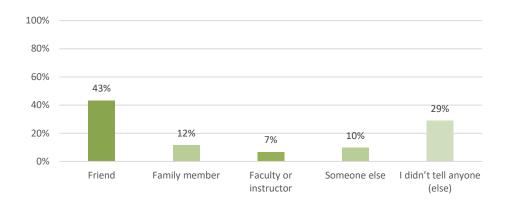


| Mean | 3.00 |
|---------------------------|-----------------|
| Confidence Interval @ 95% | [2.538 - 3.462] |
| Standard Deviation | 0.707 |
| Standard Error | 0.236 |

WERE ANY OF THE FOLLOWING REASONS WHY YOU DID NOT CONTACT ANYONE AT UOG? (MARK ALL THAT APPLY)

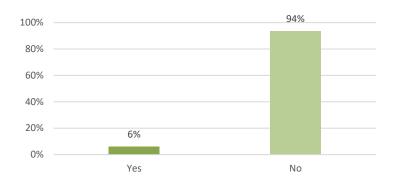


DID YOU TELL ANY OF THE FOLLOWING PERSONS ABOUT THIS? (MARK ALL THAT APPLY)



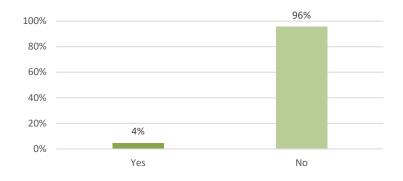
STALKING

AT ANY TIME WHILE ENROLLED/WORKING AT UOG, HAS ANYONE REPEATEDLY (MORE THAN ONCE) MADE UNWANTED PHONE CALLS, SPREAD RUMORS ABOUT YOU, OR SENT EMAILS, VOICE, TEXT, OR INSTANT MESSAGES?



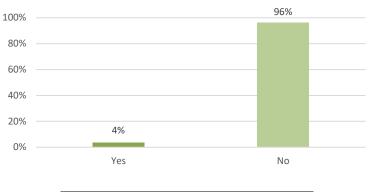
| Mean | 1.94 |
|---------------------------|-----------------|
| Confidence Interval @ 95% | [1.915 - 1.960] |
| Standard Deviation | 0.243 |
| Standard Error | 0.011 |

AT ANY TIME WHILE ENROLLED/WORKING AT UOG, HAS ANYONE REPEATEDLY (MORE THAN ONCE) SHOWED UP SOMEWHERE OR WAITED FOR YOU WHEN YOU DID NOT WANT THAT PERSON TO BE THERE IN A WAY THAT MADE YOU AFRAID FOR YOUR PERSONAL SAFETY OR CAUSED YOU EMOTIONAL DISTRESS?



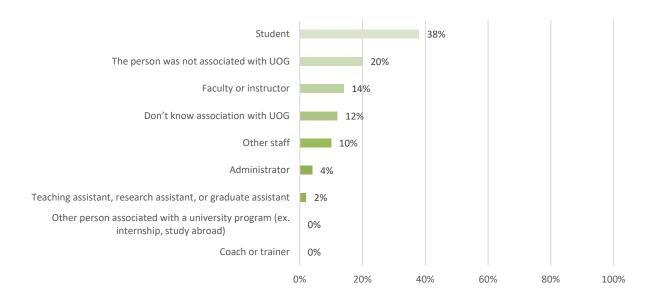
| Mean | 1.96 |
|---------------------------|-----------------|
| Confidence Interval @ 95% | [1.936 - 1.974] |
| Standard Deviation | 0.207 |
| Standard Error | 0.010 |

AT ANY TIME WHILE ENROLLED/WORKING AT UOG, HAS ANYONE REPEATEDLY (MORE THAN ONCE) SPIED ON, WATCHED OR FOLLOWED YOU, EITHER IN PERSON OR USING DEVICES OR SOFTWARE IN A WAY THAT MADE YOU AFRAID FOR YOUR PERSONAL SAFETY OR CAUSED YOU EMOTIONAL DISTRESS?

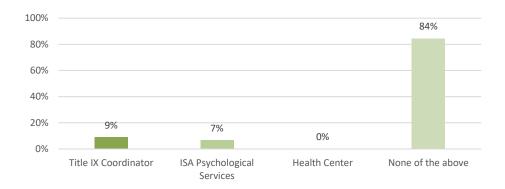


| Mean | 1.96 |
|---------------------------|-----------------|
| Confidence Interval @ 95% | [1.944 - 1.980] |
| Standard Deviation | 0.192 |
| Standard Error | 0.009 |

HOW (IS THE PERSON/ARE THE PERSONS) WHO DID THESE THINGS TO YOU ASSOCIATED WITH UOG? (MARK ALL THAT APPLY)

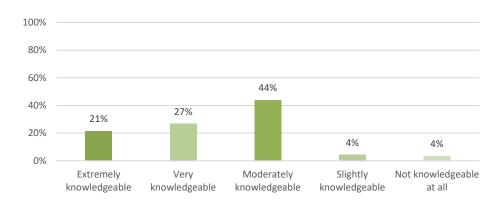


AT ANY TIME WHILE ENROLLED/WORKING AT UOG, HAVE YOU CONTACTED ANY OF THE FOLLOWING ABOUT ANY OF THE EXPERIENCES? (MARK ALL THAT APPLY)



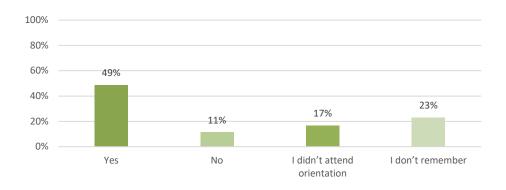
PERCEPTIONS OF UOG CAMPUS CLIMATE

IN GENERAL, HOW KNOWLEDGEABLE ARE YOU ABOUT SEXUAL HARASSMENT?



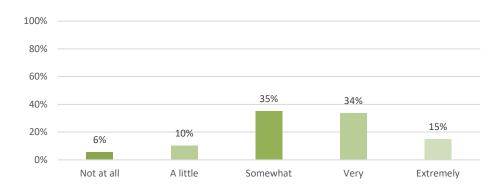
| Mean | 2.42 |
|---------------------------|-----------------|
| Confidence Interval @ 95% | [2.288 - 2.545] |
| Standard Deviation | 0.988 |
| Standard Error | 0.065 |

THINK BACK TO THE ORIENTATION WHEN YOU FIRST CAME TO UOG. DID THAT ORIENTATION INCLUDE A TRAINING OR INFORMATION SESSION ABOUT SEXUAL ASSAULT OR SEXUAL HARASSMENT?



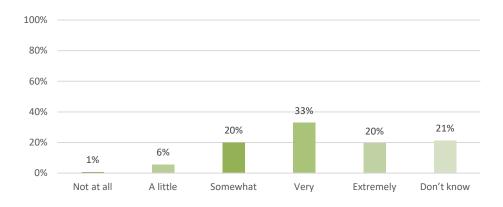
| Mean | 2.14 |
|---------------------------|-----------------|
| Confidence Interval @ 95% | [2.028 - 2.259] |
| Standard Deviation | 1.250 |
| Standard Error | 0.059 |

OVERALL, HOW USEFUL WAS THE TRAINING IN KNOWING WHERE TO GO FOR HELP IF YOU OR SOMEONE ELSE EXPERIENCES SEXUAL HARASSMENT OR GENDER BASED VIOLENCE?



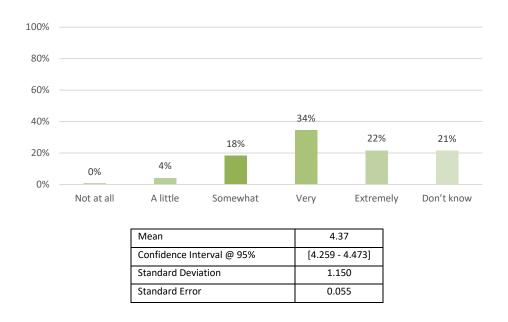
| Mean | 3.43 |
|---------------------------|-----------------|
| Confidence Interval @ 95% | [3.328 - 3.525] |
| Standard Deviation | 1.043 |
| Standard Error | 0.050 |

IF YOU WERE TO TELL AN OFFICIAL AT UOG ABOUT A SEXUAL ASSAULT OR SEXUAL HARASSMENT, HOW LIKELY IS IT THAT CAMPUS OFFICIALS WOULD BELIEVE YOU?

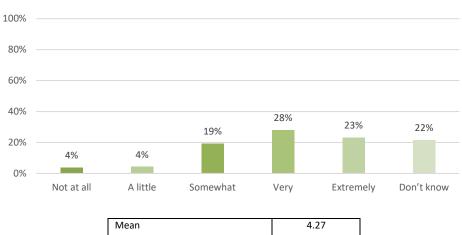


| Mean | 4.29 |
|---------------------------|-----------------|
| Confidence Interval @ 95% | [4.177 - 4.401] |
| Standard Deviation | 1.205 |
| Standard Error | 0.057 |

IF YOU WERE TO REPORT A SEXUAL ASSAULT OR SEXUAL HARASSMENT TO AN OFFICIAL AT UOG, HOW LIKELY IS IT THAT CAMPUS OFFICIALS WOULD TREAT YOU SENSITIVELY AND RESPECTFULLY?

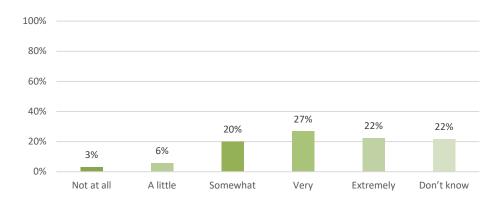


IF YOU WERE TO REPORT A SEXUAL ASSAULT OR SEXUAL HARASSMENT TO AN OFFICIAL AT UOG, HOW LIKELY IS IT THAT CAMPUS OFFICIALS WOULD PROTECT YOUR PRIVACY?



| Mean | 4.27 |
|---------------------------|-----------------|
| Confidence Interval @ 95% | [4.147 - 4.391] |
| Standard Deviation | 1.315 |
| Standard Error | 0.062 |

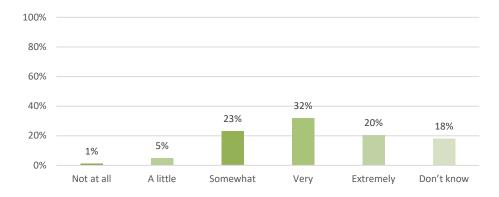
IF YOU WERE TO REPORT A SEXUAL ASSAULT OR SEXUAL HARASSMENT TO AN OFFICIAL AT UOG, HOW LIKELY IS IT THAT CAMPUS OFFICIALS WOULD PROTECT YOUR SAFETY?



| Mean | 4.25 |
|---------------------------|-----------------|
| Confidence Interval @ 95% | [4.126 - 4.372] |
| Standard Deviation | 1.323 |
| Standard Error | 0.063 |

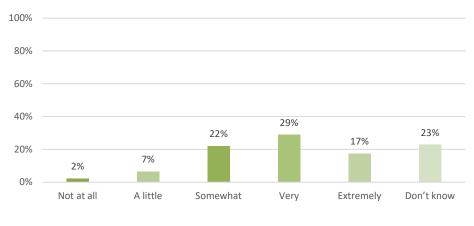
IF YOU WERE TO REPORT A SEXUAL ASSAULT OR SEXUAL HARASSMENT TO AN OFFICIAL AT UOG, HOW LIKELY IS IT THAT CAMPUS OFFICIALS WOULD BE COMPETENT TO ADVISE ON A RANGE OF OPTIONS THAT CAN BE TAKEN? EXAMPLE OF OPTIONS INCLUDE:

- CONFIDENTIAL RESOURCES
- o HELP SERVICES
- UNIVERSITY AND ADJUDICATION PROCEDURES
- DISCIPLINARY ACTIONS AGAINST OFFENDER(S)
- LEGAL SERVICES



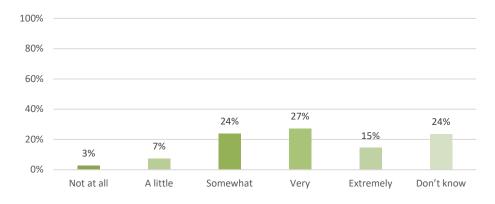
| Mean | 4.20 |
|---------------------------|-----------------|
| Confidence Interval @ 95% | [4.086 - 4.310] |
| Standard Deviation | 1.203 |
| Standard Error | 0.057 |

IF YOU WERE TO REPORT A SEXUAL ASSAULT OR SEXUAL HARASSMENT TO AN OFFICIAL AT UOG, HOW LIKELY IS IT THAT CAMPUS OFFICIALS WOULD CONDUCT A FAIR INVESTIGATION?



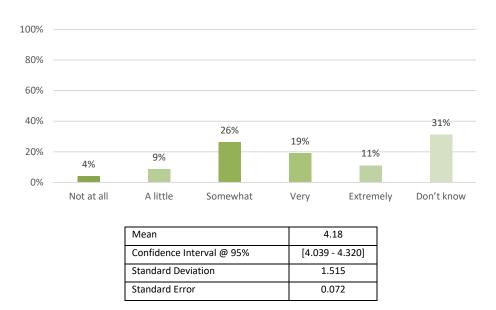
| Mean | 4.21 |
|---------------------------|-----------------|
| Confidence Interval @ 95% | [4.087 - 4.332] |
| Standard Deviation | 1.316 |
| Standard Error | 0.063 |

IF YOU WERE TO REPORT A SEXUAL ASSAULT OR SEXUAL HARASSMENT TO AN OFFICIAL AT UOG, HOW LIKELY IS IT THAT CAMPUS OFFICIALS WOULD TAKE ACTION AGAINST THE OFFENDER(S)?

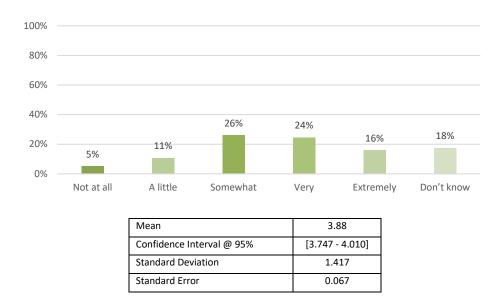


| Mean | 4.15 |
|---------------------------|-----------------|
| Confidence Interval @ 95% | [4.019 - 4.273] |
| Standard Deviation | 1.370 |
| Standard Error | 0.065 |

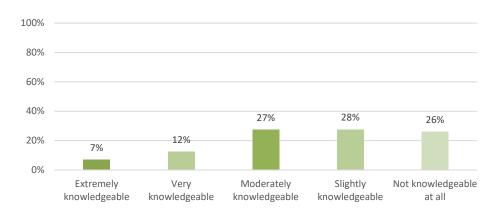
IF YOU WERE TO REPORT A SEXUAL ASSAULT OR SEXUAL HARASSMENT TO AN OFFICIAL AT UOG, HOW LIKELY IS IT THAT THE ALLEGED OFFENDER(S) AND/OR THEIR ASSOCIATES WOULD RETALIATE AGAINST YOU? RETALIATION INCLUDES BUT NOT LIMITED TO STUDENT AGAINST STUDENT OR FACULTY/TEACHING ASSISTANT AGAINST STUDENT.



RECENT STATE LAW REQUIRES THAT FACULTY MEMBERS REPORT SEXUAL ASSAULT OR SEXUAL HARASSMENT ALLEGATIONS TO A TITLE IX COORDINATOR. IF YOU WERE TO DISCLOSE SEXUAL ASSAULT OR SEXUAL HARASSMENT TO ANYONE, HOW LIKELY IS IT THAT YOU WILL CONSIDER REPORTING TO UOG FACULTY MEMBERS?

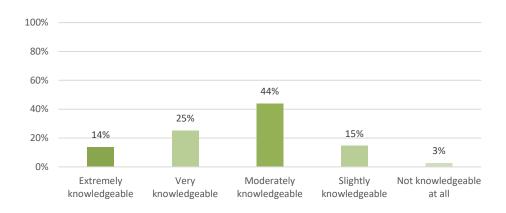


IN GENERAL, HOW KNOWLEDGEABLE ARE YOU ABOUT TITLE IX FEDERAL LAW AND THE PROTECTIONS IT OFFERS?



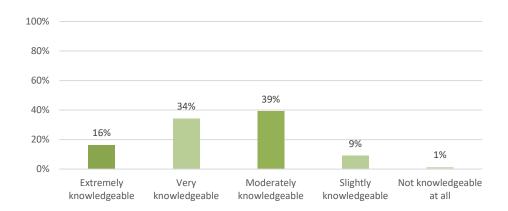
| Mean | 3.53 |
|---------------------------|-----------------|
| Confidence Interval @ 95% | [3.420 - 3.644] |
| Standard Deviation | 1.196 |
| Standard Error | 0.057 |

IN GENERAL, HOW KNOWLEDGEABLE ARE YOU ABOUT SEX DISCRIMINATION?



| Mean | 2.67 |
|---------------------------|-----------------|
| Confidence Interval @ 95% | [2.584 - 2.765] |
| Standard Deviation | 0.975 |
| Standard Error | 0.046 |

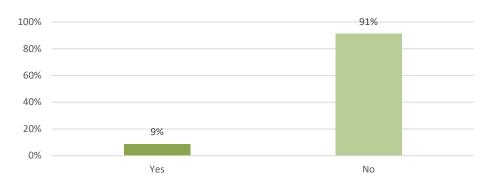
IN GENERAL, HOW KNOWLEDGEABLE ARE YOU ABOUT GENDER DISCRIMINATION?



| Mean | 2.45 |
|---------------------------|-----------------|
| Confidence Interval @ 95% | [2.365 - 2.535] |
| Standard Deviation | 0.914 |
| Standard Error | 0.043 |

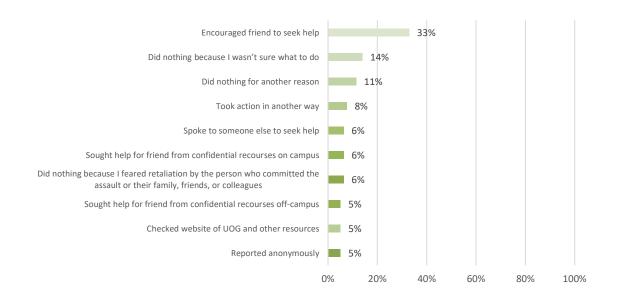
BYSTANDER BEHAVIOR

AT ANY TIME WHILE ENROLLED/WORKING AT UOG, HAVE YOU SUSPECTED THAT A FRIEND HAD BEEN SEXUALLY ASSAULTED?



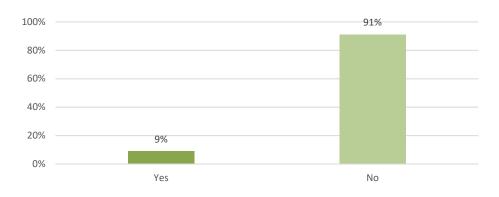
| Mean | 1.91 |
|---------------------------|-----------------|
| Confidence Interval @ 95% | [1.887 - 1.939] |
| Standard Deviation | 0.283 |
| Standard Error | 0.013 |

THINKING ABOUT THE LAST TIME THIS HAPPENED, WHAT DID YOU DO? (MARK ALL THAT APPLY)



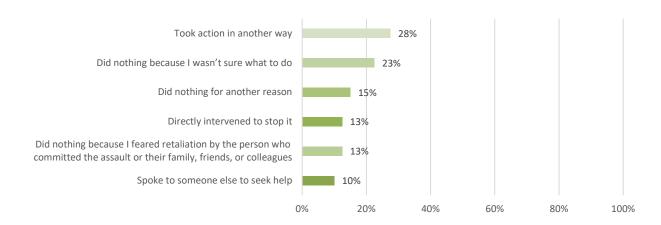
AT ANY TIME WHILE ENROLLED/WORKING AT UOG, HAVE YOU SEEN OR HEARD SOMEONE WAS ACTING IN A SEXUALLY VIOLENT OR HARASSING WAY TOWARDS SOMEONE ELSE? EXAMPLES INCLUDE:

- SHOWING OR DISPLAYING SEXUAL IMAGES TO SOMEONE OR A GROUP OF PEOPLE WITHOUT THEIR PRIOR CONSENT
- DISCUSSING SEXUAL EXPERIENCES OR FANTASIES WITHOUT REGARD FOR THE COMFORT OF OTHERS
- TOUCHING SOMEONE'S BREAST, CHEST, CROTCH, GENITALS, GROIN, OR BUTTOCKS WITHOUT PRIOR CONSENT
- GRABBING, GROPING, OR RUBBING SOMEONE IN A SEXUAL WAY, EVEN IF THE TOUCHING IS OVER THEIR CLOTHES



| Mean | 1.91 |
|---------------------------|-----------------|
| Confidence Interval @ 95% | [1.884 - 1.937] |
| Standard Deviation | 0.285 |
| Standard Error | 0.013 |

THINKING ABOUT THE LAST TIME THIS HAPPENED, WHAT DID YOU DO?



APPENDIX A

SURVEY QUESTIONNAIRE



| How | old are you? |
|------------|--|
| \bigcirc | Under 18 |
| \bigcirc | 18-29, by single year |
| \bigcirc | 30-34 |
| \bigcirc | 35-39 |
| \bigcirc | 40 or older |
| \bigcirc | Prefer not to respond |
| Whice | th of the following best describes your current affiliation with UOG? Undergraduate Student |
| | Graduate Student Non-Degree Seeking Student Administrator Faculty Staff |

| Wha | t is your class year in school? |
|------------|--|
| \bigcirc | Freshman |
| \bigcirc | Sophomore |
| \bigcirc | Junior |
| \bigcirc | Senior |
| | |
| Wha | t year are you in your program? Answer on the basis of the number of years enrolled in the |
| grad | uate academic program. |
| grad | 1st year |
| grad | |
| grad | 1st year |
| grad | 1st year 2nd year |
| grad | 1st year 2nd year 3rd year |
| grad | 1st year 2nd year 3rd year 4th year |

| In which college or school are you enrolled? If you are enrolled in more than one choose the school that you consider your primary affiliation (ex. most credits, college of main advisor). | |
|---|--|
| \bigcirc | Undeclared |
| \bigcirc | CLASS |
| \bigcirc | CNAS |
| \bigcirc | SBPA |
| \bigcirc | SOE |
| \bigcirc | SENG |
| \bigcirc | SOH |
| In w | hat year did you first enroll as a student at UOG? |
| \bigcirc | 2020 |
| \bigcirc | 2019 |
| \bigcirc | 2018 |
| \bigcirc | 2017 |
| \bigcirc | 2016 |
| \bigcirc | 2015 |
| \bigcirc | 2014 |
| \bigcirc | 2013 |
| \bigcirc | 2012 |
| \bigcirc | 2011 |
| \bigcirc | 2010 |
| \bigcirc | Prior to 2010 |

| Do yo | ou take any courses on-line? |
|------------|---|
| \bigcirc | Yes, all my courses are on-line |
| \bigcirc | Yes, some of my course are on-line |
| \bigcirc | None of my courses are on-line |
| | y time while enrolled at UOG, have you been a member of or participated in any of the wing? (Mark all that apply) |
| | Academic clubs |
| | Athletics / Student Athletic Programs |
| | Community Services |
| | Cultural Clubs |
| | Fraternities or Sororities |
| | Honor Societies |
| | Intramural Sports |
| | Reserve Officer Training Corps |
| | Social Clubs |
| | Student Government |
| | Other |
| | None |

| Whic | th of the following best describes your current living situation? |
|------------|--|
| \bigcirc | Residence hall or other campus housing |
| \bigcirc | Off Campus Residence (house, apartment, etc.) within 15-minute drive from UOG |
| \bigcirc | Off Campus Residence (house, apartment, etc.) more than a 15-minute drive from UOG |
| | |

| What | is your ethnic background? (Mark all that apply) |
|------|--|
| | African American or Black |
| | American Indian or Alaskan Native |
| | Asian Indian |
| | Caucasian |
| | Chinese |
| | Filipino |
| | Guamanian or Chamorro |
| | Hispanic |
| | Japanese |
| | Korean |
| | Laotian |
| | Micronesian - Chuukese |
| | Micronesian - Kosraen |
| | Micronesian - Palauan |
| | Micronesian - Ponapean |
| | Micronesian - Yapese |
| | Native Hawaiian or Part-Hawn |
| | Samoan |
| | Thai |
| | Tongan |
| | Vietnamese |
| | Other: Please Specify |



| | Decline to state |
|------------|---|
| Othe | r: Please Specify_comment |
| | |
| | |
| | |
| Are | you a US citizen or permanent resident? |
| \bigcirc | Yes |
| \bigcirc | No |
| | |
| Whi | ch country are you a citizen of? |
| | |
| | |
| Whi | ch best describes your gender identity? |
| \bigcirc | Woman |
| \bigcirc | Man |
| \bigcirc | Transgender woman |
| \bigcirc | Transgender man |
| \bigcirc | Genderqueer or gender non-conforming |
| \bigcirc | Questioning |
| \bigcirc | Not listed |
| \bigcirc | Decline to state |
| | |

| Do y | ou consider yourself to be: |
|------------|---|
| \bigcirc | Heterosexual or straight |
| \bigcirc | Gay or lesbian |
| \bigcirc | Bisexual |
| \bigcirc | Asexual |
| \bigcirc | Questioning |
| \bigcirc | Not listed |
| \bigcirc | Decline to state |
| | ny time while enrolled or while working at UOG, have you been in any partnered relationships? |
| \bigcirc | Casual relationship or hook-up |
| \bigcirc | Steady or serious relationship |
| \bigcirc | Marriage, civil union, domestic partnership or living together with a romantic partner |
| \bigcirc | None |
| Wha | t is your current marital status? |
| \bigcirc | Never married |
| \bigcirc | Not married but living with a partner |
| \bigcirc | Married |
| \bigcirc | Divorced or separated |
| \bigcirc | Other |
| | |



| Do y | ou have a disability registered with UOG's Disability Services or Office on Disabilities? |
|--|--|
| \bigcirc | Yes |
| \bigcirc | No |
| \bigcirc | Decline to state |
| nor phy thre nor atte son rela | exual assault" and "sexual harassment" refer to a range of behaviors that are inconsensual or unwanted. These behaviors could include remarks about ysical appearance or persistent sexual advances. They also could include eats of force to get someone to engage in sexual behavior such as inconsensual or unwanted touching, sexual penetration, oral sex, anal sex or empts to engage in these behaviors. These behaviors could be initiated by meone known or unknown, including someone you are in or have been in a actionship with. These next questions ask about your perceptions related to the risks of periencing sexual assault or sexual harassment. |
| In your opinion how problematic is sexual assault or sexual harassment at UOG? | |
| \bigcirc | Not at all |
| \bigcirc | A little |
| \bigcirc | Somewhat |
| \bigcirc | Very |
| _ | |
| \bigcirc | Extremely |

| How cam | likely do you think it is that you will experience sexual assault or sexual harassment while on pus? |
|---|--|
| \bigcirc | Not at all |
| \bigcirc | A little |
| \bigcirc | Somewhat |
| \bigcirc | Very |
| \bigcirc | Extremely |
| | likely do you think it is that you will experience sexual assault or sexual harassment during ampus university sponsored events? |
| \bigcirc | Not at all |
| \bigcirc | A little |
| \bigcirc | Somewhat |
| \bigcirc | Very |
| \bigcirc | Extremely |
| The next questions ask about the services and resources offered by the university for those affected by sexual assault and sexual harassment. | |
| | |

| How | knowledgeable are you about how sexual assault and sexual harassment are defined at UOG? |
|-------------|--|
| \bigcirc | Not at all |
| \bigcirc | A little |
| \bigcirc | Somewhat |
| \bigcirc | Very |
| \bigcirc | Extremely |
| | knowledgeable are you about where to get help at UOG if you or someone else experienced al assault or sexual harassment? |
| \bigcirc | Not at all |
| \bigcirc | A little |
| \bigcirc | Somewhat |
| \bigcirc | Very |
| \bigcirc | Extremely |
| How at U | knowledgeable are you about where to make a report of sexual assault or sexual harassment OG? |
| \bigcirc | Not at all |
| \bigcirc | A little |
| \bigcirc | Somewhat |
| \bigcirc | Very |
| \bigcirc | Extremely |
| | |

| How knowledgeable are you about what happens when someone reports an incident of sexual assault or sexual harassment at UOG? | |
|--|---|
| \bigcirc | Not at all |
| \bigcirc | A little |
| \bigcirc | Somewhat |
| \bigcirc | Very |
| \bigcirc | Extremely |
| | knowledgeable are you about your rights when you report an incident of sexual assault or al harassment at UOG? |
| \bigcirc | Not at all |
| \bigcirc | A little |
| \bigcirc | Somewhat |
| \bigcirc | Very |
| \bigcirc | Extremely |
| | se next questions ask about any sexual harassment you may have erienced. |
| asso | ny time while enrolled/working at UOG, has a student, or someone employed by or otherwise ciated with UOG made sexual remarks or told jokes or stories to you that were insulting or nsive? |
| \bigcirc | Yes |
| \bigcirc | Never experienced |

| At any time while enrolled/working at UOG, has a student, or someone employed by or otherwise associated with UOG made inappropriate or offensive comments about your or someone else's body, appearance or sexual activities? | |
|--|--|
| \bigcirc | Yes |
| \bigcirc | Never experienced |
| asso | ny time while enrolled/working at UOG, has a student, or someone employed by or otherwise ciated with UOG said crude or gross sexual things to you or tried to get you to talk about sexual ters when you didn't want to? |
| \bigcirc | Yes |
| \bigcirc | Never experienced |
| asso | ny time while enrolled/working at UOG, has a student, or someone employed by or otherwise ciated with UOG emailed, texted, tweeted, phoned, instant messaged, or posted on social ia offensive sexual remarks, jokes, stories, pictures or videos to you that you didn't want? Yes Never experienced |
| asso | ny time while enrolled/working at UOG, has a student, or someone employed by or otherwise ciated with UOG continued to ask you to go out, get dinner, have drinks, socialize in other ways, ave sex even though you said no? Yes Never experienced |

| Did a | any of the incidents affect you in any of the following ways: |
|-------------------------|--|
| Intei Intei Intei | rfered with your academic or professional performance, rfered with your participation in an academic program, rfered with your interaction with professors, other students or others for academic purposes, rfered with your attendance on campus, or ted an intimidating, hostile or offensive social, academic or work environment |
| \bigcirc | Yes |
| \bigcirc | No |
| How | many different people behaved this way towards you at any time while enrolled at UOG? |
| \bigcirc | 1 person |
| \bigcirc | 2 persons |
| | 3 or more persons |

| (was the person/were the persons) who behaved (this way/these ways) associated with UOG? k all that apply) |
|---|
| Student |
| Faculty or instructor |
| Teaching assistant, research assistant, or graduate assistant |
| Coach or trainer |
| Administrator |
| Other staff |
| Other person associated with a university program (ex. internship, study abroad) |
| The person was not associated with UOG |
| Don't know association with UOG |
| |
| Prefer not to respond |
| Prefer not to respond the time of (this event/these events), what (was the person's/ were these persons') relationship ou? (Mark all that apply) |
| e time of (this event/these events), what (was the person's/ were these persons') relationship |
| ne time of (this event/these events), what (was the person's/ were these persons') relationship ou? (Mark all that apply) |
| te time of (this event/these events), what (was the person's/ were these persons') relationship ou? (Mark all that apply) It was someone I was involved or intimate with at the time of the event |
| ne time of (this event/these events), what (was the person's/ were these persons') relationship ou? (Mark all that apply) It was someone I was involved or intimate with at the time of the event It was someone I was involved or intimate with prior to the time of the event |
| Teacher or advisor |
| the time of (this event/these events), what (was the person's/ were these persons') relationship ou? (Mark all that apply) It was someone I was involved or intimate with at the time of the event It was someone I was involved or intimate with prior to the time of the event Teacher or advisor Co-worker, boss or supervisor |
| the time of (this event/these events), what (was the person's/ were these persons') relationship ou? (Mark all that apply) It was someone I was involved or intimate with at the time of the event It was someone I was involved or intimate with prior to the time of the event Teacher or advisor Co-worker, boss or supervisor Friend, acquaintance, or classmate |
| the time of (this event/these events), what (was the person's/ were these persons') relationship ou? (Mark all that apply) It was someone I was involved or intimate with at the time of the event It was someone I was involved or intimate with prior to the time of the event Teacher or advisor Co-worker, boss or supervisor Friend, acquaintance, or classmate Stranger |



| Sinc way? | e the beginning of the Fanuchanan (Fall) 2019 term, how many times has someone behaved this? |
|--------------|---|
| \bigcirc | 0 times |
| \bigcirc | 1 time |
| \bigcirc | 2 times |
| \bigcirc | 3-5 times |
| \bigcirc | 6-9 times |
| \bigcirc | 10 or more times |
| | ny time while enrolled/working at UOG, have you contacted any of the following about any of experiences? (Mark all that apply) |
| | Title IX Coordinator |
| | ISA Psychological Services |
| | Health Center |
| | None of the above |
| | king about the most recent time you contacted them, how useful was the resource you acted in helping you deal with (this experience/these experiences)? |
| \bigcirc | Not at all |
| \bigcirc | A little |
| \bigcirc | Somewhat |
| \bigcirc | Very |
| \bigcirc | Extremely |
| | |

| Were any of the following reasons why you did not contact anyone at UOG? (Mark all that apply) | | |
|--|--|--|
| | Did not know where to go or who to tell | |
| | Felt embarrassed, ashamed or that it would be too emotionally difficult | |
| | I did not think anyone would believe me | |
| | I did not think it was serious enough to report | |
| | I did not want the person to get into trouble | |
| | I feared negative social consequences | |
| | I did not think anything would be done | |
| | I feared it would not be kept confidential | |
| | Incident was not on campus or associated with the school | |
| | Incident did not occur while attending school | |
| | I had a past negative experience with campus program | |
| | Other | |
| Did y | rou tell any of the following persons about this? (Mark all that apply) Friend Family member Faculty or instructor Someone else I didn't tell anyone (else) | |
| The next questions ask about instances where someone behaved in a way that made you <u>afraid for your personal safety or caused you emotional distress.</u> | | |



| At any time while enrolled/working at UOG, has anyone <u>repeatedly</u> (more than once) made unwanted phone calls, spread rumors about you, or sent emails, voice, text or instant messages, or posted messages, pictures or videos on social networking sites in a way that made you <u>afraid for your personal safety or caused you emotional distress?</u> | |
|---|---|
| \bigcirc | Yes |
| \bigcirc | No |
| som | ny time while enrolled/working at UOG, has anyone <u>repeatedly</u> (more than once) showed up ewhere or waited for you when you did not want that person to be there in a way that made <u>afraid for your personal safety or caused you emotional distress?</u> Yes No |
| wato | ny time while enrolled/working at UOG, has anyone repeatedly (more than once) spied on, thed or followed you, either in person or using devices or software in a way that made you devices or software in a way that made you devices or software in a way that made you devices? |
| \bigcirc | Yes |
| \bigcirc | No |
| How | many different people behaved this way to you any time you are enrolled/worked at UOG? |
| \bigcirc | 1 person |
| \bigcirc | 2 persons |
| \bigcirc | 3 or more persons |

| (is the person/are the persons) who did these things to you associated with UOG? (Mark all apply) |
|--|
| Student |
| Faculty or instructor |
| Teaching assistant, research assistant, or graduate assistant |
| Coach or trainer |
| Administrator |
| Other staff |
| Other person associated with a university program (ex. internship, study abroad) |
| The person was not associated with UOG |
| Don't know association with UOG |
| |
| ne time of these events, what (was the person's/were the persons') relationship to you? (Mark hat apply) It was someone I was involved or intimate with at the time of the event It was someone I was involved or intimate with prior to the time of the event Teacher or advisor Co-worker, boss or supervisor Friend, acquaintance, or classmate Stranger Other |
| hat apply) It was someone I was involved or intimate with at the time of the event It was someone I was involved or intimate with prior to the time of the event Teacher or advisor Co-worker, boss or supervisor Friend, acquaintance, or classmate |

| | Since the beginning of the Fanuchanan (Fall) 2019 term, how many times has someone behaved this way? | |
|------------|--|--|
| \bigcirc | 0 times | |
| \bigcirc | 1 time | |
| \bigcirc | 2 times | |
| \bigcirc | 3-5 times | |
| \bigcirc | 6-9 times | |
| \bigcirc | 10 or more times | |
| | ny time while enrolled/working at UOG, have you contacted any of the following about any of experiences? (Mark all that apply) | |
| | Title IX Coordinator | |
| | ISA Psychological Services | |
| | Health Center | |
| | None of the above | |
| | | |

Earlier in the survey you indicated that you have been in a partnered relationship at least part of the time while you are enrolled/working at UOG. The next section asks you questions about your relationship with your partner(s). Partnered relationships include:

- casual relationship or hook-up
- steady or serious relationship
- marriage, civil union, domestic partnership or living together with a romantic partner

At any time while enrolled/working at UOG, has a partner controlled or tried to control what you do? Examples include

- Kept you from going to classes or pursuing your educational goals
- Made decisions for you such as what you wear or eat or where you go
- Prevented you from taking or forced you to take birth control
- Forced you to get an abortion or controlled your body in other ways
- Controlled your finances spent your money or accessed your hank accounts credit cards

| • | etc. without your permission Controlled if, when or where you work |
|------------|--|
| \bigcirc | Yes |
| \bigcirc | No |
| | ny time while enrolled/working at UOG, has a partner threatened to physically harm you, eone or something you love or themselves? Examples include |
| • | Drove recklessly so that you feel at risk of injury or death |
| \bigcirc | Yes |
| _ | |



At any time while enrolled/working at UOG, has a partner used any kind of physical force against you? Examples include

- Choked, slapped, punched, pushed, bit, kicked or physically harmed you
- Hit you with something other than a fist (e.g., lamp, chair)
- Used a weapon against you, or otherwise physically hurt or injured you
- Prevented you from leaving a room or location

| \bigcirc | Yes | | | | | |
|------------|-----|--|--|--|--|--|
| \bigcirc | No | | | | | |

At any time while enrolled/working at UOG, has a partner isolated you from or tried to control your relationships or social activities? Examples include

- Controlled or accessed without your permission your means of communications such as phone calls, text messages, social media, email, or other means of communications with others
- Did not allow you to see, talk or visit friends, family or spiritual advisers
- Told you where you can or cannot go
- Prevented you from doing things you love

| \bigcirc | Yes | | | | |
|------------|-----|--|--|--|--|
| \bigcirc | No | | | | |

At any time while enrolled/working at UOG, has a partner controlled how others see you or how you see yourself in a manipulating, negative, or harmful way? Examples include

- Spread rumors or damaging or hurtful information about you whether orally, through telecommunications or on social media
- Threatened to expose sexual or other confidential information about you without your agreement
- Insulted or verbally abused you
- Shamed you in public
- Accused you of cheating
- Played mind games, accused you of being crazy or imagining things by manipulating the facts or the environment (such as gas lighting)

| \bigcirc | Yes |
|------------|--|
| \bigcirc | No |
| Were | e you physically injured as a result of any of the incidents? |
| \bigcirc | Yes |
| \bigcirc | No |
| Did | you ever seek medical attention as a result of any of the above incidents? |
| \bigcirc | Yes |
| \bigcirc | No |
| | |

| 0 times 1 time 2 times 3-5 times 6-9 times 10 or more times Think back to the orientation when you first came to UOG. Did that orientation include a training or information session about sexual assault or sexual harassment? Yes No I didn't attend orientation I don't remember Overall, how useful was the training in knowing where to go for help if you or someone else experiences sexual harassment or gender based violence? Not at all A little Somewhat | | e the beginning of the Fanuchanan (Fall) 2019 term, how many times have you had any of these eriences? |
|--|------------|--|
| 2 times 3-5 times 6-9 times 10 or more times Think back to the orientation when you first came to UOG. Did that orientation include a training or information session about sexual assault or sexual harassment? Yes No I didn't attend orientation I don't remember Overall, how useful was the training in knowing where to go for help if you or someone else experiences sexual harassment or gender based violence? Not at all A little | \bigcirc | 0 times |
| 3-5 times 6-9 times 10 or more times Think back to the orientation when you first came to UOG. Did that orientation include a training or information session about sexual assault or sexual harassment? Yes No I didn't attend orientation I don't remember Overall, how useful was the training in knowing where to go for help if you or someone else experiences sexual harassment or gender based violence? Not at all A little | \bigcirc | 1 time |
| 6-9 times 10 or more times Think back to the orientation when you first came to UOG. Did that orientation include a training or information session about sexual assault or sexual harassment? Yes No I didn't attend orientation I don't remember Overall, how useful was the training in knowing where to go for help if you or someone else experiences sexual harassment or gender based violence? Not at all A little | \bigcirc | 2 times |
| Think back to the orientation when you first came to UOG. Did that orientation include a training or information session about sexual assault or sexual harassment? Yes No I didn't attend orientation I don't remember Overall, how useful was the training in knowing where to go for help if you or someone else experiences sexual harassment or gender based violence? Not at all A little | \bigcirc | 3-5 times |
| Think back to the orientation when you first came to UOG. Did that orientation include a training or information session about sexual assault or sexual harassment? Yes No I didn't attend orientation I don't remember Overall, how useful was the training in knowing where to go for help if you or someone else experiences sexual harassment or gender based violence? Not at all A little | \bigcirc | 6-9 times |
| information session about sexual assault or sexual harassment? Yes No I didn't attend orientation I don't remember Overall, how useful was the training in knowing where to go for help if you or someone else experiences sexual harassment or gender based violence? Not at all A little | \bigcirc | 10 or more times |
| No I didn't attend orientation I don't remember Overall, how useful was the training in knowing where to go for help if you or someone else experiences sexual harassment or gender based violence? Not at all A little | | |
| ☐ I didn't attend orientation ☐ I don't remember Overall, how useful was the training in knowing where to go for help if you or someone else experiences sexual harassment or gender based violence? ☐ Not at all ☐ A little | \bigcirc | Yes |
| Overall, how useful was the training in knowing where to go for help if you or someone else experiences sexual harassment or gender based violence? Not at all A little | \bigcirc | No |
| Overall, how useful was the training in knowing where to go for help if you or someone else experiences sexual harassment or gender based violence? Not at all A little | \bigcirc | I didn't attend orientation |
| experiences sexual harassment or gender based violence? Not at all A little | \bigcirc | I don't remember |
| O A little | | |
| | \bigcirc | Not at all |
| Somewhat | \bigcirc | A little |
| | \bigcirc | Somewhat |
| O Very | \bigcirc | Very |
| Extremely | \bigcirc | Extremely |

The following are statements about what might happen if you were to report a sexual assault or sexual harassment to an official at UOG. Please use the scale provided to indicate how likely you think each scenario is. If you were to tell an official at UOG about a sexual assault or sexual harassment, how likely is it that campus officials would believe you? Not at all A little Somewhat Very Extremely Don't know If you were to report a sexual assault or sexual harassment to an official at UOG, how likely is it that campus officials would treat you sensitively and respectfully? Not at all A little Somewhat Very Extremely Don't know

| - | pus officials would protect your privacy? |
|---|---|
| \bigcirc | Not at all |
| \bigcirc | A little |
| \bigcirc | Somewhat |
| \bigcirc | Very |
| \bigcirc | Extremely |
| \bigcirc | Don't know |
| | u were to report a sexual assault or sexual harassment to an official at UOG, how likely is it that |
| | pus officials would protect your safety? |
| \bigcirc | pus officials would protect your safety? Not at all |
| OO | |
| OOO | Not at all |
| OOOO | Not at all A little |
| | Not at all A little Somewhat |
| | Not at all A little Somewhat Very |

| cam | u were to report a sexual assault or sexual harassment to an official at UOG, how likely is it that pus officials would be competent to advise on a range of options that can be taken? Example otions include: |
|------------|---|
| • | Confidential resources |
| • | Help Services |
| • | University and adjudication procedures |
| • | Disciplinary actions against offender(s) |
| • | Legal services |
| \bigcirc | Not at all |
| \bigcirc | A little |
| \bigcirc | Somewhat |
| \bigcirc | Very |
| \bigcirc | Extremely |
| | Don't know |
| | |

| - | pus officials would <u>conduct a fair investigation</u> ? |
|------------|--|
| \bigcirc | Not at all |
| \bigcirc | A little |
| \bigcirc | Somewhat |
| \bigcirc | Very |
| \bigcirc | Extremely |
| \bigcirc | Don't know |
| Ifvo | |
| | u were to report a sexual assault or sexual harassment to an official at UOG, how likely is it that pus officials would <u>take action against the offender(s)</u> ? |
| | |
| | pus officials would <u>take action against the offender(s)</u> ? |
| | pus officials would <u>take action against the offender(s)</u> ? Not at all |
| | pus officials would <u>take action against the offender(s)</u> ? Not at all A little |
| | pus officials would take action against the offender(s)? Not at all A little Somewhat |
| | pus officials would take action against the offender(s)? Not at all A little Somewhat Very |

| the a | If you were to report a sexual assault or sexual harassment to an official at UOG, how likely is it that the alleged offender(s) and/or their associates would retaliate against you? Retaliation includes | | | | | |
|------------|---|--|--|--|--|--|
| but | not limited to student against student or faculty/teaching assistant against student. | | | | | |
| \bigcirc | Not at all | | | | | |
| \bigcirc | A little | | | | | |
| \bigcirc | Somewhat | | | | | |
| \bigcirc | Very | | | | | |
| \bigcirc | Extremely | | | | | |
| \bigcirc | Don't know | | | | | |
| alleg | ent state law requires that faculty members report sexual assault or sexual harassment gations to a Title IX Coordinator. If you were to disclose sexual assault or sexual harassment to one, how likely is it that you will consider reporting to UOG faculty members? | | | | | |
| \bigcirc | Not at all | | | | | |
| \bigcirc | A little | | | | | |
| \bigcirc | Somewhat | | | | | |
| \bigcirc | Very | | | | | |
| \bigcirc | Extremely | | | | | |
| \bigcirc | Don't know | | | | | |
| | ny time while enrolled/working at UOG, have you suspected that a friend had been sexually ulted? | | | | | |
| \bigcirc | Yes | | | | | |
| \bigcirc | No | | | | | |

| Thin | king about the last time this happened, what did you do? (Mark all that apply) |
|------------|--|
| | Did nothing because I wasn't sure what to do |
| | Did nothing because I feared retaliation by the person who committed the assault or their family, friends, or colleagues |
| | Did nothing for another reason |
| | Reported anonymously |
| | Encouraged friend to seek help |
| | Checked website of UOG and other resources |
| | Sought help for friend from confidential recourses on campus |
| | Sought help for friend from confidential recourses off-campus |
| | Spoke to someone else to seek help |
| | Took action in another way |
| | |
| | ny time while enrolled/working at UOG, have you seen someone you thought had too much hol heading off for what looked like a sexual encounter? |
| _ | |
| \bigcirc | Yes |
| \bigcirc | No |
| | |

| Thin | king about the last time this happened, what did you do? |
|------------|--|
| \bigcirc | Did nothing because I wasn't sure what to do |
| \bigcirc | Did nothing because I feared retaliation by the person who committed the assault or their family, friends, or colleagues |
| \bigcirc | Did nothing for another reason |
| \bigcirc | Directly intervened to stop it |
| \bigcirc | Spoke to someone else to seek help |
| \bigcirc | Took action in another way |
| At aı | ny time while enrolled/working at UOG, have you seen or heard someone was acting in a |
| sexu • | Showing or displaying sexual images to someone or a group of people without their prior consent |
| sexu | Showing or displaying sexual images to someone or a group of people without their prior |
| • • | Showing or displaying sexual images to someone or a group of people without their prior consent Discussing sexual experiences or fantasies without regard for the comfort of others in earshot Touching someone's breast, chest, crotch, genitals, groin or buttocks without prior consent Grabbing, groping or rubbing someone in a sexual way, even if the touching is over their |
| • • | Showing or displaying sexual images to someone or a group of people without their prior consent Discussing sexual experiences or fantasies without regard for the comfort of others in earshot Touching someone's breast, chest, crotch, genitals, groin or buttocks without prior consent Grabbing, groping or rubbing someone in a sexual way, even if the touching is over their clothes |

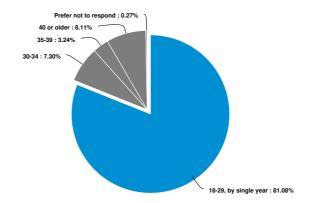
| Thin | king about the last time this happened, what did you do? |
|------------|--|
| \bigcirc | Did nothing because I wasn't sure what to do |
| \bigcirc | Did nothing because I feared retaliation by the person who committed the assault or their family, friends, or colleagues |
| \bigcirc | Did nothing for another reason |
| \bigcirc | Directly intervened to stop it |
| \bigcirc | Spoke to someone else to seek help |
| \bigcirc | Took action in another way |
| | |
| The | next question asks for your opinion about this survey. |
| How | difficult were the questions to understand? |
| \bigcirc | Not at all |
| \bigcirc | A little |
| \bigcirc | Somewhat |
| \bigcirc | Very |
| \bigcirc | Extremely |
| | |
| How | distressing was it to answer questions about your personal experiences? |
| \bigcirc | Not at all |
| \bigcirc | A little |
| \bigcirc | Somewhat |
| \bigcirc | Very |
| \bigcirc | Extremely |
| | |

APPENDIX B

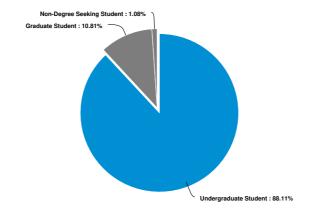
FULL REPORT OF RESULTS
(STUDENT RESPONSES)

2020 Campus Climate Survey Student Responses

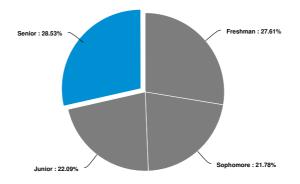
| 1,119 | 370 | 370 | 100% | 0 | 15 mins |
|--------|-----------------|--------------------|-----------------|------------|-----------------------------|
| Viewed | Total Responses | ■ Completed | Completion Rate | O Dropouts | Average Time |
| + | Response Distri | bution | Count | ries | ⇒ Responses ⇒ |
| - | | | GU | | 92.97% |
| | | | MP | | 3.24% |
| | | | US | | 1.35% |
| | | JP | | 1.08% | |
| | | FM | | 0.81% | |
| | | 4 | GB | | 0.27% |
| | Q . | | TW | | 0.27% |
| | | | Total | | 100.00% |



| Answer | Count | Percent | 20% | 40% | 60% | 80% | 100% |
|-----------------------|-------|---------|-----|-----|-----|-----|------|
| Under 18 | 0 | 0% | | | | | |
| 18-29, by single year | 300 | 81.08% | | | | | |
| 30-34 | 27 | 7.3% | | | | | |
| 35-39 | 12 | 3.24% | | | | | |
| 40 or older | 30 | 8.11% | | | | | |
| Prefer not to respond | 1 | 0.27% | | | | | |
| Total | 370 | 100% | | | | | |

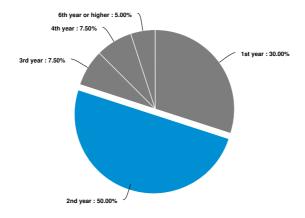


| Answer | Count | Percent | 20% | 40% | 60% | 80% | 100% |
|----------------------------|-------|---------|-----|-----|-----|-----|------|
| Undergraduate Student | 326 | 88.11% | | | | | |
| Graduate Student | 40 | 10.81% | | | | | |
| Non-Degree Seeking Student | 4 | 1.08% | | | | | |
| Administrator | 0 | 0% | | | | | |
| Faculty | 0 | 0% | | | | | |
| Staff | 0 | 0% | | | | | |
| Total | 370 | 100% | | | | | |



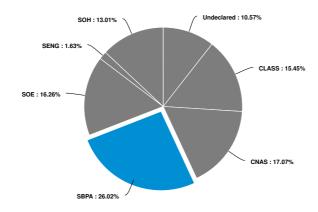
| Answer | Count | Percent | 20% | 40% | 60% | 80% | 100% |
|-----------|-------|---------|-----|-----|-----|-----|------|
| Freshman | 90 | 27.61% | | | | | |
| Sophomore | 71 | 21.78% | | | | | |
| Junior | 72 | 22.09% | | | | | |
| Senior | 93 | 28.53% | | | | | |
| Total | 326 | 100% | | | | | |

What year are you in your program? Answer on the basis of the number of years enrolled in the graduate academic program.

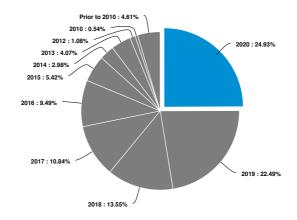


| Answer | Count | Percent | 20% | 40% | 60% | 80% | 100% |
|--------------------|-------|---------|-----|-----|-----|-----|------|
| 1st year | 12 | 30% | | | | | |
| 2nd year | 20 | 50% | | | | | |
| 3rd year | 3 | 7.5% | | | | | |
| 4th year | 3 | 7.5% | | | | | |
| 5th year | 0 | 0% | | | | | |
| 6th year or higher | 2 | 5% | | | | | |
| Total | 40 | 100% | | | | | |

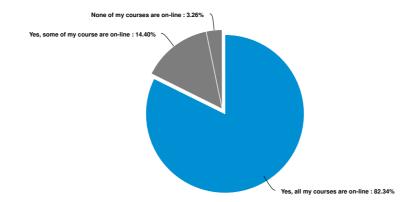
In which college or school are you enrolled? If you are enrolled in more than one choose the school that you consider your primary affiliation (ex. most credits, college of main advisor).



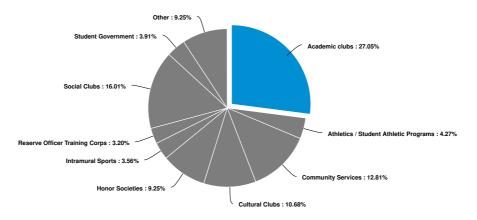
| Answer | Count | Percent | 20% | 40% | 60% | 80% | 100% |
|------------|-------|---------|-----|-----|-----|-----|------|
| Undeclared | 39 | 10.57% | ı | | | | |
| CLASS | 57 | 15.45% | | | | | |
| CNAS | 63 | 17.07% | | | | | |
| SBPA | 96 | 26.02% | | | | | |
| SOE | 60 | 16.26% | | | | | |
| SENG | 6 | 1.63% | | | | | |
| SOH | 48 | 13.01% | | | | | |
| Total | 369 | 100% | | | | | |



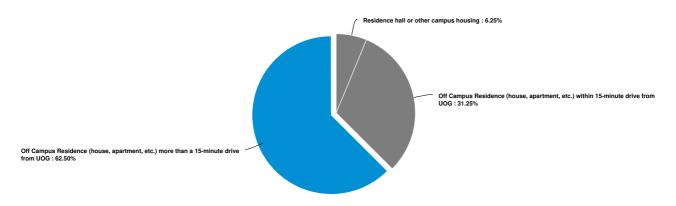
| Answer | Count | Percent | 20% | 40% | 60% | 80% | 100% |
|---------------|-------|---------|-----|-----|-----|-----|------|
| 2020 | 92 | 24.93% | | | | | |
| 2019 | 83 | 22.49% | | | | | |
| 2018 | 50 | 13.55% | | | | | |
| 2017 | 40 | 10.84% | | | | | |
| 2016 | 35 | 9.49% | ı | | | | |
| 2015 | 20 | 5.42% | | | | | |
| 2014 | 11 | 2.98% | | | | | |
| 2013 | 15 | 4.07% | | | | | |
| 2012 | 4 | 1.08% | | | | | |
| 2011 | 0 | 0% | | | | | |
| 2010 | 2 | 0.54% | | | | | |
| Prior to 2010 | 17 | 4.61% | | | | | |
| Total | 369 | 100% | | | | | |



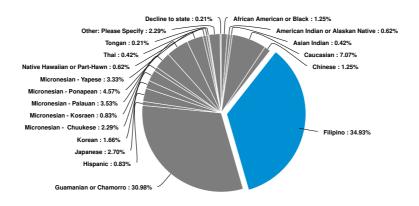
| Answer | Count | Percent | 20% | 40% | 60% | 80% | 100% |
|------------------------------------|-------|---------|-----|-----|-----|-----|------|
| Yes, all my courses are on-line | 303 | 82.34% | | | | | |
| Yes, some of my course are on-line | 53 | 14.4% | | | | | |
| None of my courses are on-line | 12 | 3.26% | | | | | |
| Total | 368 | 100% | | | | | |



| Answer | Count | Percent | 20% | 40% | 60% | 80% | 100% |
|---------------------------------------|-------|---------|-----|-----|-----|-----|------|
| Academic clubs | 76 | 27.05% | | | | | |
| Athletics / Student Athletic Programs | 12 | 4.27% | | | | | |
| Community Services | 36 | 12.81% | | | | | |
| Cultural Clubs | 30 | 10.68% | | | | | |
| Fraternities or Sororities | 0 | 0% | | | | | |
| Honor Societies | 26 | 9.25% | - | | | | |
| Intramural Sports | 10 | 3.56% | | | | | |
| Reserve Officer Training Corps | 9 | 3.2% | | | | | |
| Social Clubs | 45 | 16.01% | | | | | |
| Student Government | 11 | 3.91% | | | | | |
| Other | 26 | 9.25% | | | | | |
| Total | 281 | 100% | | | | | |

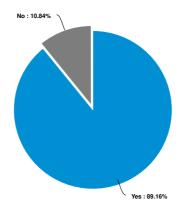


| Answer | Count | Percent | 20% | 40% | 60% | 80% | 100% |
|--|-------|---------|-----|-----|-----|-----|------|
| Residence hall or other campus housing | 23 | 6.25% | | | | | |
| Off Campus Residence (house, apartment, etc.) within 15-minute drive from UOG | 115 | 31.25% | | - | | | |
| Off Campus Residence (house, apartment, etc.) more than a 15-minute drive from UOG | 230 | 62.5% | | | | | |
| Total | 368 | 100% | | | | | |



| Answer | Count | Percent | 20% | 40% | 60% | 80% | 100% |
|--|---------------|---------|-----|-----|-----|-----|------|
| African American or Black | 6 | 1.25% | | | | | |
| American Indian or Alaskan Native | 3 | 0.62% | | | | | |
| Asian Indian | 2 | 0.42% | | | | | |
| Caucasian | 34 | 7.07% | | | | | |
| Chinese | 6 | 1.25% | | | | | |
| Filipino | 168 | 34.93% | | | | | |
| Guamanian or Chamorro | 149 | 30.98% | | | | | |
| Hispanic | 4 | 0.83% | | | | | |
| Japanese | 13 | 2.7% | | | | | |
| Korean | 8 | 1.66% | | | | | |
| Laotian | 0 | 0% | | | | | |
| Micronesian - Chuukese | 11 | 2.29% | | | | | |
| Micronesian - Kosraen | 4 | 0.83% | | | | | |
| Micronesian - Palauan | 17 | 3.53% | | | | | |
| Micronesian - Ponapean | 22 | 4.57% | | | | | |
| Micronesian - Yapese | 16 | 3.33% | | | | | |
| Native Hawaiian or Part-Hawn | 3 | 0.62% | | | | | |
| Samoan | 0 | 0% | | | | | |
| Thai | 2 | 0.42% | | | | | |
| Tongan | 1 | 0.21% | | | | | |
| Vietnamese | 0 | 0% | | | | | |
| Other: Please Specify | 11 | 2.29% | | | | | |
| Decline to state | 1 | 0.21% | | | | | |
| Total | 481 | 100% | | | | | |
| What is your ethnic background? (Mark all that apply) - Dynamic Te | xt / Comments | | | | | | |
| 12/20/2020 38033237 [Other: Please Specify] Deutsch (German) born American | | | | | | | |
| 12/18/2020 37937334 [Other: Please Specify] Portuguese | | | | | | | |
| 12/18/2020 37937312 [Other: Please Specify] Also Irish | | | | | | | |
| 12/16/2020 37884458 [Other: Please Specify] Greek | | | | | | | |
| 12/16/2020 37881495 [Other: Please Specify] Chamorro Filipino | | | | | | | |
| 12/16/2020 37876928 [Other: Please Specify] Chamorro/Filipino | | | | | | | |

| 12/11/2020 37740499 [Other: Please Specify] Deutsch | |
|--|--|
| 12/10/2020 37687897 [Other: Please Specify] Palaun English | |
| 12/02/2020 37391738 [Other: Please Specify] Marshallese | |
| 12/02/2020 37390145 [Other: Please Specify] Okinawan | |
| 12/02/2020 37380219 [Other: Please Specify] Chamorro - Filipino | |



| Answer | Count | Percent | 20% | 40% | 60% | 80% | 100% |
|--------|-------|---------|-----|-----|-----|-----|------|
| Yes | 329 | 89.16% | | | | | |
| No | 40 | 10.84% | | | | | |
| Total | 369 | 100% | | | | | |

| ### 1992-200 1993-2003-200 1993-2003-200 1993-20 | 12/18/2020 37941024 | United States |
|--|---------------------|--|
| Column | 12/18/2020 37940958 | B US |
| Comment Comm | 12/18/2020 37940734 | USA |
| Symphoton | 12/18/2020 37940213 | United States of America |
| 10/10/2009 20/2004 UN-BO STANDAY UN-BO STAND | 12/18/2020 37939926 | usa . |
| 1071/2008 1299204 United States | 12/18/2020 37939543 | USA |
| D7102200 2700720 United States D7102200 2700720 USA D7102200 2 | 12/18/2020 37939448 | B FSM |
| 12/14/2002 2799903 U.S. 154 12/14/2002 2799903 U.S. 154 12/14/2002 2799903 U.S. 154 12/14/2002 279903 U.S. 1 | 12/18/2020 37939344 | USA |
| 12/18/2009 5/39/2019 CUTAM CONTROL CON | 12/18/2020 37939294 | United States |
| 10/18/2002 39938975 Custom 10/18/2002 3993975 Custom 10/18/2002 399 | 12/18/2020 37939136 | USA |
| 12/16/2006 1999315 Guille States 12/16/2006 1999305 United States | 12/18/2020 37939128 | U.S. |
| 12/19/2020 279/3050 United States | 12/18/2020 37938968 | 3 United States of America |
| 17/18/2002 19/08/05 United States of America 17/18/2002 19/08/05 United States of America 17/18/2002 19/08/05 United States of America 17/18/2002 19/08/05 United States of Microscoids 17/18/2002 19/08/05 United States of Microscoids 17/18/2002 19/08/05 United States of Microscoids | 12/18/2020 37938715 | Guam |
| 12/18/2000 3993775 United States 12/18/2000 3993775 US 12/18/2000 3993775 Usined States | 12/18/2020 37938655 | 5 United States |
| 12/18/2000 3993775 United States 12/18/2000 3993775 US 12/18/2000 3993775 Usined States | 12/18/2020 37938621 | USA |
| 11/16/12/00 179/17/80 United States 11/17/12/00 179/17/80 United States United States 11/17/12/00 179/17/80 United States United States 11/17/12/00 179/17/80 United States United States United States 11/17/12/00 179/17/80 United States Unit | | |
| 17/18/7000 UP987790 United States | | |
| 12/18/2000 3793745 Guam 112/18/2000 3793745 Guam 112/18/2000 3793745 Guam 112/18/2000 3793745 Guam/Mainland 112/18/2000 3793746 Use 112/18/2000 3793776 Use 112/18/2000 3793776 United States 112/18/2000 3793776 United States 112/18/2000 3793776 United States 112/18/2000 3793776 United States 112/18/2000 3793777 United States 112/18/2000 3793777 United States 112/18/2000 3793777 United States 112/18/2000 3793777 United States 112/18/2000 3793770 United States 112/18/2000 3793707 StM | 12/18/2020 37937798 | United States |
| 12/18/2000 3793745 Guam 112/18/2000 3793745 Guam 112/18/2000 3793745 Guam 112/18/2000 3793745 Guam/Mainland 112/18/2000 3793746 Use 112/18/2000 3793776 Use 112/18/2000 3793776 United States 112/18/2000 3793776 United States 112/18/2000 3793776 United States 112/18/2000 3793776 United States 112/18/2000 3793777 United States 112/18/2000 3793777 United States 112/18/2000 3793777 United States 112/18/2000 3793777 United States 112/18/2000 3793770 United States 112/18/2000 3793707 StM | | |
| 12/18/2000 27937A55 Giann 12/18/2000 27937A50 US 12/18/2000 27937A60 US 12/18/2000 27937A64 USA 12/18/2000 27937A64 USA 12/18/2000 27937A64 USA 12/18/2000 27937A67 USA | | |
| 12/18/2000 37937340 US 12/18/2000 37937340 USA 12/18/2000 37937350 USA 12/18/2000 3793750 United States 12/18/2000 3793750 USA | | |
| 12/18/2000 17937344 sisa 12/18/2000 17937344 sisa 12/18/2000 17937344 sisa 12/18/2000 17937375 USA 12/18/2000 17937376 USA 12/18/2000 17937376 USA 12/18/2000 17937776 USA 12/18/2000 17937776 USA 12/18/2000 17937776 USA 12/18/2000 17937776 FSM CHUUK 12/18/2000 17937776 USA 12/18/2000 17937766 USA | | |
| 12/18/200 3793734 USA 12/18/200 3793737 USA 12/18/200 3793737 USA 12/18/200 3793736 United States 12/18/200 3793736 Northern Manianos Island 12/18/200 3793736 Northern Manianos Island 12/18/200 37937312 FSM CHUUK 12/18/200 3793713 US 12/18/200 3793710 United States 12/18/200 3793710 United States 12/18/200 3793710 United States 12/18/200 3793700 United States 12/17/200 3794705 United States 12/17/200 3794939 Usa 12/17/200 37949595 United States 12/17/200 3794939 Usa 12/17/200 379496956 Foderoted States of Micronesia 12/17/200 379496956 Federoted States of Micronesia 12/16/200 37889466 FSM 12/16/200 37889466 FSM | | |
| 12/18/2020 3793739 USA 12/18/2020 3793797 USA 12/18/2020 3793797 USA 12/18/2020 3793798 United States 12/18/2020 3793795 Northern Marianas Island 12/18/2020 3793795 FSM CHUUK 12/18/2020 3793797 United States 12/18/2020 3793790 United States 12/18/2020 3793790 United States 12/18/2020 3795955 Saipan 12/18/2020 3795955 Federated States 12/18/2020 3795955 Federated States 12/18/2020 3795955 Federated States of Micronesia 12/18/2020 37858649 US 12/18/2020 37858645 USA | | |
| 12/18/2020 37937157 USA 12/18/2020 37937159 United States 12/18/2020 37937155 Northern Marianas Island 12/18/2020 37937155 Northern Marianas Island 12/18/2020 37937152 FSM CHUUK 12/18/2020 37937151 US 12/18/2020 37937117 United States 12/18/2020 37937117 United States 12/18/2020 3793717 United States 12/18/2020 3793717 United States 12/18/2020 3793717 United States 12/18/2020 37937027 FSM 12/17/2020 37917038 United States 12/17/2020 37917038 United States 12/17/2020 37917038 United States 12/17/2020 37910692 US 12/17/2020 37910692 US 12/17/2020 37906929 ES 12/17/2020 37906929 Federated States of Micronesia 12/17/2020 37889406 FSM 12/18/2020 37889406 FSM | 12/18/2020 37937344 | usa en |
| 12/18/2020 37937197 USA 12/18/2020 37937196 United States 12/18/2020 37937195 Northern Marianas Island 12/18/2020 37937192 PSM CHUUK 12/18/2020 37937191 United States 12/18/2020 37937101 United States 12/18/2020 37937101 United States 12/18/2020 37937102 United States 12/18/2020 37937027 PSM 12/17/2020 37917038 United States 12/17/2020 37917038 United States 12/17/2020 37910395 Sulipan 12/17/2020 37906395 Federated States of Micronesia 12/17/2020 3796595 Federated States of Micronesia 12/16/2020 37888649 US 12/16/2020 37888736 USA | 12/18/2020 37937334 | USA |
| 12/18/2020 37937195 United States 12/18/2020 37937195 Northern Marianas Island 12/18/2020 37937195 PM CHUUK 12/18/2020 37937191 Us 12/18/2020 37937191 United States 12/18/2020 37937077 FSM 12/18/2020 37937077 FSM 12/17/2020 37917038 United States 12/17/2020 37917038 United States 12/17/2020 37917038 United States 12/17/2020 3791899 Us 12/17/2020 37916092 US 12/17/2020 37916092 US 12/17/2020 37906924 United States 12/17/2020 37906924 United States 12/17/2020 37906944 United States 12/17/2020 37906964 US 12/18/2020 37889669 US | 12/18/2020 37937203 | |
| 12/18/2020 37937155 Northern Marianas Island 12/18/2020 37937152 FSM CHUUK 12/18/2020 37937115 US 12/18/2020 37937116 USA 12/18/2020 37937071 United States 12/18/2020 37937073 United States 12/17/2020 37917038 United States 12/17/2020 37917038 United States 12/17/2020 37919555 United States 12/17/2020 3791931 Usa 12/17/2020 3791939 Usa 12/17/2020 37910992 US 12/17/2020 37910992 US 12/17/2020 37907235 Saipan 12/17/2020 37907235 Saipan 12/17/2020 3796944 United States 12/17/2020 37989466 FSM 12/16/2020 37889466 FSM | 12/18/2020 37937197 | USA |
| 12/18/2020 37937115 US 12/18/2020 37937117 United States 12/18/2020 37937116 USA 12/18/2020 37937027 FSM 12/17/2020 37917038 United States 12/17/2020 37917038 United States 12/17/2020 37918319 usa 12/17/2020 37912061 United States 12/17/2020 37912061 United States 12/17/2020 37910592 US 12/17/2020 3790592 US 12/17/2020 37906124 United States 12/17/2020 37906140 United States 12/17/2020 37906140 United States 12/17/2020 37906140 United States 12/17/2020 37906164 United States 12/16/2020 37889406 FSM | 12/18/2020 37937196 | United States |
| 12/18/2020 37937117 United States 12/18/2020 37937117 United States 12/18/2020 37937027 FSM 12/17/2020 37915955 United States 12/17/2020 37915955 United States 12/17/2020 37914319 usa 12/17/2020 37912061 United States 12/17/2020 37910692 U5 12/17/2020 37907235 Saipan 12/17/2020 37907235 Federated States of Micronesia 12/17/2020 37888406 FSM 12/16/2020 37888406 FSM | 12/18/2020 37937156 | Northern Marianas Island |
| 12/18/2020 37937117 United States 12/18/2020 37937027 FSM 12/17/2020 37919955 United States 12/17/2020 37914319 usa 12/17/2020 37910692 US 12/17/2020 3790692 US 12/17/2020 3790692 US 12/17/2020 37906124 United States 12/17/2020 37906124 United States of Micronesia 12/16/2020 37889649 US | 12/18/2020 37937152 | FSM CHUUK |
| 12/18/2020 37937116 USA 12/18/2020 37937027 FSM 12/17/2020 37915955 United States 12/17/2020 37914319 usa 12/17/2020 37916692 US 12/17/2020 3790692 US 12/17/2020 3790692 US 12/17/2020 3790694 United States 12/17/2020 37905956 Federated States of Micronesia 12/16/2020 37889649 US 12/16/2020 37889736 USA | 12/18/2020 37937118 | US . |
| 12/18/2020 37937027 F5M 12/17/2020 37917038 United States 12/17/2020 37915955 United States 12/17/2020 37914319 usa 12/17/2020 3791692 US 12/17/2020 37906324 United States 12/17/2020 37908364 USA | 12/18/2020 37937117 | United States |
| 12/17/2020 37915955 United States 12/17/2020 37912061 United States 12/17/2020 37912061 United States 12/17/2020 37912061 United States 12/17/2020 37910692 US 12/17/2020 37907235 Saipan 12/17/2020 37906124 United States 12/17/2020 37905956 Federated States of Micronesia 12/16/2020 37889406 FSM 12/16/2020 37889736 USA | 12/18/2020 37937116 | USA |
| 12/17/2020 37914319 usa 12/17/2020 37910515 United States 12/17/2020 37910502 US 12/17/2020 37907235 Saipan 12/17/2020 37906124 United States 12/17/2020 37905956 Federated States of Micronesia 12/16/2020 37889649 US 12/16/2020 37889649 US | 12/18/2020 37937027 | FSM |
| 12/17/2020 37914319 usa 12/17/2020 37912061 United States 12/17/2020 37907235 Saipan 12/17/2020 37906124 United States 12/17/2020 37905956 Federated States of Micronesia 12/16/2020 37889649 US 12/16/2020 37889406 FSM | 12/17/2020 37917038 | United States |
| 12/17/2020 37912061 United States 12/17/2020 37910692 US 12/17/2020 37907235 Saipan 12/17/2020 37906124 United States 12/17/2020 37905956 Federated States of Micronesia 12/16/2020 37889649 US 12/16/2020 37889406 FSM 12/16/2020 37888736 USA | 12/17/2020 37915955 | United States |
| 12/17/2020 37907235 Saipan 12/17/2020 37906124 United States 12/17/2020 37905956 Federated States of Micronesia 12/16/2020 37889649 US 12/16/2020 37888736 USA | 12/17/2020 37914319 | usa |
| 12/17/2020 37906124 United States 12/17/2020 37905956 Federated States of Micronesia 12/16/2020 37889649 US 12/16/2020 37889406 FSM 12/16/2020 37888736 USA | 12/17/2020 37912061 | United States |
| 12/17/2020 37905956 Federated States of Micronesia 12/16/2020 37889649 US 12/16/2020 37889406 FSM 12/16/2020 37888736 USA | 12/17/2020 37910692 | us us |
| 12/17/2020 37889649 US 12/16/2020 37889646 FSM 12/16/2020 37888736 USA | 12/17/2020 37907235 | Saipan |
| 12/16/2020 37889649 US 12/16/2020 37889406 FSM 12/16/2020 37888736 USA | 12/17/2020 37906124 | United States |
| 12/16/2020 37888736 USA | 12/17/2020 37905956 | 5 Federated States of Micronesia |
| 12/16/2020 37888736 USA | 12/16/2020 37889649 | o us |
| | 12/16/2020 37889406 | 5 FSM |
| | 12/16/2020 37888736 | 5 USA |
| | | <u> </u> |

| 12/16/2020 37887538 USA | |
|--|---------------|
| 12/16/2020 37885969 Guam | |
| 12/16/2020 37885668 USA | |
| 12/16/2020 37885257 US | |
| 12/16/2020 37884493 FSM | |
| 12/16/2020 37884480 Yap | |
| 12/16/2020 37884458 U.S. | |
| 12/16/2020 37884424 Fsm | |
| 12/16/2020 37884317 United States of America | |
| 12/16/2020 37883768 United states Guam | |
| 12/16/2020 37883586 Dual citizen of FSM and US | |
| 12/16/2020 37883547 United states | |
| 12/16/2020 37882400 United States | |
| 12/16/2020 37882125 Philippines | |
| 12/16/2020 37882120 United States | |
| 12/16/2020 37881495 United States | |
| 12/16/2020 37880811 Guam/United States | |
| 12/16/2020 37880563 Federated States of Micronesia | |
| 12/16/2020 37880450 Philippine | |
| 12/16/2020 37879479 United States | |
| 12/16/2020 37878557 United States | |
| 12/16/2020 37877158 Chuuk FSM | |
| 12/16/2020 37876928 United States | |
| 12/16/2020 37876814 USA | |
| 12/16/2020 37876750 US | |
| 12/16/2020 37876552 United States | |
| 12/16/2020 37876523 United States | |
| 12/16/2020 37876432 USA | |
| 12/16/2020 37876401 Guam | |
| 12/16/2020 37876382 United States | |
| 12/16/2020 37876339 Unoted States | |
| 12/16/2020 37876336 Guam | |
| 12/16/2020 37876305 Guam | |
| 12/16/2020 37876300 United States | |
| 12/16/2020 37876279 USA | |
| 12/16/2020 37876137 United States | |
| 12/16/2020 37876125 USA | |
| 12/16/2020 37875825 US | |
| 12/13/2020 37796891 US | |
| 12/13/2020 37788324 US/Palau | |
| 12/12/2020 37782893 Guam | |
| 12/11/2020 37757391 FSM- CHUUK | |
| 12/11/2020 37754054 United States | |
| 12/11/2020 37748359 USA | |
| 12/11/2020 37748138 United States of America | |
| 2020 Campus Climate Survey | P QuestionPro |



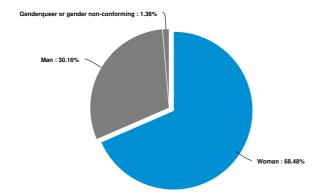
| 12/11/2020 37747053 Palau | |
|--|--|
| 12/11/2020 37740573 us | |
| 12/11/2020 37740499 United States | |
| 12/11/2020 37726218 USA | |
| 12/10/2020 37714252 Mexico | |
| 12/10/2020 37713211 Pohnpei, FSM | |
| 12/10/2020 37712189 United States | |
| 12/10/2020 37706985 United States | |
| 12/10/2020 37706138 United States | |
| 12/10/2020 37705349 United States | |
| 12/10/2020 37704609 United States of America | |
| 12/10/2020 37703630 Guam | |
| 12/10/2020 37703231 USA | |
| 12/10/2020 37703114 Guam | |
| 12/10/2020 37703038 Guam | |
| 12/10/2020 37700946 United States | |
| 12/10/2020 37700540 United States | |
| 12/10/2020 37696570 Pohnpei | |
| 12/10/2020 37687897 United States | |
| 12/10/2020 37682452 Guam | |
| 12/10/2020 37681370 US | |
| 12/10/2020 37680279 United States | |
| 12/10/2020 37678223 United States of America | |
| 12/10/2020 37677993 United States (Guam) | |
| 12/10/2020 37677780 United States 12/10/2020 37677780 United States | |
| 12/10/2020 37677429 USA | |
| 12/10/2020 37677429 USA 12/09/2020 37676182 USA | |
| | |
| 12/09/2020 37672152 United States | |
| 12/09/2020 37670355 United states | |
| 12/09/2020 37669778 USA, Guam | |
| 12/09/2020 37669452 Japan | |
| 12/09/2020 37669331 US | |
| 12/09/2020 37667474 USA | |
| 12/09/2020 37664665 Guam | |
| 12/09/2020 37664650 Colorado | |
| 12/09/2020 37664409 Philipines | |
| 12/09/2020 37664134 US Citizen | |
| 12/09/2020 37664132 Pohnpei FSM | |
| 12/09/2020 37664072 USA | |
| 12/09/2020 37663914 Micronesia Yapese | |
| 12/09/2020 37663847 US | |
| 12/09/2020 37663619 Philippines | |
| 12/09/2020 37663554 FSM | |
| 12/09/2020 37663051 Philippines | |
| 12/09/2020 37663007 USA | |
| | |

| 12/09/2020 37662995 United States | |
|--|----------------|
| 12/09/2020 37662724 Guam, U.S.A. | |
| 12/09/2020 37662686 Us | |
| 12/09/2020 37662676 US | |
| 12/09/2020 37662667 Guam | |
| 12/09/2020 37662664 Federated States of Micronesia | |
| 12/09/2020 37662634 US | |
| 12/09/2020 37660397 USA and Philippines | |
| 12/09/2020 37658200 USA | |
| 12/09/2020 37640621 U | |
| 12/08/2020 37619874 United States | |
| 12/08/2020 37618780 Guam | |
| 12/08/2020 37614789 United States | |
| 12/08/2020 37612234 United States | |
| 12/08/2020 37611441 USA | |
| 12/08/2020 37608370 United States | |
| 12/08/2020 37608135 U.S. | |
| 12/08/2020 37605446 USA | |
| 12/07/2020 37568814 Guam | |
| 12/07/2020 37561006 United States | |
| 12/07/2020 37560191 Guam | |
| 12/07/2020 37552689 United States of America | |
| 12/07/2020 37551637 United States | |
| 12/07/2020 37549326 U.S. | |
| 12/07/2020 37549296 Guam | |
| 12/07/2020 37548712 usa, gu | |
| 12/07/2020 37547988 US | |
| 12/07/2020 37547675 Palau | |
| 12/07/2020 37547646 United States of America | |
| 12/07/2020 37547608 USA | |
| 12/07/2020 37547589 United States (Guam) | |
| 12/07/2020 37547583 Guam | |
| 12/07/2020 37547547 United States of America | |
| 12/07/2020 37547525 United States | |
| 12/07/2020 37547507 U.S. | |
| 12/07/2020 37544207 Palau | |
| 12/06/2020 37522727 United States | |
| 12/06/2020 37521371 Pohnpei, FSM | |
| 12/04/2020 37461494 Saipan | |
| 12/04/2020 37458835 USA | |
| 12/03/2020 37424550 United States | |
| 12/03/2020 37424505 Micronesia | |
| 12/03/2020 37423490 Guam/Philippines | |
| 12/03/2020 37419347 Micronesia | |
| 12/03/2020 37419114 United States | |
| | |
| 2020 Campus Climata Survoy | D Ougstion Pro |

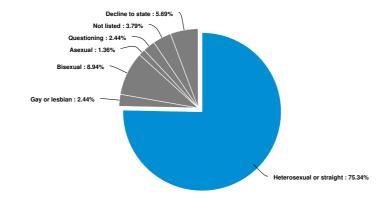
| 12/03/2020 | 37418924 | United States |
|------------|----------|--------------------------------|
| 12/03/2020 | 37418901 | United States |
| 12/03/2020 | 37418748 | Guam |
| 12/03/2020 | 37417414 | us |
| 12/03/2020 | 37414076 | usa |
| 12/03/2020 | 37401379 | Federated State of Micronesia |
| 12/03/2020 | 37400329 | U.S |
| 12/02/2020 | 37398476 | USA |
| 12/02/2020 | 37393811 | United States |
| 12/02/2020 | 37393739 | United States |
| 12/02/2020 | 37391854 | 'Merica |
| 12/02/2020 | 37391807 | United States |
| 12/02/2020 | 37391779 | USA . |
| 12/02/2020 | 37391755 | US . |
| 12/02/2020 | 37391738 | Marshall Islands, Republic of |
| 12/02/2020 | 37391676 | Guam |
| | | Federated States of Micronesia |
| 12/02/2020 | 37391442 | US . |
| 12/02/2020 | 37391332 | Guam idk |
| 12/02/2020 | 37390873 | Guam |
| 12/02/2020 | 37390785 | The United States |
| 12/02/2020 | 37390145 | Usa |
| 12/02/2020 | 37389135 | Philippines |
| 12/02/2020 | 37388988 | Pohnpei FSM |
| 12/02/2020 | 37388914 | USA |
| 12/02/2020 | 37388889 | USA |
| 12/02/2020 | 37388762 | Usa |
| 12/02/2020 | 37388744 | US |
| 12/02/2020 | 37388736 | US |
| 12/02/2020 | 37388695 | United States |
| 12/02/2020 | 37388268 | United States |
| 12/02/2020 | 37388211 | us |
| 12/02/2020 | 37387833 | United States of America |
| 12/02/2020 | 37387644 | Guam |
| 12/02/2020 | 37387176 | United States |
| 12/02/2020 | 37386847 | Guam (United States) |
| 12/02/2020 | 37386805 | USA |
| 12/02/2020 | 37386687 | United States of America |
| 12/02/2020 | 37386527 | us |
| 12/02/2020 | 37385835 | us |
| 12/02/2020 | 37385779 | United States |
| 12/02/2020 | 37385773 | U.S.A. |
| 12/02/2020 | 37385744 | USA |
| 12/02/2020 | 37385404 | US |
| 12/02/2020 | 37385322 | USA |
| | | |
| | | |

| 12/02/2020 37384998 US | |
|--|---------------|
| 12/02/2020 37384903 United States | |
| 12/02/2020 37384843 Guam | |
| 12/02/2020 37384787 Guam | |
| 12/02/2020 37384321 Guam | |
| 12/02/2020 37384211 USA | |
| 12/02/2020 37384194 USA | |
| 12/02/2020 37384193 U.S./Guam | |
| 12/02/2020 37384189 United Stares | |
| 12/02/2020 37383999 Guam | |
| 12/02/2020 37383939 Guam | |
| 12/02/2020 37383686 usa | |
| 12/02/2020 37383637 United States | |
| 12/02/2020 37383434 US | |
| 12/02/2020 37383393 U.S.A | |
| 12/02/2020 37383221 United States | |
| 12/02/2020 37383219 USA | |
| 12/02/2020 37383016 US | |
| 12/02/2020 37382998 Guam | |
| 12/02/2020 37382882 USA | |
| | |
| 12/02/2020 37382790 United States | |
| 12/02/2020 37382610 United States | |
| 12/02/2020 37382605 Guam | |
| 12/02/2020 37382508 USA | |
| 12/02/2020 37382505 Pohnpei | |
| 12/02/2020 37382376 United States | |
| 12/02/2020 37382261 U.S.A. | |
| 12/02/2020 37382157 USA | |
| 12/02/2020 37382077 Guam | |
| 12/02/2020 37382069 Federated States of Micronesia | |
| 12/02/2020 37382011 USA | |
| 12/02/2020 37381922 Guam | |
| 12/02/2020 37381905 Guam USA | |
| 12/02/2020 37381904 United States | |
| 12/02/2020 37381875 USA | |
| 12/02/2020 37381799 USA | |
| 12/02/2020 37381789 US | |
| 12/02/2020 37381768 Guam | |
| 12/02/2020 37381758 U.S. | |
| 12/02/2020 37381471 USA | |
| 12/02/2020 37381414 U.S | |
| 12/02/2020 37381412 USA | |
| 12/02/2020 37381403 United States | |
| 12/02/2020 37381268 U.S. | |
| 12/02/2020 37381174 USA | |
| | |
| 2020 Campus Climate Survey | P QuestionPro |

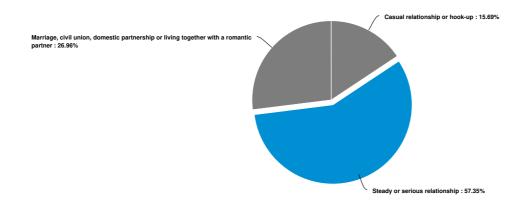
| 12/02/2020 37381157 United States |
|---|
| 12/02/2020 37381097 United States |
| 12/02/2020 37381003 United States |
| 12/02/2020 37380973 FSM |
| 12/02/2020 37380942 United States |
| 12/02/2020 37380628 Guam |
| 12/02/2020 37380594 Guam |
| 12/02/2020 37380524 The United States |
| 12/02/2020 37380515 USA |
| 12/02/2020 37380403 USA |
| 12/02/2020 37380342 FSM |
| 12/02/2020 37380316 US |
| 12/02/2020 37380288 United States (Guam) |
| 12/02/2020 37380231 USA |
| 12/02/2020 37380229 United States of America |
| 12/02/2020 37380219 US |
| 12/02/2020 37380197 Guam |
| 12/02/2020 37380056 U.S. |
| 12/02/2020 37379783 Federated States of Micronesia |
| 12/02/2020 37379759 USA |
| 12/02/2020 37379748 Guam, US |
| 12/02/2020 37379744 United States |
| 12/02/2020 37379702 United States |
| 12/02/2020 37379650 US |
| 12/02/2020 37379648 United States |
| 12/02/2020 37379562 Guam |
| 12/02/2020 37379462 Palau |
| 12/02/2020 37379461 USA |
| 12/02/2020 37379440 USA |
| 12/02/2020 37379403 USA |
| 12/02/2020 37379331 United States |
| 12/02/2020 37379322 us |
| 12/02/2020 37379306 guam |
| 12/02/2020 37379291 US |
| 12/02/2020 37379278 United States and Palau (dual) |
| 12/02/2020 37379203 Guam |
| 12/02/2020 37379191 Philippines |
| 12/02/2020 37379143 Saipan |
| 12/02/2020 37379134 Philippines |
| 12/02/2020 37379112 Guam |
| 12/02/2020 37379100 Unitedly states |
| 11/03/2020 36166230 USA |
| |



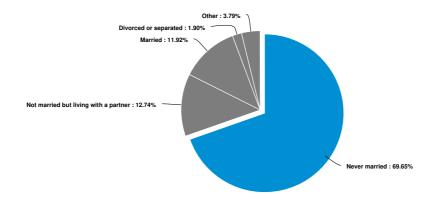
| Answer | Count | Percent | 20% | 40% | 60% | 80% | 100% |
|--------------------------------------|-------|---------|-----|-----|-----|-----|------|
| Woman | 252 | 68.48% | | | | I | |
| Man | 111 | 30.16% | | | | | |
| Transgender woman | 0 | 0% | | | | | |
| Transgender man | 0 | 0% | | | | | |
| Genderqueer or gender non-conforming | 5 | 1.36% | | | | | |
| Questioning | 0 | 0% | | | | | |
| Not listed | 0 | 0% | | | | | |
| Total | 368 | 100% | | | | | |



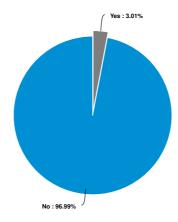
| Answer | Count | Percent | 20% | 40% | 60% | 80% | 100% |
|--------------------------|-------|---------|-----|-----|-----|-----|------|
| Heterosexual or straight | 278 | 75.34% | | | | | |
| Gay or lesbian | 9 | 2.44% | | | | | |
| Bisexual | 33 | 8.94% | | | | | |
| Asexual | 5 | 1.36% | | | | | |
| Questioning | 9 | 2.44% | | | | | |
| Not listed | 14 | 3.79% | | | | | |
| Decline to state | 21 | 5.69% | | | | | |
| Total | 369 | 100% | | | | | |



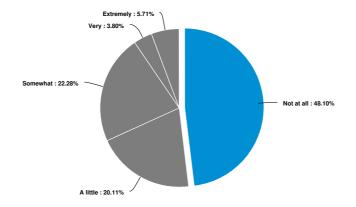
| Answer | Count | Percent | 20% | 40% | 60% | 80% | 100% |
|--|-------|---------|-----|-----|-----|-----|------|
| Casual relationship or hook-up | 32 | 15.69% | | | | | |
| Steady or serious relationship | 117 | 57.35% | | | | | |
| Marriage, civil union, domestic partnership or living together with a romantic partner | 55 | 26.96% | | | | | |
| Total | 204 | 100% | | | | | |



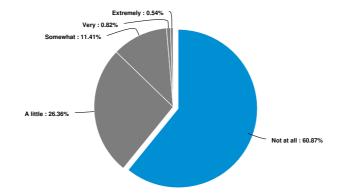
| Answer | Count | Percent | 20% | 40% | 60% | 80% | 100% |
|---------------------------------------|-------|---------|-----|-----|-----|-----|------|
| Never married | 257 | 69.65% | | | | | |
| Not married but living with a partner | 47 | 12.74% | | | | | |
| Married | 44 | 11.92% | | | | | |
| Divorced or separated | 7 | 1.9% | | | | | |
| Other | 14 | 3.79% | | | | | |
| Total | 369 | 100% | | | | | |



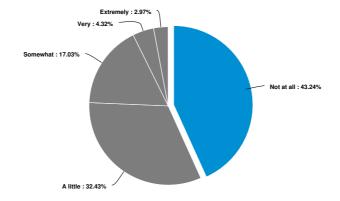
| Answer | Count | Percent | 20% | 40% | 60% | 80% | 100% |
|--------|-------|---------|-----|-----|-----|-----|------|
| Yes | 11 | 3.01% | | | | | |
| No | 354 | 96.99% | | | | | |
| Total | 365 | 100% | | | | | |



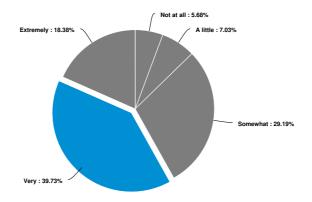
| Answer | Count | Percent | 20% | 40% | 60% | 80% | 100% |
|------------|-------|---------|-----|-----|-----|-----|------|
| Not at all | 177 | 48.1% | | | | | |
| A little | 74 | 20.11% | | | | | |
| Somewhat | 82 | 22.28% | | | | | |
| Very | 14 | 3.8% | | | | | |
| Extremely | 21 | 5.71% | | | | | |
| Total | 368 | 100% | | | | | |



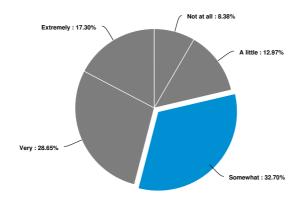
| Answer | Count | Percent | 20% | 40% | 60% | 80% | 100% |
|------------|-------|---------|-----|-----|-----|-----|------|
| Not at all | 224 | 60.87% | | | | | |
| A little | 97 | 26.36% | | | | | |
| Somewhat | 42 | 11.41% | | | | | |
| Very | 3 | 0.82% | | | | | |
| Extremely | 2 | 0.54% | | | | | |
| Total | 368 | 100% | | | | | |



| Answer | Count | Percent | 20% | 40% | 60% | 80% | 100% |
|------------|-------|---------|-----|-----|-----|-----|------|
| Not at all | 160 | 43.24% | | | | | |
| A little | 120 | 32.43% | | | | | |
| Somewhat | 63 | 17.03% | | | | | |
| Very | 16 | 4.32% | | | | | |
| Extremely | 11 | 2.97% | | | | | |
| Total | 370 | 100% | | | | | |

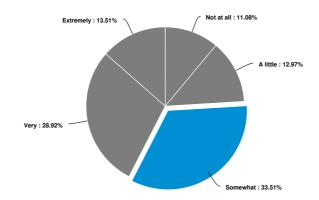


| Answer | Count | Percent | 20% | 40% | 60% | 80% | 100% |
|------------|-------|---------|-----|-----|-----|-----|------|
| Not at all | 21 | 5.68% | | | | | |
| A little | 26 | 7.03% | | | | | |
| Somewhat | 108 | 29.19% | | | | | |
| Very | 147 | 39.73% | | | | | |
| Extremely | 68 | 18.38% | | | | | |
| Total | 370 | 100% | | | | | |

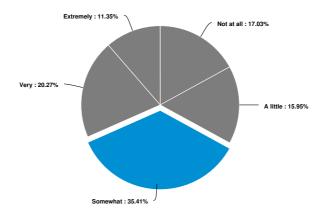


| Answer | Count | Percent | 20% | 40% | 60% | 80% | 100% |
|------------|-------|---------|-----|-----|-----|-----|------|
| Not at all | 31 | 8.38% | | | | | |
| A little | 48 | 12.97% | | | | | |
| Somewhat | 121 | 32.7% | | | | | |
| Very | 106 | 28.65% | | | | | |
| Extremely | 64 | 17.3% | | | | | |
| Total | 370 | 100% | | | | | |

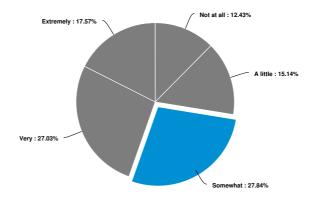
How knowledgeable are you about where to make a report of sexual assault or sexual harassment at UOG?



| Answer | Count | Percent | 20% | 40% | 60% | 80% | 100% |
|------------|-------|---------|-----|-----|-----|-----|------|
| Not at all | 41 | 11.08% | | | | | |
| A little | 48 | 12.97% | - | | | | |
| Somewhat | 124 | 33.51% | | | | | |
| Very | 107 | 28.92% | | | | | |
| Extremely | 50 | 13.51% | - | | | | |
| Total | 370 | 100% | | | | | |

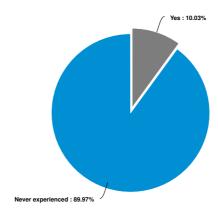


| Answer | Count | Percent | 20% | 40% | 60% | 80% | 100% |
|------------|-------|---------|-----|-----|-----|-----|------|
| Not at all | 63 | 17.03% | | | | | |
| A little | 59 | 15.95% | _ | | | | |
| Somewhat | 131 | 35.41% | | | | | |
| Very | 75 | 20.27% | | | | | |
| Extremely | 42 | 11.35% | | | | | |
| Total | 370 | 100% | | | | | |



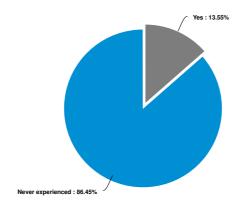
| Answer | Count | Percent | 20% | 40% | 60% | 80% | 100% |
|------------|-------|---------|-----|-----|-----|-----|------|
| Not at all | 46 | 12.43% | | | | | |
| A little | 56 | 15.14% | | | | | |
| Somewhat | 103 | 27.84% | | | | | |
| Very | 100 | 27.03% | | | | | |
| Extremely | 65 | 17.57% | | | | | |
| Total | 370 | 100% | | | | | |

At any time while enrolled/working at UOG, has a student, or someone employed by or otherwise associated with UOG made sexual remarks or told jokes or stories to you that were insulting or offensive?



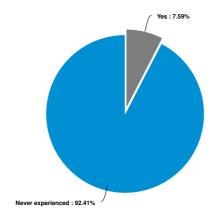
| Answer | Count | Percent | 20% | 40% | 60% | 80% | 100% |
|-------------------|-------|---------|-----|-----|-----|-----|------|
| Yes | 37 | 10.03% | I | | | | |
| Never experienced | 332 | 89.97% | | | | | |
| Total | 369 | 100% | | | | | |

At any time while enrolled/working at UOG, has a student, or someone employed by or otherwise associated with UOG made inappropriate or offensive comments about your or someone else's body, appearance or sexual activities?



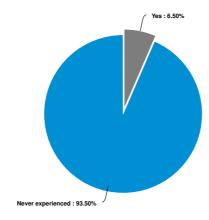
| Answer | Count | Percent | 20% | 40% | 60% | 80% | 100% |
|-------------------|-------|---------|-----|-----|-----|-----|------|
| Yes | 50 | 13.55% | | | | | |
| Never experienced | 319 | 86.45% | | | | | |
| Total | 369 | 100% | | | | | |

At any time while enrolled/working at UOG, has a student, or someone employed by or otherwise associated with UOG said crude or gross sexual things to you or tried to get you to talk about sexual matters when you didn't want to?



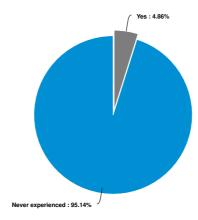
| Answer | Count | Percent | 20% | 40% | 60% | 80% | 100% |
|-------------------|-------|---------|-----|-----|-----|-----|------|
| Yes | 28 | 7.59% | | | | | |
| Never experienced | 341 | 92.41% | | | | | |
| Total | 369 | 100% | | | | | |

At any time while enrolled/working at UOG, has a student, or someone employed by or otherwise associated with UOG emailed, texted, tweeted, phoned, instant messaged, or posted on social media offensive sexual remarks, jokes, stories, pictures or videos to you that you didn't want?



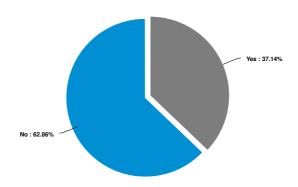
| Answer | Count | Percent | 20% | 40% | 60% | 80% | 100% |
|-------------------|-------|---------|-----|-----|-----|-----|------|
| Yes | 24 | 6.5% | | | | | |
| Never experienced | 345 | 93.5% | | | | | |
| Total | 369 | 100% | | | | | |

At any time while enrolled/working at UOG, has a student, or someone employed by or otherwise associated with UOG continued to ask you to go out, get dinner, have drinks, socialize in other ways, or have sex even though you said no?

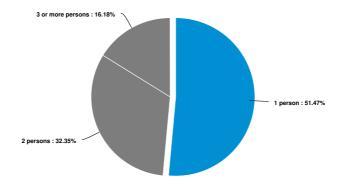


| Answer | Count | Percent | 20% | 40% | 60% | 80% | 100% |
|-------------------|-------|---------|-----|-----|-----|-----|------|
| Yes | 18 | 4.86% | | | | | |
| Never experienced | 352 | 95.14% | | | | | |
| Total | 370 | 100% | | | | | |

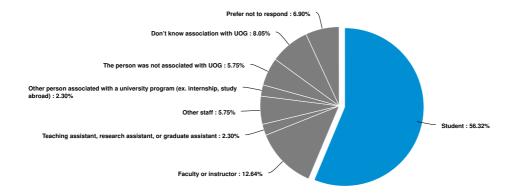
Did any of the incidents affect you in any of the following ways:Interfered with your academic or professional performance,Interfered with your participation in an academic program,Interfered with your interaction with professors, other students or others for academic purposes,Interfered with your attendance on campus, orCreated an intimidating, hostile or offensive social, academic or work environment



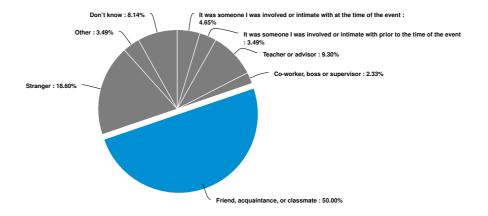
| Answer | Count | Percent | 20% | 40% | 60% | 80% | 100% |
|--------|-------|---------|-----|-----|-----|-----|------|
| Yes | 26 | 37.14% | | | | | |
| No | 44 | 62.86% | | | | | |
| Total | 70 | 100% | | | | | |



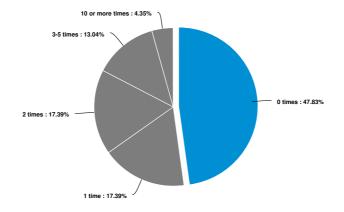
| Answer | Count | Percent | 20% | 40% | 60% | 80% | 100% |
|-------------------|-------|---------|-----|-----|-----|-----|------|
| 1 person | 35 | 51.47% | | | | | |
| 2 persons | 22 | 32.35% | | | | | |
| 3 or more persons | 11 | 16.18% | | | | | |
| Total | 68 | 100% | | | | | |



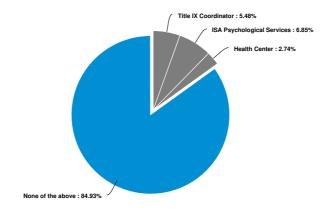
| Answer | Count | Percent | 20% | 40% | 60% | 80% | 100% |
|--|-------|---------|-----|-----|-----|-----|------|
| Student | 49 | 56.32% | | | | | |
| Faculty or instructor | 11 | 12.64% | | | | | |
| Teaching assistant, research assistant, or graduate assistant | 2 | 2.3% | | | | | |
| Coach or trainer | 0 | 0% | | | | | |
| Administrator | 0 | 0% | | | | | |
| Other staff | 5 | 5.75% | | | | | |
| Other person associated with a university program (ex. internship, study abroad) | 2 | 2.3% | | | | | |
| The person was not associated with UOG | 5 | 5.75% | | | | | |
| Don't know association with UOG | 7 | 8.05% | | | | | |
| Prefer not to respond | 6 | 6.9% | | | | | |
| Total | 87 | 100% | | | | | |



| Answer | Count | Percent | 20% | 40% | 60% | 80% | 100% |
|---|-------|---------|-----|-----|-----|-----|------|
| It was someone I was involved or intimate with at the time of the event | 4 | 4.65% | | | | | |
| It was someone I was involved or intimate with prior to the time of the event | 3 | 3.49% | | | | | |
| Teacher or advisor | 8 | 9.3% | | | | | |
| Co-worker, boss or supervisor | 2 | 2.33% | | | | | |
| Friend, acquaintance, or classmate | 43 | 50% | | | | | |
| Stranger | 16 | 18.6% | | | | | |
| Other | 3 | 3.49% | | | | | |
| Don't know | 7 | 8.14% | | | | | |
| Total | 86 | 100% | | | | | |

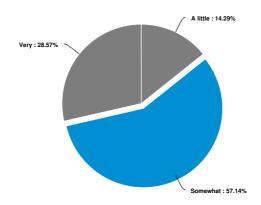


| Answer | Count | Percent | 20% | 40% | 60% | 80% | 100% |
|------------------|-------|---------|-----|-----|-----|-----|------|
| 0 times | 33 | 47.83% | | | I | | |
| 1 time | 12 | 17.39% | | | | | |
| 2 times | 12 | 17.39% | | | | | |
| 3-5 times | 9 | 13.04% | | | | | |
| 6-9 times | 0 | 0% | | | | | |
| 10 or more times | 3 | 4.35% | I | | | | |
| Total | 69 | 100% | | | | | |

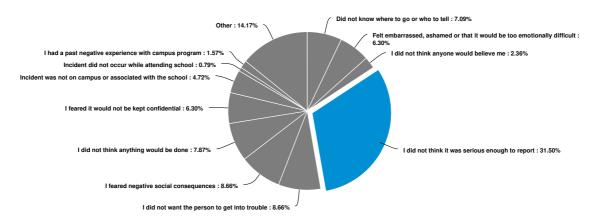


| Answer | Count | Percent | 20% | 40% | 60% | 80% | 100% |
|----------------------------|-------|---------|-----|-----|-----|-----|------|
| Title IX Coordinator | 4 | 5.48% | | | | | |
| ISA Psychological Services | 5 | 6.85% | | | | | |
| Health Center | 2 | 2.74% | | | | | |
| None of the above | 62 | 84.93% | | | | | |
| Total | 73 | 100% | | | | | |

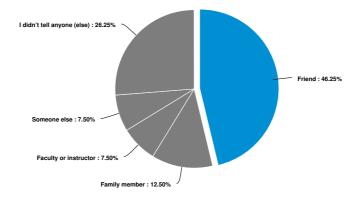
Thinking about the most recent time you contacted them, how useful was the resource you contacted in helping you deal with (this experience/these experiences)?



| Answer | Count | Percent | 20% | 40% | 60% | 80% | 100% |
|------------|-------|---------|-----|-----|-----|-----|------|
| Not at all | 0 | 0% | | | | | |
| A little | 1 | 14.29% | | | | | |
| Somewhat | 4 | 57.14% | | | | | |
| Very | 2 | 28.57% | | | | | |
| Extremely | 0 | 0% | | | | | |
| Total | 7 | 100% | | | | | |

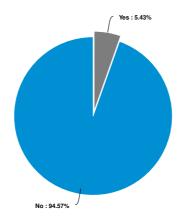


| Answer | Count | Percent | 20% | 40% | 60% | 80% | 100% |
|---|-------|---------|-----|-----|-----|-----|------|
| Did not know where to go or who to tell | 9 | 7.09% | | | | | |
| Felt embarrassed, ashamed or that it would be too emotionally difficult | 8 | 6.3% | | | | | |
| I did not think anyone would believe me | 3 | 2.36% | | | | | |
| I did not think it was serious enough to report | 40 | 31.5% | | | | | |
| I did not want the person to get into trouble | 11 | 8.66% | | | | | |
| I feared negative social consequences | 11 | 8.66% | | | | | |
| I did not think anything would be done | 10 | 7.87% | | | | | |
| I feared it would not be kept confidential | 8 | 6.3% | | | | | |
| Incident was not on campus or associated with the school | 6 | 4.72% | | | | | |
| Incident did not occur while attending school | 1 | 0.79% | | | | | |
| I had a past negative experience with campus program | 2 | 1.57% | | | | | |
| Other | 18 | 14.17% | | | | | |
| otal | 127 | 100% | | | | | |



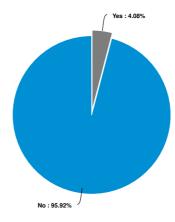
| Answer | Count | Percent | 20% | 40% | 60% | 80% | 100% |
|-----------------------------|-------|---------|-----|-----|-----|-----|------|
| Friend | 37 | 46.25% | | | | | |
| Family member | 10 | 12.5% | | | | | |
| Faculty or instructor | 6 | 7.5% | | | | | |
| Someone else | 6 | 7.5% | | | | | |
| I didn't tell anyone (else) | 21 | 26.25% | | | | | |
| Total | 80 | 100% | | | | | |

At any time while enrolled/working at UOG, has anyone repeatedly (more than once) made unwanted phone calls, spread rumors about you, or sent emails, voice, text or instant messages, or posted messages, pictures or videos on social networking sites in a way that made you afraid for your personal safety or caused you emotional distress?



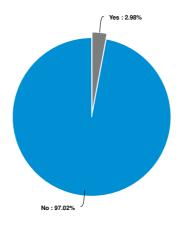
| Answer | Count | Percent | 20% | 40% | 60% | 80% | 100% |
|--------|-------|---------|-----|-----|-----|-----|------|
| Yes | 20 | 5.43% | | | | | |
| No | 348 | 94.57% | | | | | |
| Total | 368 | 100% | | | | | |

At any time while enrolled/working at UOG, has anyone repeatedly (more than once) showed up somewhere or waited for you when you did not want that person to be there in a way that made you afraid for your personal safety or caused you emotional distress?

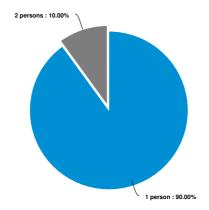


| Answer | Count | Percent | 20% | 40% | 60% | 80% | 100% |
|--------|-------|---------|-----|-----|-----|-----|------|
| Yes | 15 | 4.08% | | | | | |
| No | 353 | 95.92% | | | | | |
| Total | 368 | 100% | | | | | |

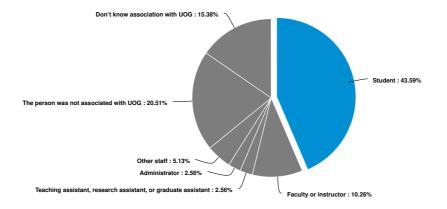
At any time while enrolled/working at UOG, has anyone repeatedly (more than once) spied on, watched or followed you, either in person or using devices or software in a way that made you afraid for your personal safety or caused you emotional distress?



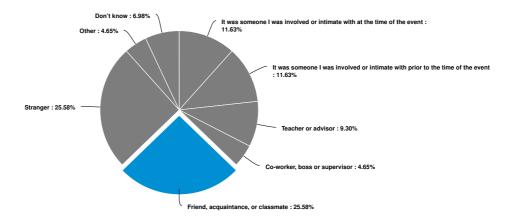
| Answer | Count | Percent | 20% | 40% | 60% | 80% | 100% |
|--------|-------|---------|-----|-----|-----|-----|------|
| Yes | 11 | 2.98% | | | | | |
| No | 358 | 97.02% | | | | | |
| Total | 369 | 100% | | | | | |



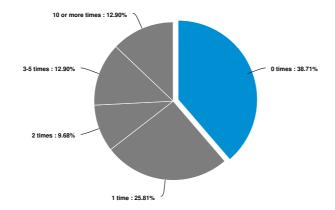
| Answer | Count | Percent | 20% | 40% | 60% | 80% | 100% |
|-------------------|-------|---------|-----|-----|-----|-----|------|
| 1 person | 27 | 90% | | | | | |
| 2 persons | 3 | 10% | | | | | |
| 3 or more persons | 0 | 0% | | | | | |
| Total | 30 | 100% | | | | | |



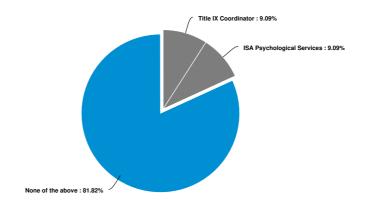
| Answer | Count | Percent | 20% | 40% | 60% | 80% | 100% |
|--|-------|---------|-----|-----|-----|-----|------|
| Student | 17 | 43.59% | | | | | |
| Faculty or instructor | 4 | 10.26% | - | | | | |
| Teaching assistant, research assistant, or graduate assistant | 1 | 2.56% | | | | | |
| Coach or trainer | 0 | 0% | | | | | |
| Administrator | 1 | 2.56% | | | | | |
| Other staff | 2 | 5.13% | | | | | |
| Other person associated with a university program (ex. internship, study abroad) | 0 | 0% | | | | | |
| The person was not associated with UOG | 8 | 20.51% | | | | | |
| Don't know association with UOG | 6 | 15.38% | | | | | |
| Total | 39 | 100% | | | | | |



| Answer | Count | Percent | 20% | 40% | 60% | 80% | 100% |
|---|-------|---------|-----|-----|-----|-----|------|
| It was someone I was involved or intimate with at the time of the event | 5 | 11.63% | - | | | | |
| It was someone I was involved or intimate with prior to the time of the event | 5 | 11.63% | - | | | | |
| Teacher or advisor | 4 | 9.3% | | | | | |
| Co-worker, boss or supervisor | 2 | 4.65% | | | | | |
| Friend, acquaintance, or classmate | 11 | 25.58% | | | | | |
| Stranger | 11 | 25.58% | | | | | |
| Other | 2 | 4.65% | | | | | |
| Don't know | 3 | 6.98% | | | | | |
| Total | 43 | 100% | | | | | |

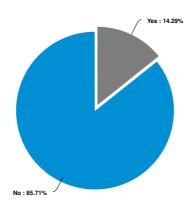


| Answer | Count | Percent | 20% | 40% | 60% | 80% | 100% |
|------------------|-------|---------|-----|-----|-----|-----|------|
| 0 times | 12 | 38.71% | | | | | |
| 1 time | 8 | 25.81% | | | | | |
| 2 times | 3 | 9.68% | | | | | |
| 3-5 times | 4 | 12.9% | | | | | |
| 6-9 times | 0 | 0% | | | | | |
| 10 or more times | 4 | 12.9% | | | | | |
| Total | 31 | 100% | | | | | |



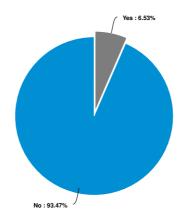
| Answer | Count | Percent | 20% | 40% | 60% | 80% | 100% |
|----------------------------|-------|---------|-----|-----|-----|-----|------|
| Title IX Coordinator | 3 | 9.09% | | | | | |
| ISA Psychological Services | 3 | 9.09% | | | | | |
| Health Center | 0 | 0% | | | | | |
| None of the above | 27 | 81.82% | | | | | |
| Total | 33 | 100% | | | | | |

At any time while enrolled/working at UOG, has a partner controlled or tried to control what you do? Examples include Kept you from going to classes or pursuing your educational goalsMade decisions for you such as what you wear or eat or where you goPrevented you from taking or forced you to take birth controlForced you to get an abortion or controlled your body in other waysControlled your finances, spent your money, or accessed your bank accounts, credit cards, etc. without your permissionControlled if, when or where you work



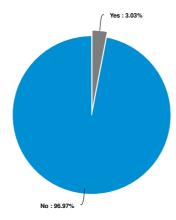
| Answer | Count | Percent | 20% | 40% | 60% | 80% | 100% |
|--------|-------|---------|-----|-----|-----|-----|------|
| Yes | 3 | 14.29% | | | | | |
| No | 18 | 85.71% | | | | | |
| Total | 21 | 100% | | | | | |

At any time while enrolled/working at UOG, has a partner threatened to physically harm you, someone or something you love or themselves? Examples include Threatened you, family, friends, or other loved onesDrove recklessly so that you feel at risk of injury or deathThreatened to harm/kill themselvesThreatened to harm or take your children or your petsDamaged your personal property



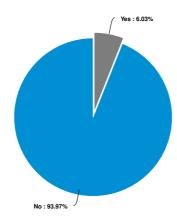
| Answer | Count | Percent | 20% | 40% | 60% | 80% | 100% |
|--------|-------|---------|-----|-----|-----|-----|------|
| Yes | 13 | 6.53% | | | | | |
| No | 186 | 93.47% | | | | | |
| Total | 199 | 100% | | | | | |

At any time while enrolled/working at UOG, has a partner used any kind of physical force against you? Examples include Choked, slapped, punched, pushed, bit, kicked or physically harmed youHit you with something other than a fist (e.g., lamp, chair)Used a weapon against you, or otherwise physically hurt or injured youPrevented you from leaving a room or location



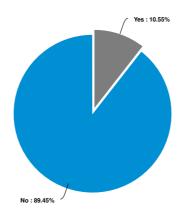
| Answer | Count | Percent | 20% | 40% | 60% | 80% | 100% |
|--------|-------|---------|-----|-----|-----|-----|------|
| Yes | 6 | 3.03% | | | | | |
| No | 192 | 96.97% | | | | | |
| Total | 198 | 100% | | | | | |

At any time while enrolled/working at UOG, has a partner isolated you from or tried to control your relationships or social activities? Examples includeControlled or accessed without your permission your means of communications such as phone calls, text messages, social media, email, or other means of communications with othersDid not allow you to see, talk or visit friends, family or spiritual advisersTold you where you can or cannot goPrevented you from doing things you love

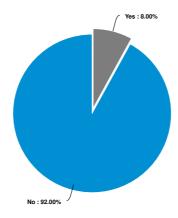


| Answer | Count | Percent | 20% | 40% | 60% | 80% | 100% |
|--------|-------|---------|-----|-----|-----|-----|------|
| Yes | 12 | 6.03% | | | | | |
| No | 187 | 93.97% | | | | | |
| Total | 199 | 100% | | | | | |

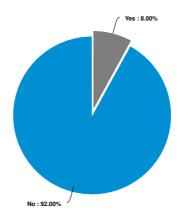
At any time while enrolled/working at UOG, has a partner controlled how others see you or how you see yourself in a manipulating, negative, or harmful way? Examples includeSpread rumors or damaging or hurtful information about you whether orally, through telecommunications or on social mediaThreatened to expose sexual or other confidential information about you without your agreementInsulted or verbally abused youShamed you in publicAccused you of cheatingPlayed mind games, accused you of being crazy or imagining things by manipulating the facts or the environment (such as gas lighting)



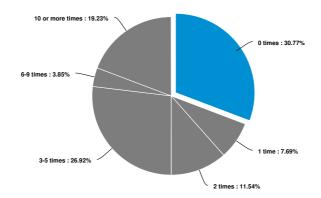
| Answer | Count | Percent | 20% | 40% | 60% | 80% | 100% |
|--------|-------|---------|-----|-----|-----|-----|------|
| Yes | 21 | 10.55% | | | | | |
| No | 178 | 89.45% | | | | | |
| Total | 199 | 100% | | | | | |



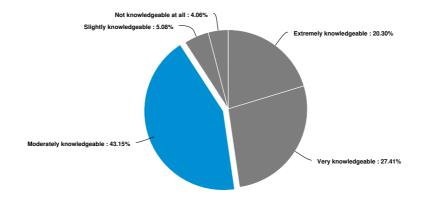
| Answer | Count | Percent | 20% | 40% | 60% | 80% | 100% |
|--------|-------|---------|-----|-----|-----|-----|------|
| Yes | 2 | 8% | | | | | |
| No | 23 | 92% | | | | | |
| Total | 25 | 100% | | | | | |



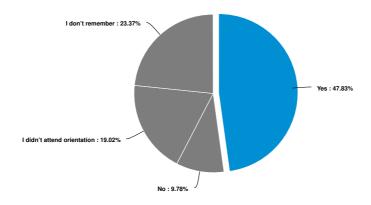
| Answer | Count | Percent | 20% | 40% | 60% | 80% | 100% |
|--------|-------|---------|-----|-----|-----|-----|------|
| Yes | 2 | 8% | | | | | |
| No | 23 | 92% | | | | | |
| Total | 25 | 100% | | | | | |



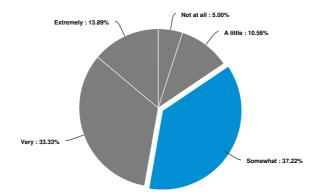
| Answer | Count | Percent | 20% | 40% | 60% | 80% | 100% |
|------------------|-------|---------|-----|-----|-----|-----|------|
| 0 times | 8 | 30.77% | | | | | |
| 1 time | 2 | 7.69% | | | | | |
| 2 times | 3 | 11.54% | - | | | | |
| 3-5 times | 7 | 26.92% | | | | | |
| 6-9 times | 1 | 3.85% | | | | | |
| 10 or more times | 5 | 19.23% | | | | | |
| Total | 26 | 100% | | | | | |



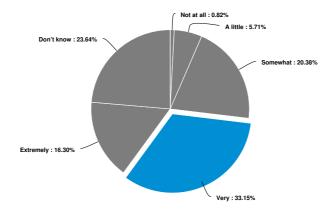
| Answer | Count | Percent | 20% | 40% | 60% | 80% | 100% |
|--------------------------|-------|---------|-----|-----|-----|-----|------|
| Extremely knowledgeable | 40 | 20.3% | | | | | |
| Very knowledgeable | 54 | 27.41% | | | | | |
| Moderately knowledgeable | 85 | 43.15% | | | | | |
| Slightly knowledgeable | 10 | 5.08% | | | | | |
| Not knowledgeable at all | 8 | 4.06% | | | | | |
| Total | 197 | 100% | | | | | |



| Answer | Count | Percent | 20% | 40% | 60% | 80% | 100% |
|-----------------------------|-------|---------|-----|-----|-----|-----|------|
| Yes | 176 | 47.83% | | | | | |
| No | 36 | 9.78% | - | | | | |
| I didn't attend orientation | 70 | 19.02% | | | | | |
| I don't remember | 86 | 23.37% | | | | | |
| Total | 368 | 100% | | | | | |

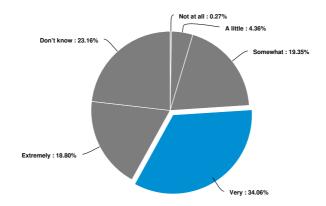


| Answer | Count | Percent | 20% | 40% | 60% | 80% | 100% |
|------------|-------|---------|-----|-----|-----|-----|------|
| Not at all | 18 | 5% | | | | | |
| A little | 38 | 10.56% | ı | | | | |
| Somewhat | 134 | 37.22% | | | | | |
| Very | 120 | 33.33% | | | | | |
| Extremely | 50 | 13.89% | | | | | |
| Total | 360 | 100% | | | | | |



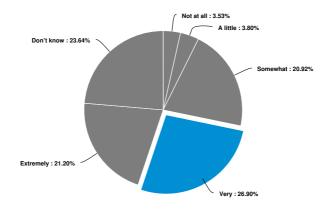
| Answer | Count | Percent | 20% | 40% | 60% | 80% | 100% |
|------------|-------|---------|-----|-----|-----|-----|------|
| Not at all | 3 | 0.82% | | | | | |
| A little | 21 | 5.71% | | | | | |
| Somewhat | 75 | 20.38% | | | | | |
| Very | 122 | 33.15% | | | | | |
| Extremely | 60 | 16.3% | | | | | |
| Don't know | 87 | 23.64% | | | | | |
| Total | 368 | 100% | | | | | |

If you were to report a sexual assault or sexual harassment to an official at UOG, how likely is it that campus officials would treat you sensitively and respectfully?



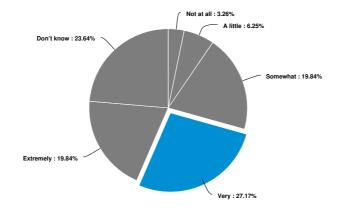
| Answer | Count | Percent | 20% | 40% | 60% | 80% | 100% |
|------------|-------|---------|-----|-----|-----|-----|------|
| Not at all | 1 | 0.27% | | | | | |
| A little | 16 | 4.36% | | | | | |
| Somewhat | 71 | 19.35% | | | | | |
| Very | 125 | 34.06% | | | | | |
| Extremely | 69 | 18.8% | | | | | |
| Don't know | 85 | 23.16% | | | | | |
| Total | 367 | 100% | | | | | |

If you were to report a sexual assault or sexual harassment to an official at UOG, how likely is it that campus officials would protect your privacy?



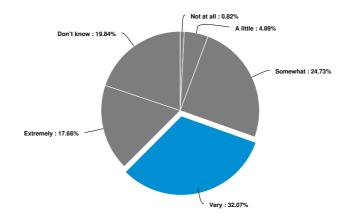
| Answer | Count | Percent | 20% | 40% | 60% | 80% | 100% |
|------------|-------|---------|-----|-----|-----|-----|------|
| Not at all | 13 | 3.53% | | | | | |
| A little | 14 | 3.8% | | | | | |
| Somewhat | 77 | 20.92% | | | | | |
| Very | 99 | 26.9% | | | | | |
| Extremely | 78 | 21.2% | | | | | |
| Don't know | 87 | 23.64% | | | | | |
| Total | 368 | 100% | | | | | |

If you were to report a sexual assault or sexual harassment to an official at UOG, how likely is it that campus officials would protect your safety?

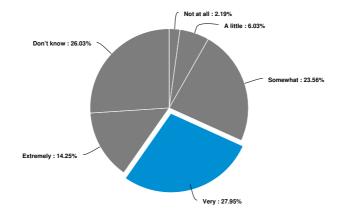


| Answer | Count | Percent | 20% | 40% | 60% | 80% | 100% |
|------------|-------|---------|-----|-----|-----|-----|------|
| Not at all | 12 | 3.26% | | | | | |
| A little | 23 | 6.25% | | | | | |
| Somewhat | 73 | 19.84% | | | | | |
| Very | 100 | 27.17% | | | | | |
| Extremely | 73 | 19.84% | | | | | |
| Don't know | 87 | 23.64% | | | | | |
| Total | 368 | 100% | | | | | |

If you were to report a sexual assault or sexual harassment to an official at UOG, how likely is it that campus officials would be competent to advise on a range of options that can be taken? Example of options include: Confidential resources Help Services University and adjudication procedures Disciplinary actions against offender(s) Legal services

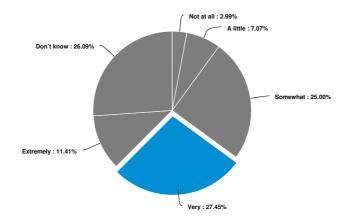


| Answer | Count | Percent | 20% | 40% | 60% | 80% | 100% |
|------------|-------|---------|-----|-----|-----|-----|------|
| Not at all | 3 | 0.82% | | | | | |
| A little | 18 | 4.89% | | | | | |
| Somewhat | 91 | 24.73% | | | | | |
| Very | 118 | 32.07% | | | | | |
| Extremely | 65 | 17.66% | | | | | |
| Don't know | 73 | 19.84% | | | | | |
| Total | 368 | 100% | | | | | |



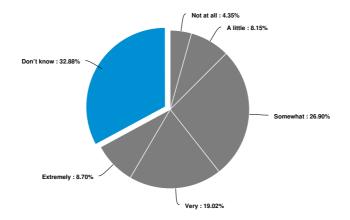
| Answer | Count | Percent | 20% | 40% | 60% | 80% | 100% |
|------------|-------|---------|-----|-----|-----|-----|------|
| Not at all | 8 | 2.19% | | | | | |
| A little | 22 | 6.03% | | | | | |
| Somewhat | 86 | 23.56% | | | | | |
| Very | 102 | 27.95% | | | | | |
| Extremely | 52 | 14.25% | | | | | |
| Don't know | 95 | 26.03% | | | | | |
| Total | 365 | 100% | | | | | |

If you were to report a sexual assault or sexual harassment to an official at UOG, how likely is it that campus officials would take action against the offender(s)?



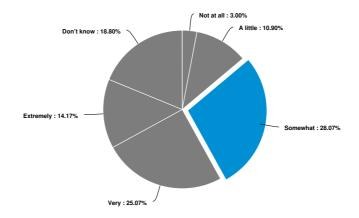
| Answer | Count | Percent | 20% | 40% | 60% | 80% | 100% |
|------------|-------|---------|-----|-----|-----|-----|------|
| Not at all | 11 | 2.99% | | | | | |
| A little | 26 | 7.07% | | | | | |
| Somewhat | 92 | 25% | | | | | |
| Very | 101 | 27.45% | | | | | |
| Extremely | 42 | 11.41% | | | | | |
| Don't know | 96 | 26.09% | | | | | |
| Total | 368 | 100% | | | | | |

If you were to report a sexual assault or sexual harassment to an official at UOG, how likely is it that the alleged offender(s) and/or their associates would retaliate against you? Retaliation includes but not limited to student against student or faculty/teaching assistant against student.

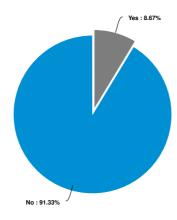


| Answer | Count | Percent | 20% | 40% | 60% | 80% | 100% |
|------------|-------|---------|-----|-----|-----|-----|------|
| Not at all | 16 | 4.35% | | | | | |
| A little | 30 | 8.15% | I | | | | |
| Somewhat | 99 | 26.9% | | | | | |
| Very | 70 | 19.02% | | | | | |
| Extremely | 32 | 8.7% | I | | | | |
| Don't know | 121 | 32.88% | | | | | |
| Total | 368 | 100% | | | | | |

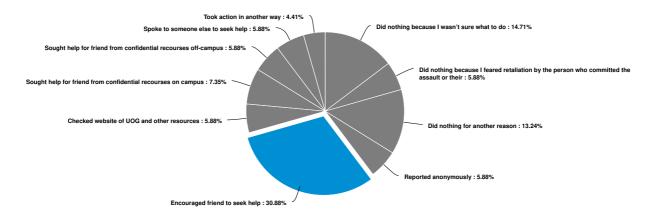
Recent state law requires that faculty members report sexual assault or sexual harassment allegations to a Title IX Coordinator. If you were to disclose sexual assault or sexual harassment to anyone, how likely is it that you will consider reporting to UOG faculty members?



| Answer | Count | Percent | 20% | 40% | 60% | 80% | 100% |
|------------|-------|---------|-----|-----|-----|-----|------|
| Not at all | 11 | 3% | | | | | |
| A little | 40 | 10.9% | | | | | |
| Somewhat | 103 | 28.07% | | | | | |
| Very | 92 | 25.07% | | | | | |
| Extremely | 52 | 14.17% | | | | | |
| Don't know | 69 | 18.8% | | | | | |
| Total | 367 | 100% | | | | | |

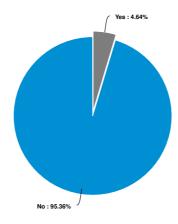


| Answer | Count | Percent | 20% | 40% | 60% | 80% | 100% |
|--------|-------|---------|-----|-----|-----|-----|------|
| Yes | 32 | 8.67% | | | | | |
| No | 337 | 91.33% | | | | | |
| Total | 369 | 100% | | | | | |

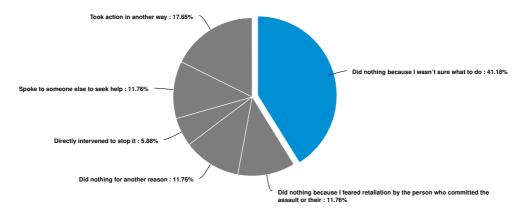


| Answer | Count | Percent | 20% | 40% | 60% | 80% | 100% |
|--|-------|---------|-----|-----|-----|-----|------|
| Did nothing because I wasn't sure what to do | 10 | 14.71% | | | | | |
| Did nothing because I feared retaliation by the person who committed the assault or their family, friends, or colleagues | 4 | 5.88% | | | | | |
| Did nothing for another reason | 9 | 13.24% | | | | | |
| Reported anonymously | 4 | 5.88% | | | | | |
| Encouraged friend to seek help | 21 | 30.88% | | | | | |
| Checked website of UOG and other resources | 4 | 5.88% | | | | | |
| Sought help for friend from confidential recourses on campus | 5 | 7.35% | | | | | |
| Sought help for friend from confidential recourses off- campus | 4 | 5.88% | | | | | |
| Spoke to someone else to seek help | 4 | 5.88% | | | | | |
| Took action in another way | 3 | 4.41% | | | | | |
| Total | 68 | 100% | | | | | |

At any time while enrolled/working at UOG, have you seen someone you thought had too much alcohol heading off for what looked like a sexual encounter?

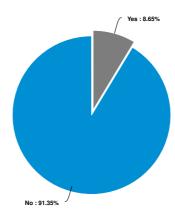


| Answer | Count | Percent | 20% | 40% | 60% | 80% | 100% |
|--------|-------|---------|-----|-----|-----|-----|------|
| Yes | 17 | 4.64% | | | | | |
| No | 349 | 95.36% | | | | | |
| Total | 366 | 100% | | | | | |

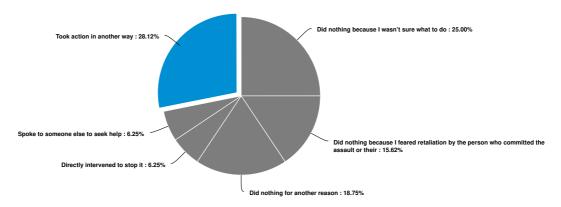


| Answer | Count | Percent | 20% | 40% | 60% | 80% | 100% |
|--|-------|---------|-----|-----|-----|-----|------|
| Did nothing because I wasn't sure what to do | 7 | 41.18% | | | | | |
| Did nothing because I feared retaliation by the person who committed the assault or their family, friends, or colleagues | 2 | 11.76% | _ | | | | |
| Did nothing for another reason | 2 | 11.76% | | | | | |
| Directly intervened to stop it | 1 | 5.88% | | | | | |
| Spoke to someone else to seek help | 2 | 11.76% | | | | | |
| Took action in another way | 3 | 17.65% | | | | | |
| Total | 17 | 100% | | | | | |

At any time while enrolled/working at UOG, have you seen or heard someone was acting in a sexually violent or harassing way towards someone else? Examples include Showing or displaying sexual images to someone or a group of people without their prior consentDiscussing sexual experiences or fantasies without regard for the comfort of others in earshotTouching someone's breast, chest, crotch, genitals, groin or buttocks without prior consentGrabbing, groping or rubbing someone in a sexual way, even if the touching is over their clothes

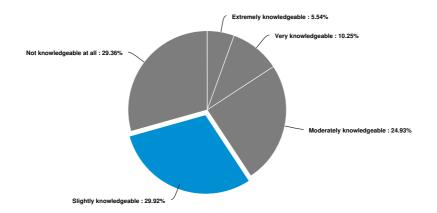


| Answer | Count | Percent | 20% | 40% | 60% | 80% | 100% |
|--------|-------|---------|-----|-----|-----|-----|------|
| Yes | 32 | 8.65% | | | | | |
| No | 338 | 91.35% | | | | | |
| Total | 370 | 100% | | | | | |

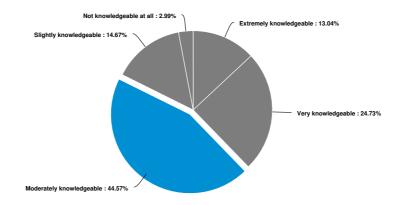


| Answer | Count | Percent | 20% | 40% | 60% | 80% | 100% |
|--|-------|---------|-----|-----|-----|-----|------|
| Did nothing because I wasn't sure what to do | 8 | 25% | | | | | |
| Did nothing because I feared retaliation by the person who committed the assault or their family, friends, or colleagues | 5 | 15.62% | | | | | |
| Did nothing for another reason | 6 | 18.75% | | | | | |
| Directly intervened to stop it | 2 | 6.25% | | | | | |
| Spoke to someone else to seek help | 2 | 6.25% | | | | | |
| Took action in another way | 9 | 28.12% | | | | | |
| Total | 32 | 100% | | | | | |

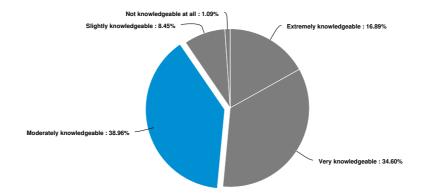
In general, how knowledgeable are you about Title IX federal law and the protections it offers.



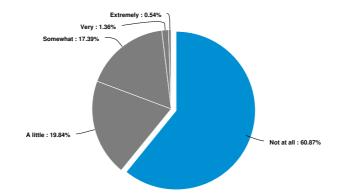
| Answer | Count | Percent | 20% | 40% | 60% | 80% | 100% |
|--------------------------|-------|---------|-----|-----|-----|-----|------|
| Extremely knowledgeable | 20 | 5.54% | | | | | |
| Very knowledgeable | 37 | 10.25% | _ | | | | |
| Moderately knowledgeable | 90 | 24.93% | | | | | |
| Slightly knowledgeable | 108 | 29.92% | | | | | |
| Not knowledgeable at all | 106 | 29.36% | | | | | |
| Total | 361 | 100% | | | | | |



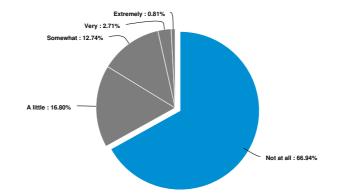
| Answer | Count | Percent | 20% | 40% | 60% | 80% | 100% |
|--------------------------|-------|---------|-----|-----|-----|-----|------|
| Extremely knowledgeable | 48 | 13.04% | | | | | |
| Very knowledgeable | 91 | 24.73% | | | | | |
| Moderately knowledgeable | 164 | 44.57% | | | | | |
| Slightly knowledgeable | 54 | 14.67% | | | | | |
| Not knowledgeable at all | 11 | 2.99% | | | | | |
| Total | 368 | 100% | | | | | |



| Answer | Count | Percent | 20% | 40% | 60% | 80% | 100% |
|--------------------------|-------|---------|-----|-----|-----|-----|------|
| Extremely knowledgeable | 62 | 16.89% | | | | | |
| Very knowledgeable | 127 | 34.6% | | | | | |
| Moderately knowledgeable | 143 | 38.96% | | | | | |
| Slightly knowledgeable | 31 | 8.45% | ı | | | | |
| Not knowledgeable at all | 4 | 1.09% | | | | | |
| Total | 367 | 100% | | | | | |



| Answer | Count | Percent | 20% | 40% | 60% | 80% | 100% |
|------------|-------|---------|-----|-----|-----|-----|------|
| Not at all | 224 | 60.87% | | | | | |
| A little | 73 | 19.84% | | | | | |
| Somewhat | 64 | 17.39% | | | | | |
| Very | 5 | 1.36% | | | | | |
| Extremely | 2 | 0.54% | | | | | |
| Total | 368 | 100% | | | | | |



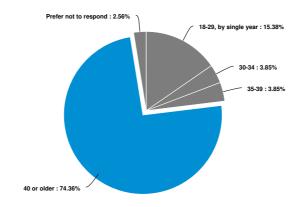
| Answer | Count | Percent | 20% | 40% | 60% | 80% | 100% |
|------------|-------|---------|-----|-----|-----|-----|------|
| Not at all | 247 | 66.94% | | | | | |
| A little | 62 | 16.8% | | | | | |
| Somewhat | 47 | 12.74% | | | | | |
| Very | 10 | 2.71% | | | | | |
| Extremely | 3 | 0.81% | | | | | |
| Total | 369 | 100% | | | | | |

APPENDIX C

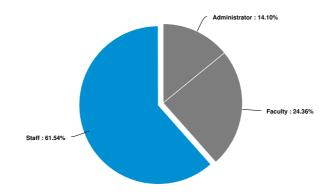
FULL REPORT OF RESULTS
(EMPLOYEE RESPONSES)

2020 Campus Climate Survey Faculty, Staff, & Administrator Responses

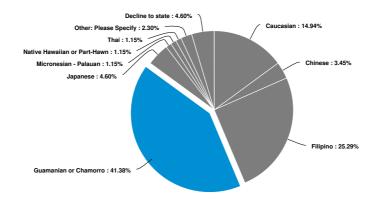




| Answer | Count | Percent | 20% | 40% | 60% | 80% | 100% |
|-----------------------|-------|---------|-----|-----|-----|-----|------|
| Under 18 | 0 | 0% | | | | | |
| 18-29, by single year | 12 | 15.38% | _ | | | | |
| 30-34 | 3 | 3.85% | | | | | |
| 35-39 | 3 | 3.85% | | | | | |
| 40 or older | 58 | 74.36% | | | | | |
| Prefer not to respond | 2 | 2.56% | | | | | |
| Total | 78 | 100% | | | | | |



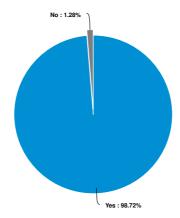
| Answer | Count | Percent | 20% | 40% | 60% | 80% | 100% |
|----------------------------|-------|---------|-----|-----|-----|-----|------|
| Undergraduate Student | 0 | 0% | | | | | |
| Graduate Student | 0 | 0% | | | | | |
| Non-Degree Seeking Student | 0 | 0% | | | | | |
| Administrator | 11 | 14.1% | | | | | |
| Faculty | 19 | 24.36% | | | | | |
| Staff | 48 | 61.54% | | | | | |
| Total | 78 | 100% | | | | | |



| Answer | Count | Percent | 20% | 40% | 60% | 80% | 100% |
|-----------------------------------|-------|---------|-----|-----|-----|-----|------|
| African American or Black | 0 | 0% | | | | | |
| American Indian or Alaskan Native | 0 | 0% | | | | | |
| Asian Indian | 0 | 0% | | | | | |
| Caucasian | 13 | 14.94% | | | | | |
| Chinese | 3 | 3.45% | | | | | |
| Filipino | 22 | 25.29% | | | | | |
| Guamanian or Chamorro | 36 | 41.38% | | | | | |
| Hispanic | 0 | 0% | | | | | |
| Japanese | 4 | 4.6% | | | | | |
| Korean | 0 | 0% | | | | | |
| Laotian | 0 | 0% | | | | | |
| Micronesian - Chuukese | 0 | 0% | | | | | |
| Micronesian - Kosraen | 0 | 0% | | | | | |
| Micronesian - Palauan | 1 | 1.15% | | | | | |
| Micronesian - Ponapean | 0 | 0% | | | | | |
| Micronesian - Yapese | 0 | 0% | | | | | |
| Native Hawaiian or Part-Hawn | 1 | 1.15% | | | | | |
| Samoan | 0 | 0% | | | | | |
| Thai | 1 | 1.15% | | | | | |
| Tongan | 0 | 0% | | | | | |
| Vietnamese | 0 | 0% | | | | | |
| Other: Please Specify | 2 | 2.3% | | | | | |
| Decline to state | 4 | 4.6% | | | | | |
| otal | 87 | 100% | | | | | |

12/08/2020 37622410 [Other: Please Specify] Hongkonger

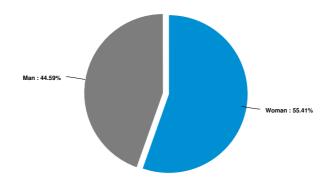
12/07/2020 37549264 [Other: Please Specify] Chamorro



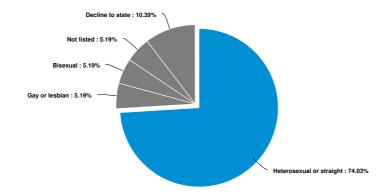
| Answer | Count | Percent | 20% | 40% | 60% | 80% | 100% |
|--------|-------|---------|-----|-----|-----|-----|------|
| Yes | 77 | 98.72% | | | | | |
| No | 1 | 1.28% | | | | | |
| Total | 78 | 100% | | | | | |

Which country are you a citizen of? 12/18/2020 37942405 U.S. 12/16/2020 37874517 philippines 12/15/2020 37840970 US 12/14/2020 37820188 Japan 12/14/2020 37815838 Guam 12/14/2020 37812350 US 12/14/2020 37812346 America 12/14/2020 37809651 Guam 12/11/2020 37747155 Philippines 12/11/2020 37747152 GUAM 12/11/2020 37746979 US 12/11/2020 37746882 Guam 12/11/2020 37746746 Guam 12/11/2020 37743281 Guam 12/11/2020 37741976 GUAM 12/11/2020 37741807 Guam 12/11/2020 37741474 Guam 12/10/2020 37702503 Guam 12/10/2020 37701938 Guam 12/10/2020 37700933 US 12/09/2020 37665060 Guam 12/09/2020 37642886 USA 12/08/2020 37622410 Hong Kong 12/08/2020 37611705 USA 12/08/2020 37610575 USA / Guam 12/08/2020 37604051 USA 12/08/2020 37592112 Guam 12/07/2020 37563940 USA 12/07/2020 37556878 USA 12/07/2020 37556309 N/A 12/07/2020 37554911 U.S. 12/07/2020 37552748 usa 12/07/2020 37552079 Guam 12/07/2020 37552047 Guam 12/07/2020 37551423 Guam 12/07/2020 37551294 US 12/07/2020 37551171 GUAM 12/07/2020 37550989 Guam 12/07/2020 37550515 USA 12/07/2020 37550442 United States (U.S. Citizen) 12/07/2020 37550363 US 12/07/2020 37550240 USA 12/07/2020 37550188 US 12/07/2020 37549753 Guam

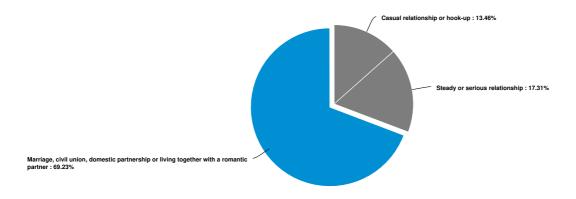
12/07/2020 37549695 Guam 12/07/2020 37549648 USA 12/07/2020 37549517 US 12/07/2020 37549264 USA 12/07/2020 37549165 USA 12/07/2020 37549100 USA 12/07/2020 37548965 United States of America - GUAM 12/07/2020 37548584 Guam 12/07/2020 37548558 USA 12/07/2020 37548364 US 12/07/2020 37548182 USA 12/07/2020 37548049 United States 12/07/2020 37548000 USA 12/07/2020 37547864 USA 12/07/2020 37547766 Guam 12/07/2020 37547599 USA 12/07/2020 37547576 Palau 12/07/2020 37547568 USA 12/07/2020 37547550 US 12/07/2020 37547538 United States 12/07/2020 37547533 US 12/07/2020 37547529 US 12/07/2020 37547517 US 12/07/2020 37547514 US 12/02/2020 37381201 U.S. 12/02/2020 37379378 USA



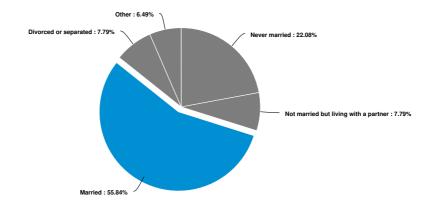
| Answer | Count | Percent | 20% | 40% | 60% | 80% | 100% |
|--------------------------------------|-------|---------|-----|-----|-----|-----|------|
| Woman | 41 | 55.41% | | | | | |
| Man | 33 | 44.59% | | | | | |
| Transgender woman | 0 | 0% | | | | | |
| Transgender man | 0 | 0% | | | | | |
| Genderqueer or gender non-conforming | 0 | 0% | | | | | |
| Questioning | 0 | 0% | | | | | |
| Not listed | 0 | 0% | | | | | |
| Total | 74 | 100% | | | | | |



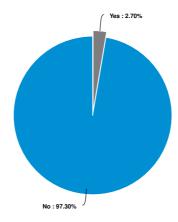
| Answer | Count | Percent | 20% | 40% | 60% | 80% | 100% |
|--------------------------|-------|---------|-----|-----|-----|-----|------|
| Heterosexual or straight | 57 | 74.03% | | | | | |
| Gay or lesbian | 4 | 5.19% | | | | | |
| Bisexual | 4 | 5.19% | | | | | |
| Asexual | 0 | 0% | | | | | |
| Questioning | 0 | 0% | | | | | |
| Not listed | 4 | 5.19% | | | | | |
| Decline to state | 8 | 10.39% | | | | | |
| Total | 77 | 100% | | | | | |



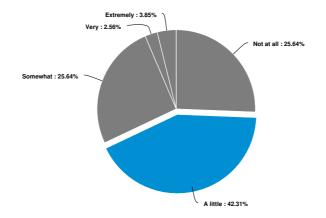
| Answer | Count | Percent | 20% | 40% | 60% | 80% | 100% |
|--|-------|---------|-----|-----|-----|-----|------|
| Casual relationship or hook-up | 7 | 13.46% | | | | | |
| Steady or serious relationship | 9 | 17.31% | | | | | |
| Marriage, civil union, domestic partnership or living together with a romantic partner | 36 | 69.23% | | | | | |
| Total | 52 | 100% | | | | | |



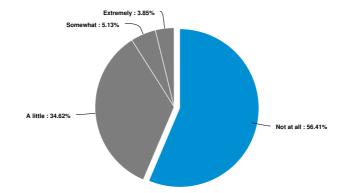
| Answer | Count | Percent | 20% | 40% | 60% | 80% | 100% |
|---------------------------------------|-------|---------|-----|-----|-----|-----|------|
| Never married | 17 | 22.08% | | | | | |
| Not married but living with a partner | 6 | 7.79% | | | | | |
| Married | 43 | 55.84% | | | | | |
| Divorced or separated | 6 | 7.79% | | | | | |
| Other | 5 | 6.49% | | | | | |
| Total | 77 | 100% | | | | | |



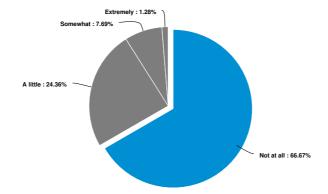
| Answer | Count | Percent | 20% | 40% | 60% | 80% | 100% |
|--------|-------|---------|-----|-----|-----|-----|------|
| Yes | 2 | 2.7% | | | | | |
| No | 72 | 97.3% | | | | | |
| Total | 74 | 100% | | | | | |



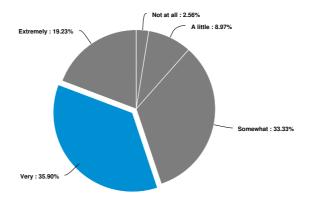
| Answer | Count | Percent | 20% | 40% | 60% | 80% | 100% |
|------------|-------|---------|-----|-----|-----|-----|------|
| Not at all | 20 | 25.64% | | | | | |
| A little | 33 | 42.31% | | | | | |
| Somewhat | 20 | 25.64% | | | | | |
| Very | 2 | 2.56% | | | | | |
| Extremely | 3 | 3.85% | | | | | |
| Total | 78 | 100% | | | | | |



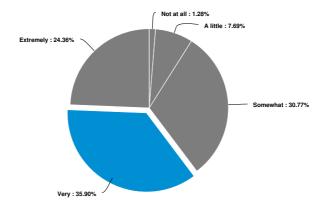
| Answer | Count | Percent | 20% | 40% | 60% | 80% | 100% |
|------------|-------|---------|-----|-----|-----|-----|------|
| Not at all | 44 | 56.41% | | | | | |
| A little | 27 | 34.62% | | | | | |
| Somewhat | 4 | 5.13% | | | | | |
| Very | 0 | 0% | | | | | |
| Extremely | 3 | 3.85% | | | | | |
| Total | 78 | 100% | | | | | |



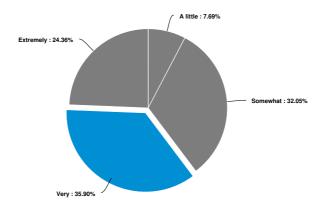
| Answer | Count | Percent | 20% | 40% | 60% | 80% | 100% |
|------------|-------|---------|-----|-----|-----|-----|------|
| Not at all | 52 | 66.67% | | | | | |
| A little | 19 | 24.36% | | | | | |
| Somewhat | 6 | 7.69% | | | | | |
| Very | 0 | 0% | | | | | |
| Extremely | 1 | 1.28% | | | | | |
| Total | 78 | 100% | | | | | |



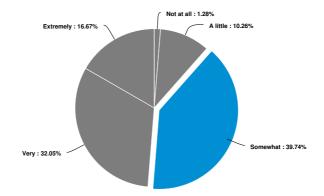
| Answer | Count | Percent | 20% | 40% | 60% | 80% | 100% |
|------------|-------|---------|-----|-----|-----|-----|------|
| Not at all | 2 | 2.56% | | | | | |
| A little | 7 | 8.97% | | | | | |
| Somewhat | 26 | 33.33% | | - | | | |
| Very | 28 | 35.9% | | | | | |
| Extremely | 15 | 19.23% | | | | | |
| Total | 78 | 100% | | | | | |



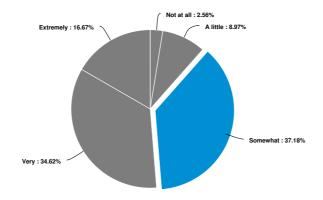
| Answer | Count | Percent | 20% | 40% | 60% | 80% | 100% |
|------------|-------|---------|-----|-----|-----|-----|------|
| Not at all | 1 | 1.28% | | | | | |
| A little | 6 | 7.69% | | | | | |
| Somewhat | 24 | 30.77% | | | | | |
| Very | 28 | 35.9% | | | | | |
| Extremely | 19 | 24.36% | | | | | |
| Total | 78 | 100% | | | | | |



| Answer | Count | Percent | 20% | 40% | 60% | 80% | 100% |
|------------|-------|---------|-----|-----|-----|-----|------|
| Not at all | 0 | 0% | | | | | |
| A little | 6 | 7.69% | | | | | |
| Somewhat | 25 | 32.05% | | | | | |
| Very | 28 | 35.9% | | | | | |
| Extremely | 19 | 24.36% | | | | | |
| Total | 78 | 100% | | | | | |

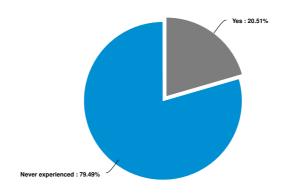


| Answer | Count | Percent | 20% | 40% | 60% | 80% | 100% |
|------------|-------|---------|-----|-----|-----|-----|------|
| Not at all | 1 | 1.28% | | | | | |
| A little | 8 | 10.26% | | | | | |
| Somewhat | 31 | 39.74% | | | | | |
| Very | 25 | 32.05% | | | | | |
| Extremely | 13 | 16.67% | | | | | |
| Total | 78 | 100% | | | | | |



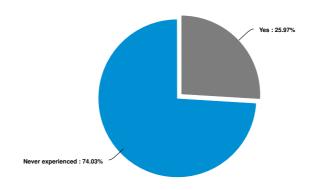
| Answer | Count | Percent | 20% | 40% | 60% | 80% | 100% |
|------------|-------|---------|-----|-----|-----|-----|------|
| Not at all | 2 | 2.56% | | | | | |
| A little | 7 | 8.97% | | | | | |
| Somewhat | 29 | 37.18% | | | | | |
| Very | 27 | 34.62% | | | | | |
| Extremely | 13 | 16.67% | | | | | |
| Total | 78 | 100% | | | | | |

At any time while enrolled/working at UOG, has a student, or someone employed by or otherwise associated with UOG made sexual remarks or told jokes or stories to you that were insulting or offensive?



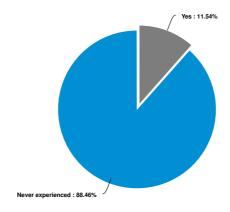
| Answer | Count | Percent | 20% | 40% | 60% | 80% | 100% |
|-------------------|-------|---------|-----|-----|-----|-----|------|
| Yes | 16 | 20.51% | | | | | |
| Never experienced | 62 | 79.49% | | | | | |
| Total | 78 | 100% | | | | | |

At any time while enrolled/working at UOG, has a student, or someone employed by or otherwise associated with UOG made inappropriate or offensive comments about your or someone else's body, appearance or sexual activities?



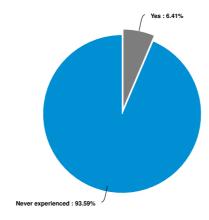
| Answer | Count | Percent | 20% | 40% | 60% | 80% | 100% |
|-------------------|-------|---------|-----|-----|-----|-----|------|
| Yes | 20 | 25.97% | | | | | |
| Never experienced | 57 | 74.03% | | | | | |
| Total | 77 | 100% | | | | | |

At any time while enrolled/working at UOG, has a student, or someone employed by or otherwise associated with UOG said crude or gross sexual things to you or tried to get you to talk about sexual matters when you didn't want to?



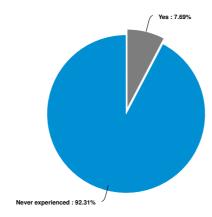
| Answer | Count | Percent | 20% | 40% | 60% | 80% | 100% |
|-------------------|-------|---------|-----|-----|-----|-----|------|
| Yes | 9 | 11.54% | | | | | |
| Never experienced | 69 | 88.46% | | | | | |
| Total | 78 | 100% | | | | | |

At any time while enrolled/working at UOG, has a student, or someone employed by or otherwise associated with UOG emailed, texted, tweeted, phoned, instant messaged, or posted on social media offensive sexual remarks, jokes, stories, pictures or videos to you that you didn't want?



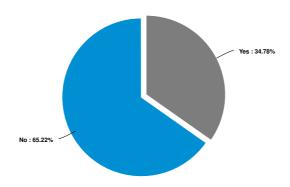
| Answer | Count | Percent | 20% | 40% | 60% | 80% | 100% |
|-------------------|-------|---------|-----|-----|-----|-----|------|
| Yes | 5 | 6.41% | | | | | |
| Never experienced | 73 | 93.59% | | | | | |
| Total | 78 | 100% | | | | | |

At any time while enrolled/working at UOG, has a student, or someone employed by or otherwise associated with UOG continued to ask you to go out, get dinner, have drinks, socialize in other ways, or have sex even though you said no?

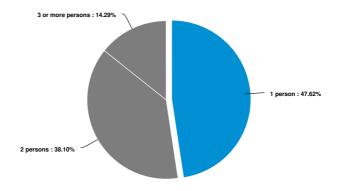


| Answer | Count | Percent | 20% | 40% | 60% | 80% | 100% |
|-------------------|-------|---------|-----|-----|-----|-----|------|
| Yes | 6 | 7.69% | | | | | |
| Never experienced | 72 | 92.31% | | | | | |
| Total | 78 | 100% | | | | | |

Did any of the incidents affect you in any of the following ways:Interfered with your academic or professional performance,Interfered with your participation in an academic program,Interfered with your interaction with professors, other students or others for academic purposes,Interfered with your attendance on campus, orCreated an intimidating, hostile or offensive social, academic or work environment

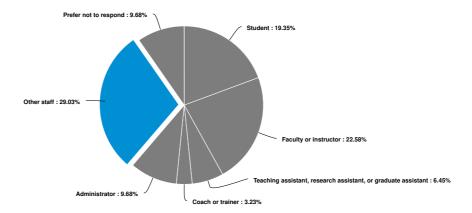


| Answer | Count | Percent | 20% | 40% | 60% | 80% | 100% |
|--------|-------|---------|-----|-----|-----|-----|------|
| Yes | 8 | 34.78% | | | | | |
| No | 15 | 65.22% | | | | | |
| Total | 23 | 100% | | | | | |

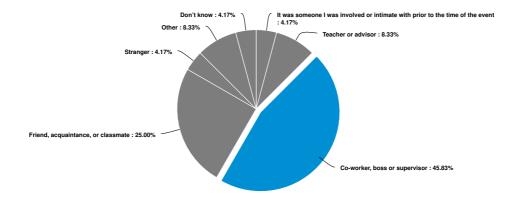


| Answer | Count | Percent | 20% | 40% | 60% | 80% | 100% |
|-------------------|-------|---------|-----|-----|-----|-----|------|
| 1 person | 10 | 47.62% | | | I | | |
| 2 persons | 8 | 38.1% | | | | | |
| 3 or more persons | 3 | 14.29% | | | | | |
| Total | 21 | 100% | | | | | |

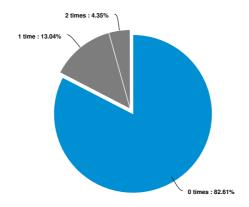
How (was the person/were the persons) who behaved (this way/these ways) associated with UOG? (Mark all that apply)



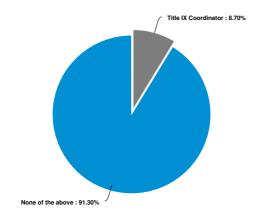
| Answer | Count | Percent | 20% | 40% | 60% | 80% | 100% |
|--|-------|---------|-----|-----|-----|-----|------|
| Student | 6 | 19.35% | | | | | |
| Faculty or instructor | 7 | 22.58% | | | | | |
| Teaching assistant, research assistant, or graduate assistant | 2 | 6.45% | | | | | |
| Coach or trainer | 1 | 3.23% | | | | | |
| Administrator | 3 | 9.68% | | | | | |
| Other staff | 9 | 29.03% | | 1 | | | |
| Other person associated with a university program (ex. internship, study abroad) | 0 | 0% | | | | | |
| The person was not associated with UOG | 0 | 0% | | | | | |
| Don't know association with UOG | 0 | 0% | | | | | |
| Prefer not to respond | 3 | 9.68% | | | | | |
| Total | 31 | 100% | | | | | |



| Answer | Count | Percent | 20% | 40% | 60% | 80% | 100% |
|---|-------|---------|-----|-----|-----|-----|------|
| It was someone I was involved or intimate with at the time of the event | 0 | 0% | | | | | |
| It was someone I was involved or intimate with prior to the time of the event | 1 | 4.17% | | | | | |
| Teacher or advisor | 2 | 8.33% | | | | | |
| Co-worker, boss or supervisor | 11 | 45.83% | | | | | |
| Friend, acquaintance, or classmate | 6 | 25% | | | | | |
| Stranger | 1 | 4.17% | | | | | |
| Other | 2 | 8.33% | | | | | |
| Don't know | 1 | 4.17% | | | | | |
| Total | 24 | 100% | | | | | |

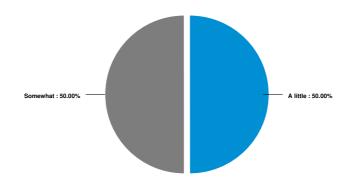


| Answer | Count | Percent | 20% | 40% | 60% | 80% | 100% |
|------------------|-------|---------|-----|-----|-----|-----|------|
| 0 times | 19 | 82.61% | | | | | |
| 1 time | 3 | 13.04% | _ | | | | |
| 2 times | 1 | 4.35% | | | | | |
| 3-5 times | 0 | 0% | | | | | |
| 6-9 times | 0 | 0% | | | | | |
| 10 or more times | 0 | 0% | | | | | |
| Total | 23 | 100% | | | | | |

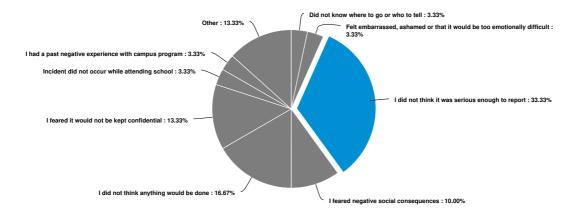


| Answer | Count | Percent | 20% | 40% | 60% | 80% | 100% |
|----------------------------|-------|---------|-----|-----|-----|-----|------|
| Title IX Coordinator | 2 | 8.7% | | | | | |
| ISA Psychological Services | 0 | 0% | | | | | |
| Health Center | 0 | 0% | | | | | |
| None of the above | 21 | 91.3% | | | | | |
| Total | 23 | 100% | | | | | |

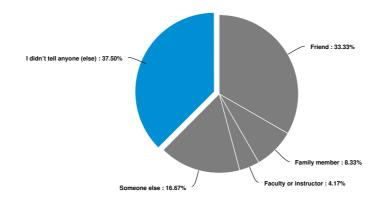
Thinking about the most recent time you contacted them, how useful was the resource you contacted in helping you deal with (this experience/these experiences)?



| Answer | Count | Percent | 20% | 40% | 60% | 80% | 100% |
|------------|-------|---------|-----|-----|-----|-----|------|
| Not at all | 0 | 0% | | | | | |
| A little | 1 | 50% | | | | | |
| Somewhat | 1 | 50% | | | | | |
| Very | 0 | 0% | | | | | |
| Extremely | 0 | 0% | | | | | |
| Total | 2 | 100% | | | | | |

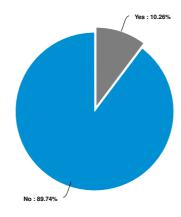


| Answer | Count | Percent | 20% | 40% | 60% | 80% | 100% |
|---|-------|---------|-----|-----|-----|-----|------|
| Did not know where to go or who to tell | 1 | 3.33% | | | | | |
| Felt embarrassed, ashamed or that it would be too emotionally difficult | 1 | 3.33% | | | | | |
| I did not think anyone would believe me | 0 | 0% | | | | | |
| I did not think it was serious enough to report | 10 | 33.33% | | | | | |
| I did not want the person to get into trouble | 0 | 0% | | | | | |
| I feared negative social consequences | 3 | 10% | | | | | |
| I did not think anything would be done | 5 | 16.67% | | | | | |
| I feared it would not be kept confidential | 4 | 13.33% | | | | | |
| Incident was not on campus or associated with the school | 0 | 0% | | | | | |
| Incident did not occur while attending school | 1 | 3.33% | | | | | |
| I had a past negative experience with campus program | 1 | 3.33% | | | | | |
| Other | 4 | 13.33% | | | | | |
| Fotal | 30 | 100% | | | | | |



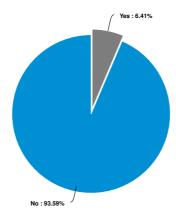
| Answer | Count | Percent | 20% | 40% | 60% | 80% | 100% |
|-----------------------------|-------|---------|-----|-----|-----|-----|------|
| Friend | 8 | 33.33% | | | | | |
| Family member | 2 | 8.33% | | | | | |
| Faculty or instructor | 1 | 4.17% | | | | | |
| Someone else | 4 | 16.67% | | | | | |
| I didn't tell anyone (else) | 9 | 37.5% | | | | | |
| Total | 24 | 100% | | | | | |

At any time while enrolled/working at UOG, has anyone repeatedly (more than once) made unwanted phone calls, spread rumors about you, or sent emails, voice, text or instant messages, or posted messages, pictures or videos on social networking sites in a way that made you afraid for your personal safety or caused you emotional distress?



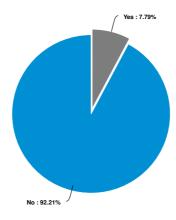
| Answer | Count | Percent | 20% | 40% | 60% | 80% | 100% |
|--------|-------|---------|-----|-----|-----|-----|------|
| Yes | 8 | 10.26% | I | | | | |
| No | 70 | 89.74% | | | | | |
| Total | 78 | 100% | | | | | |

At any time while enrolled/working at UOG, has anyone repeatedly (more than once) showed up somewhere or waited for you when you did not want that person to be there in a way that made you afraid for your personal safety or caused you emotional distress?

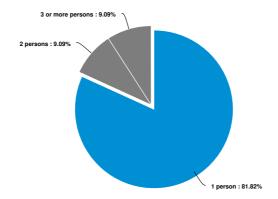


| Answer | Count | Percent | 20% | 40% | 60% | 80% | 100% |
|--------|-------|---------|-----|-----|-----|-----|------|
| Yes | 5 | 6.41% | | | | | |
| No | 73 | 93.59% | | | | | |
| Total | 78 | 100% | | | | | |

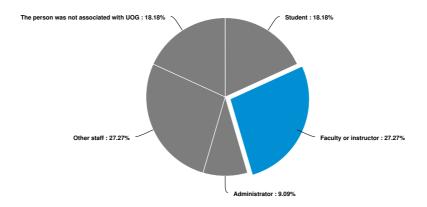
At any time while enrolled/working at UOG, has anyone repeatedly (more than once) spied on, watched or followed you, either in person or using devices or software in a way that made you afraid for your personal safety or caused you emotional distress?



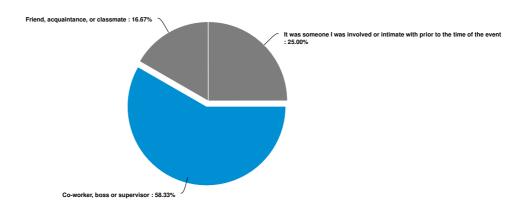
| Answer | Count | Percent | 20% | 40% | 60% | 80% | 100% |
|--------|-------|---------|-----|-----|-----|-----|------|
| Yes | 6 | 7.79% | | | | | |
| No | 71 | 92.21% | | | | | |
| Total | 77 | 100% | | | | | |



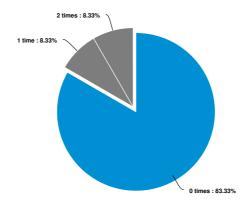
| Answer | Count | Percent | 20% | 40% | 60% | 80% | 100% |
|-------------------|-------|---------|-----|-----|-----|-----|------|
| 1 person | 9 | 81.82% | | | | | |
| 2 persons | 1 | 9.09% | | | | | |
| 3 or more persons | 1 | 9.09% | | | | | |
| Total | 11 | 100% | | | | | |



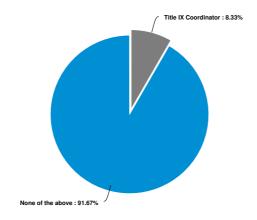
| Answer | Count | Percent | 20% | 40% | 60% | 80% | 100% |
|--|-------|---------|-----|-----|-----|-----|------|
| Student | 2 | 18.18% | | | | | |
| Faculty or instructor | 3 | 27.27% | | | | | |
| Teaching assistant, research assistant, or graduate assistant | 0 | 0% | | | | | |
| Coach or trainer | 0 | 0% | | | | | |
| Administrator | 1 | 9.09% | | | | | |
| Other staff | 3 | 27.27% | | | | | |
| Other person associated with a university program (ex. internship, study abroad) | 0 | 0% | | | | | |
| The person was not associated with UOG | 2 | 18.18% | | | | | |
| Don't know association with UOG | 0 | 0% | | | | | |
| Total | 11 | 100% | | | | | |



| Answer | Count | Percent | 20% | 40% | 60% | 80% | 100% |
|---|-------|---------|-----|-----|-----|-----|------|
| It was someone I was involved or intimate with at the time of the event | 0 | 0% | | | | | |
| It was someone I was involved or intimate with prior to the time of the event | 3 | 25% | | | | | |
| Teacher or advisor | 0 | 0% | | | | | |
| Co-worker, boss or supervisor | 7 | 58.33% | | | | | |
| Friend, acquaintance, or classmate | 2 | 16.67% | | | | | |
| Stranger | 0 | 0% | | | | | |
| Other | 0 | 0% | | | | | |
| Don't know | 0 | 0% | | | | | |
| Total | 12 | 100% | | | | | |

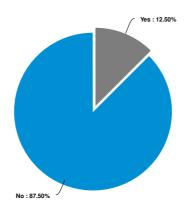


| Answer | Count | Percent | 20% | 40% | 60% | 80% | 100% |
|------------------|-------|---------|-----|-----|-----|-----|------|
| 0 times | 10 | 83.33% | | | | | |
| 1 time | 1 | 8.33% | | | | | |
| 2 times | 1 | 8.33% | | | | | |
| 3-5 times | 0 | 0% | | | | | |
| 6-9 times | 0 | 0% | | | | | |
| 10 or more times | 0 | 0% | | | | | |
| Total | 12 | 100% | | | | | |



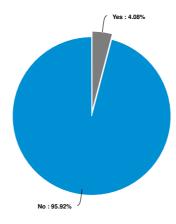
| Answer | Count | Percent | 20% | 40% | 60% | 80% | 100% |
|----------------------------|-------|---------|-----|-----|-----|-----|------|
| Title IX Coordinator | 1 | 8.33% | ı | | | | |
| ISA Psychological Services | 0 | 0% | | | | | |
| Health Center | 0 | 0% | | | | | |
| None of the above | 11 | 91.67% | | | | | |
| Total | 12 | 100% | | | | | |

At any time while enrolled/working at UOG, has a partner controlled or tried to control what you do? Examples include Kept you from going to classes or pursuing your educational goalsMade decisions for you such as what you wear or eat or where you goPrevented you from taking or forced you to take birth controlForced you to get an abortion or controlled your body in other waysControlled your finances, spent your money, or accessed your bank accounts, credit cards, etc. without your permissionControlled if, when or where you work



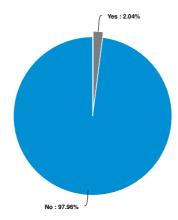
| Answer | Count | Percent | 20% | 40% | 60% | 80% | 100% |
|--------|-------|---------|-----|-----|-----|-----|------|
| Yes | 1 | 12.5% | | | | | |
| No | 7 | 87.5% | | | | | |
| Total | 8 | 100% | | | | | |

At any time while enrolled/working at UOG, has a partner threatened to physically harm you, someone or something you love or themselves? Examples include Threatened you, family, friends, or other loved onesDrove recklessly so that you feel at risk of injury or deathThreatened to harm/kill themselvesThreatened to harm or take your children or your petsDamaged your personal property



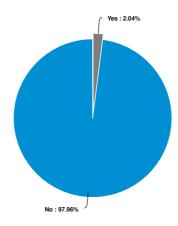
| Answer | Count | Percent | 20% | 40% | 60% | 80% | 100% |
|--------|-------|---------|-----|-----|-----|-----|------|
| Yes | 2 | 4.08% | | | | | |
| No | 47 | 95.92% | | | | | |
| Total | 49 | 100% | | | | | |

At any time while enrolled/working at UOG, has a partner used any kind of physical force against you? Examples include Choked, slapped, punched, pushed, bit, kicked or physically harmed youHit you with something other than a fist (e.g., lamp, chair)Used a weapon against you, or otherwise physically hurt or injured youPrevented you from leaving a room or location



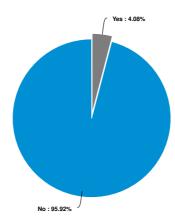
| Answer | Count | Percent | 20% | 40% | 60% | 80% | 100% |
|--------|-------|---------|-----|-----|-----|-----|------|
| Yes | 1 | 2.04% | | | | | |
| No | 48 | 97.96% | | | | | |
| Total | 49 | 100% | | | | | |

At any time while enrolled/working at UOG, has a partner isolated you from or tried to control your relationships or social activities? Examples includeControlled or accessed without your permission your means of communications such as phone calls, text messages, social media, email, or other means of communications with othersDid not allow you to see, talk or visit friends, family or spiritual advisersTold you where you can or cannot goPrevented you from doing things you love

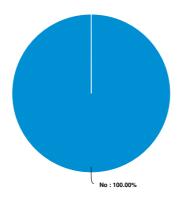


| Answer | Count | Percent | 20% | 40% | 60% | 80% | 100% |
|--------|-------|---------|-----|-----|-----|-----|------|
| Yes | 1 | 2.04% | | | | | |
| No | 48 | 97.96% | | | | | |
| Total | 49 | 100% | | | | | |

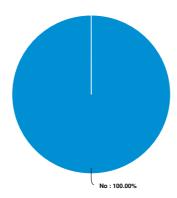
At any time while enrolled/working at UOG, has a partner controlled how others see you or how you see yourself in a manipulating, negative, or harmful way? Examples includeSpread rumors or damaging or hurtful information about you whether orally, through telecommunications or on social mediaThreatened to expose sexual or other confidential information about you without your agreementInsulted or verbally abused youShamed you in publicAccused you of cheatingPlayed mind games, accused you of being crazy or imagining things by manipulating the facts or the environment (such as gas lighting)



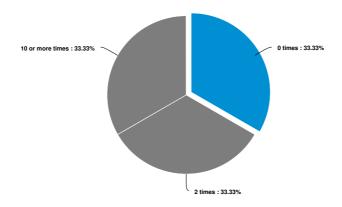
| Answer | Count | Percent | 20% | 40% | 60% | 80% | 100% |
|--------|-------|---------|-----|-----|-----|-----|------|
| Yes | 2 | 4.08% | | | | | |
| No | 47 | 95.92% | | | | | |
| Total | 49 | 100% | | | | | |



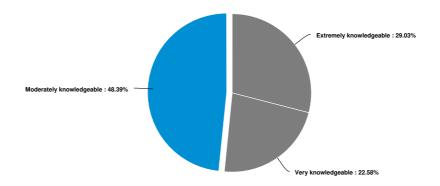
| Answer | Count | Percent | 20% | 40% | 60% | 80% | 100% |
|--------|-------|---------|-----|-----|-----|-----|------|
| Yes | 0 | 0% | | | | | |
| No | 3 | 100% | | | | | |
| Total | 3 | 100% | | | | | |



| Answer | Count | Percent | 20% | 40% | 60% | 80% | 100% |
|--------|-------|---------|-----|-----|-----|-----|------|
| Yes | 0 | 0% | | | | | |
| No | 3 | 100% | | | | | |
| Total | 3 | 100% | | | | | |

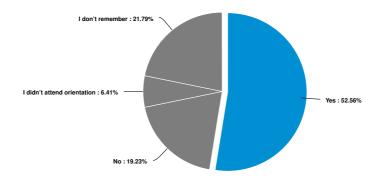


| Answer | Count | Percent | 20% | 40% | 60% | 80% | 100% |
|------------------|-------|---------|-----|-----|-----|-----|------|
| 0 times | 1 | 33.33% | | | | | |
| 1 time | 0 | 0% | | | | | |
| 2 times | 1 | 33.33% | | | | | |
| 3-5 times | 0 | 0% | | | | | |
| 6-9 times | 0 | 0% | | | | | |
| 10 or more times | 1 | 33.33% | | | | | |
| Total | 3 | 100% | | | | | |



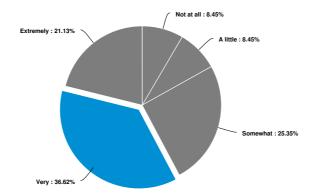
| Answer | Count | Percent | 20% | 40% | 60% | 80% | 100% |
|--------------------------|-------|---------|-----|-----|-----|-----|------|
| Extremely knowledgeable | 9 | 29.03% | | | | | |
| Very knowledgeable | 7 | 22.58% | | | | | |
| Moderately knowledgeable | 15 | 48.39% | | | • | | |
| Slightly knowledgeable | 0 | 0% | | | | | |
| Not knowledgeable at all | 0 | 0% | | | | | |
| Total | 31 | 100% | | | | | |

Think back to the orientation when you first came to UOG. Did that orientation include a training or information session about sexual assault or sexual harassment?

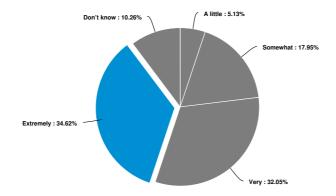


| Answer | Count | Percent | 20% | 40% | 60% | 80% | 100% |
|-----------------------------|-------|---------|-----|-----|-----|-----|------|
| Yes | 41 | 52.56% | | | | | |
| No | 15 | 19.23% | | | | | |
| I didn't attend orientation | 5 | 6.41% | | | | | |
| I don't remember | 17 | 21.79% | | | | | |
| Total | 78 | 100% | | | | | |

Overall, how useful was the training in knowing where to go for help if you or someone else experiences sexual harassment or gender based violence?

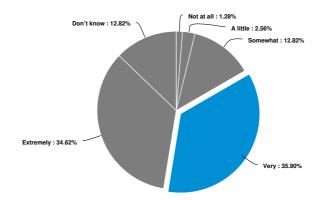


| Answer | Count | Percent | 20% | 40% | 60% | 80% | 100% |
|------------|-------|---------|-----|-----|-----|-----|------|
| Not at all | 6 | 8.45% | I | | | | |
| A little | 6 | 8.45% | I | | | | |
| Somewhat | 18 | 25.35% | | | | | |
| Very | 26 | 36.62% | | | | | |
| Extremely | 15 | 21.13% | | | | | |
| Total | 71 | 100% | | | | | |



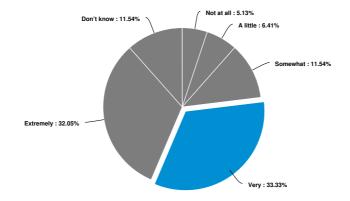
| Answer | Count | Percent | 20% | 40% | 60% | 80% | 100% |
|------------|-------|---------|-----|-----|-----|-----|------|
| Not at all | 0 | 0% | | | | | |
| A little | 4 | 5.13% | | | | | |
| Somewhat | 14 | 17.95% | | | | | |
| Very | 25 | 32.05% | | | | | |
| Extremely | 27 | 34.62% | | | | | |
| Don't know | 8 | 10.26% | | | | | |
| Total | 78 | 100% | | | | | |

If you were to report a sexual assault or sexual harassment to an official at UOG, how likely is it that campus officials would treat you sensitively and respectfully?



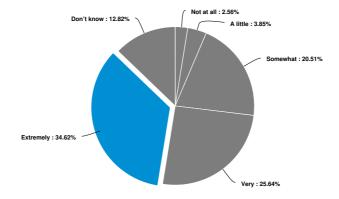
| Answer | Count | Percent | 20% | 40% | 60% | 80% | 100% |
|------------|-------|---------|-----|-----|-----|-----|------|
| Not at all | 1 | 1.28% | | | | | |
| A little | 2 | 2.56% | | | | | |
| Somewhat | 10 | 12.82% | | | | | |
| Very | 28 | 35.9% | | | | | |
| Extremely | 27 | 34.62% | | | | | |
| Don't know | 10 | 12.82% | | | | | |
| Total | 78 | 100% | | | | | |

If you were to report a sexual assault or sexual harassment to an official at UOG, how likely is it that campus officials would protect your privacy?



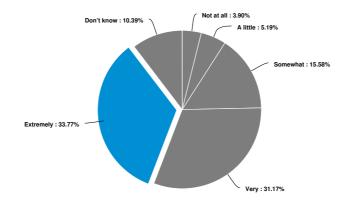
| Answer | Count | Percent | 20% | 40% | 60% | 80% | 100% |
|------------|-------|---------|-----|-----|-----|-----|------|
| Not at all | 4 | 5.13% | | | | | |
| A little | 5 | 6.41% | | | | | |
| Somewhat | 9 | 11.54% | | | | | |
| Very | 26 | 33.33% | | | | | |
| Extremely | 25 | 32.05% | | | | | |
| Don't know | 9 | 11.54% | | | | | |
| Total | 78 | 100% | | | | | |

If you were to report a sexual assault or sexual harassment to an official at UOG, how likely is it that campus officials would protect your safety?

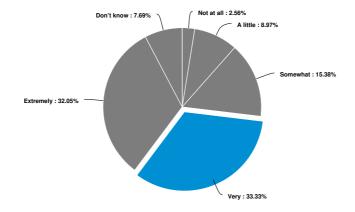


| Answer | Count | Percent | 20% | 40% | 60% | 80% | 100% |
|------------|-------|---------|-----|-----|-----|-----|------|
| Not at all | 2 | 2.56% | | | | | |
| A little | 3 | 3.85% | | | | | |
| Somewhat | 16 | 20.51% | | | | | |
| Very | 20 | 25.64% | | | | | |
| Extremely | 27 | 34.62% | | | | | |
| Don't know | 10 | 12.82% | | | | | |
| Total | 78 | 100% | | | | | |

If you were to report a sexual assault or sexual harassment to an official at UOG, how likely is it that campus officials would be competent to advise on a range of options that can be taken? Example of options include: Confidential resources Help Services University and adjudication procedures Disciplinary actions against offender(s) Legal services

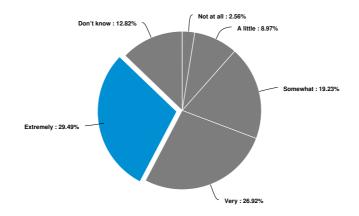


| Answer | Count | Percent | 20% | 40% | 60% | 80% | 100% |
|------------|-------|---------|-----|-----|-----|-----|------|
| Not at all | 3 | 3.9% | | | | | |
| A little | 4 | 5.19% | | | | | |
| Somewhat | 12 | 15.58% | | | | | |
| Very | 24 | 31.17% | | - | | | |
| Extremely | 26 | 33.77% | | | | | |
| Don't know | 8 | 10.39% | | | | | |
| Total | 77 | 100% | | | | | |



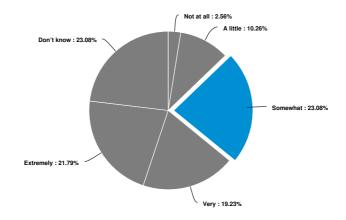
| Answer | Count | Percent | 20% | 40% | 60% | 80% | 100% |
|------------|-------|---------|-----|-----|-----|-----|------|
| Not at all | 2 | 2.56% | | | | | |
| A little | 7 | 8.97% | ı | | | | |
| Somewhat | 12 | 15.38% | | | | | |
| Very | 26 | 33.33% | | | | | |
| Extremely | 25 | 32.05% | | | | | |
| Don't know | 6 | 7.69% | | | | | |
| Total | 78 | 100% | | | | | |

If you were to report a sexual assault or sexual harassment to an official at UOG, how likely is it that campus officials would take action against the offender(s)?



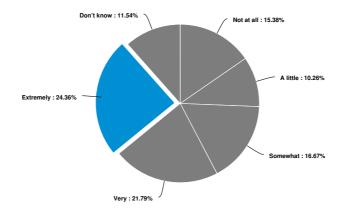
| Answer | Count | Percent | 20% | 40% | 60% | 80% | 100% |
|------------|-------|---------|-----|-----|-----|-----|------|
| Not at all | 2 | 2.56% | | | | | |
| A little | 7 | 8.97% | ı | | | | |
| Somewhat | 15 | 19.23% | | | | | |
| Very | 21 | 26.92% | | | | | |
| Extremely | 23 | 29.49% | | | | | |
| Don't know | 10 | 12.82% | | | | | |
| Total | 78 | 100% | | | | | |

If you were to report a sexual assault or sexual harassment to an official at UOG, how likely is it that the alleged offender(s) and/or their associates would retaliate against you? Retaliation includes but not limited to student against student or faculty/teaching assistant against student.

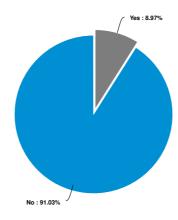


| Answer | Count | Percent | 20% | 40% | 60% | 80% | 100% |
|------------|-------|---------|-----|-----|-----|-----|------|
| Not at all | 2 | 2.56% | | | | | |
| A little | 8 | 10.26% | - | | | | |
| Somewhat | 18 | 23.08% | | | | | |
| Very | 15 | 19.23% | | | | | |
| Extremely | 17 | 21.79% | | | | | |
| Don't know | 18 | 23.08% | | | | | |
| Total | 78 | 100% | | | | | |

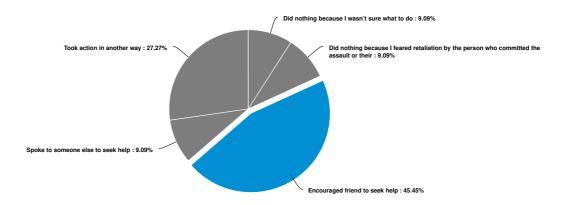
Recent state law requires that faculty members report sexual assault or sexual harassment allegations to a Title IX Coordinator. If you were to disclose sexual assault or sexual harassment to anyone, how likely is it that you will consider reporting to UOG faculty members?



| Answer | Count | Percent | 20% | 40% | 60% | 80% | 100% |
|------------|-------|---------|-----|-----|-----|-----|------|
| Not at all | 12 | 15.38% | | | | | |
| A little | 8 | 10.26% | | | | | |
| Somewhat | 13 | 16.67% | | | | | |
| Very | 17 | 21.79% | | | | | |
| Extremely | 19 | 24.36% | | | | | |
| Don't know | 9 | 11.54% | | | | | |
| Total | 78 | 100% | | | | | |

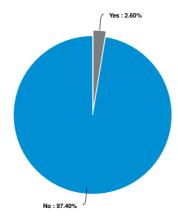


| Answer | Count | Percent | 20% | 40% | 60% | 80% | 100% |
|--------|-------|---------|-----|-----|-----|-----|------|
| Yes | 7 | 8.97% | | | | | |
| No | 71 | 91.03% | | | | | |
| Total | 78 | 100% | | | | | |

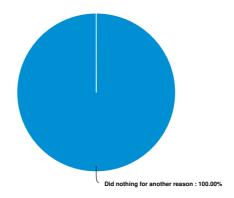


| Answer | Count | Percent | 20% | 40% | 60% | 80% | 100% |
|--|-------|---------|-----|-----|-----|-----|------|
| Did nothing because I wasn't sure what to do | 1 | 9.09% | | | | | |
| Did nothing because I feared retaliation by the person who committed the assault or their family, friends, or colleagues | 1 | 9.09% | | | | | |
| Did nothing for another reason | 0 | 0% | | | | | |
| Reported anonymously | 0 | 0% | | | | | |
| Encouraged friend to seek help | 5 | 45.45% | | | | | |
| Checked website of UOG and other resources | 0 | 0% | | | | | |
| Sought help for friend from confidential recourses on campus | 0 | 0% | | | | | |
| Sought help for friend from confidential recourses off- campus | 0 | 0% | | | | | |
| Spoke to someone else to seek help | 1 | 9.09% | | | | | |
| Took action in another way | 3 | 27.27% | | | | | |
| Total | 11 | 100% | | | | | |

At any time while enrolled/working at UOG, have you seen someone you thought had too much alcohol heading off for what looked like a sexual encounter?

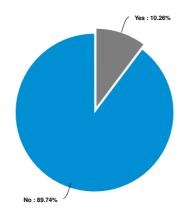


| Answer | Count | Percent | 20% | 40% | 60% | 80% | 100% |
|--------|-------|---------|-----|-----|-----|-----|------|
| Yes | 2 | 2.6% | | | | | |
| No | 75 | 97.4% | | | | | |
| Total | 77 | 100% | | | | | |

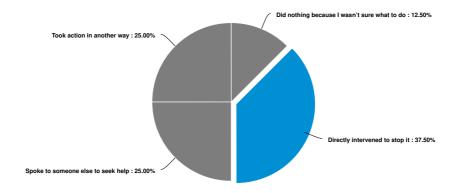


| Answer | Count | Percent | 20% | 40% | 60% | 80% | 100% |
|--|-------|---------|-----|-----|-----|-----|------|
| Did nothing because I wasn't sure what to do | 0 | 0% | | | | | |
| Did nothing because I feared retaliation by the person who committed the assault or their family, friends, or colleagues | 0 | 0% | | | | | |
| Did nothing for another reason | 2 | 100% | | | | | |
| Directly intervened to stop it | 0 | 0% | | | | | |
| Spoke to someone else to seek help | 0 | 0% | | | | | |
| Took action in another way | 0 | 0% | | | | | |
| Total | 2 | 100% | | | | | |

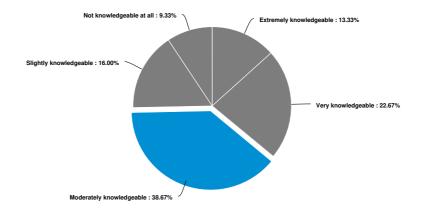
At any time while enrolled/working at UOG, have you seen or heard someone was acting in a sexually violent or harassing way towards someone else? Examples include Showing or displaying sexual images to someone or a group of people without their prior consentDiscussing sexual experiences or fantasies without regard for the comfort of others in earshotTouching someone's breast, chest, crotch, genitals, groin or buttocks without prior consentGrabbing, groping or rubbing someone in a sexual way, even if the touching is over their clothes



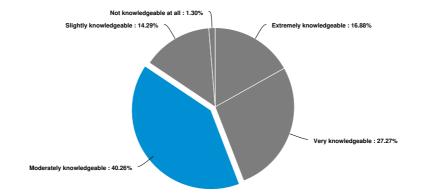
| Answer | Count | Percent | 20% | 40% | 60% | 80% | 100% |
|--------|-------|---------|-----|-----|-----|-----|------|
| Yes | 8 | 10.26% | | | | | |
| No | 70 | 89.74% | | | | | |
| Total | 78 | 100% | | | | | |



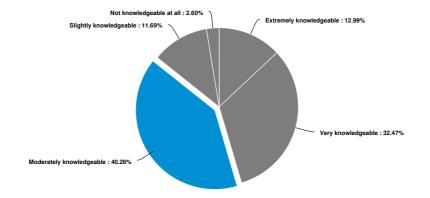
| Answer | Count | Percent | 20% | 40% | 60% | 80% | 100% |
|--|-------|---------|-----|-----|-----|-----|------|
| Did nothing because I wasn't sure what to do | 1 | 12.5% | | | | | |
| Did nothing because I feared retaliation by the person who committed the assault or their family, friends, or colleagues | 0 | 0% | | | | | |
| Did nothing for another reason | 0 | 0% | | | | | |
| Directly intervened to stop it | 3 | 37.5% | | | | | |
| Spoke to someone else to seek help | 2 | 25% | | | | | |
| Took action in another way | 2 | 25% | | | | | |
| Total | 8 | 100% | | | | | |



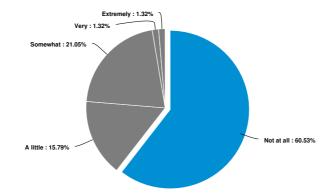
| Answer | Count | Percent | 20% | 40% | 60% | 80% | 100% |
|--------------------------|-------|---------|-----|-----|-----|-----|------|
| Extremely knowledgeable | 10 | 13.33% | | | | | |
| Very knowledgeable | 17 | 22.67% | | | | | |
| Moderately knowledgeable | 29 | 38.67% | | | | | |
| Slightly knowledgeable | 12 | 16% | | | | | |
| Not knowledgeable at all | 7 | 9.33% | | | | | |
| Total | 75 | 100% | | | | | |



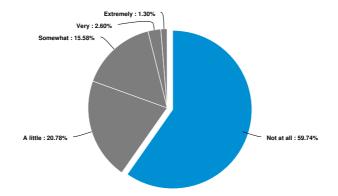
| Answer | Count | Percent | 20% | 40% | 60% | 80% | 100% |
|--------------------------|-------|---------|-----|-----|-----|-----|------|
| Extremely knowledgeable | 13 | 16.88% | | | | | |
| Very knowledgeable | 21 | 27.27% | | | | | |
| Moderately knowledgeable | 31 | 40.26% | | | | | |
| Slightly knowledgeable | 11 | 14.29% | | | | | |
| Not knowledgeable at all | 1 | 1.3% | | | | | |
| Total | 77 | 100% | | | | | |



| Answer | Count | Percent | 20% | 40% | 60% | 80% | 100% |
|--------------------------|-------|---------|-----|-----|-----|-----|------|
| Extremely knowledgeable | 10 | 12.99% | | | | | |
| Very knowledgeable | 25 | 32.47% | | | | | |
| Moderately knowledgeable | 31 | 40.26% | | | | | |
| Slightly knowledgeable | 9 | 11.69% | - | | | | |
| Not knowledgeable at all | 2 | 2.6% | | | | | |
| Total | 77 | 100% | | | | | |



| Answer | Count | Percent | 20% | 40% | 60% | 80% | 100% |
|------------|-------|---------|-----|-----|-----|-----|------|
| Not at all | 46 | 60.53% | | | | | |
| A little | 12 | 15.79% | | | | | |
| Somewhat | 16 | 21.05% | | | | | |
| Very | 1 | 1.32% | | | | | |
| Extremely | 1 | 1.32% | | | | | |
| Total | 76 | 100% | | | | | |



| Answer | Count | Percent | 20% | 40% | 60% | 80% | 100% |
|------------|-------|---------|-----|-----|-----|-----|------|
| Not at all | 46 | 59.74% | | | | | |
| A little | 16 | 20.78% | | | | | |
| Somewhat | 12 | 15.58% | | | | | |
| Very | 2 | 2.6% | | | | | |
| Extremely | 1 | 1.3% | | | | | |
| Total | 77 | 100% | | | | | |